Annual Report

Reliance Bank and Bankstown City Unity Bank are divisions of Unity Bank Limited. ABN 11 087 650 315 AFSL/Australian Credit Licence 240399.



you first always







Our Vision

The lifelong financial prosperity, security and dignity of our Members.

Our Mission

Unity Bank is Member Owned. We are committed to our Members . . . workers, their families and the communities we serve. Our values are built on the principles of cooperation, mutuality and unity of purpose, carrying forward the vision of our Founders. We always stand by our Members.





Contents

Chair's Report	2
Our Executive Management Team	5
Supporting Our Community	6
Snapshot - Financial Year	7
Directors' Report	8
Financial Performance Disclosures	12
Directors' Declaration	14
Independent Auditor's Report	15
Corporate Governance Statement	18
Financials	
Statement of Comprehensive Income	22
Statement of Financial Position	23
Statement of Changes in Member Equity	24
Statement of Cash Flows	25
Notes to the Financial Statements	26



Chair's Report

Last year I wrote to members about your Bank's ability, preparedness and willingness to do whatever we could to assist members through the pandemic disruption. When I wrote those words, the health situation was uncertain, there was no vaccine against Covid and the economy was predicted to deteriorate significantly. Some 12 months later, pleasingly the past year was not as difficult as we feared and overall our members have emerged in far better shape than could have been anticipated.

This is not to say that there have not been significant difficulties faced by members, either through local and state lockdowns, loss of income and unemployment, closure of businesses or physical and mental health effects. Throughout this period Unity continued to support our members with our Covid Relief program, which at its peak, provided close to 600 members with individualised and tailored repayment options across our entire range of loans. Just as we have over our 51 year history, we believe that our members deserve our support when they need us the most and I am pleased to say that every single member has emerged through the difficulties and is back on track with their financial wellbeing. Of course Covid has recently emerged in several States and we have yet again activated our relief program to ensure that members get through the present difficulties. We will continue to support these members as we did those from last year.

Just as we have over our 51 year history, we believe that our members deserve our support when they need us the most.

Unity Bank also participated in the Federal Government's Small and Medium Enterprise (SME) loans program to ensure that businesses were able to have the necessary financial support to get through the lockdowns and adverse economic impacts over the past 12 months. Unity was one of only 3 mutual banks selected to participate in the scheme and has provided credit support to small enterprises so they can maintain and grow their business and employ more of our fellow Australians.



Over the past few years, the way our members interact with us has changed dramatically. With members increasingly preferring to transact electronically with cards, on their mobiles, using internet banking and through our call centre, we reviewed how best to meet these changing preferences. This resulted in some of our branches closing, but with the addition of call centre locations in Lithgow, Mackay and Parramatta.

We also took the opportunity to significantly scale up our relationship manager mobile lenders with the addition of new staff in Qld, SA, WA and NSW. Our expanded mobile lending team is now able to reach segments of our membership quicker and easier than ever before and as a result I can report that our assets have exceeded \$1.5 billion for the first time in our history.

Our enhanced call centre operations are now serving record numbers of members each year and digital transactions continue to grow to record levels each month. To support this growth in transaction levels, we revamped our transaction fee program to remove the limited number of free transactions. We now have a program with an unlimited range of electronic transactions which are free for all members with \$5000 in business with us or qualify for one of the extensive range of exemptions we have introduced. This change was well received by members and if you have not brought your banking business to Unity, I encourage you to do so today and take advantage of this excellent program.

Key Partners

The support of our key partners is vital to our ongoing success. The close partnerships we have with like-minded organisations is at the core of our strategy. Thank you to the Maritime Union of Australia, the Mining and Energy division of the CFMMEU, the ETU in Victoria, AMIEU, CEPU, Maritime Super and Mine Super. In addition, the support and encouragement we receive from community groups, councils and small business associations continues to be a vital connection with our local communities. The Bank would not be what it is today without your support and it is a great demonstration of what co-operative endeavour can deliver to the Australian community in a fair and balanced manner to the benefit of all involved.

Our Staff

Once again, our staff have performed wonderfully in difficult circumstances. As an essential service, we have been able to maintain all of our branch and back-office services without any interruptions. There is no bank in Australia that has staff as dedicated and committed to serving members as Unity does. Of course, thank you to all those members who also followed health advice and social distancing requirements to ensure our staff have remained safe.

Board

The Board's primary role is to oversee the strategic direction and operational performance of the Bank to enhance and protect long-term member

value. In order to do this, it requires a mix of skills, experience and judgment combined with a commitment to ensuring members best interests are paramount to any decision. As we have for the past 51 years, my fellow directors and I are committed to ensuring you have a well-managed bank with the strength of character to stand by you in difficult times and the financial capability to support your goals and aspirations in good times.

Outlook

The coming year promises great hope for the Australian community. Economic and health prospects look bright, but regardless of how it eventuates, you can be sure of one thing -**Unity bank will be putting You First** *Always*.

Mick Doleman Chair



In honour of John Coombs

I'm saddened to let you know of the passing of former Chair of Unity Bank, John Coombs, following a long illness.

As Chair, John led the organisation from 1992 to 2010 and served a total of

27 years as a director. During his time, he oversaw our transformation from Waterside Workers of Australia Credit Union to Maritime Mining and Power Credit Union following our first ever merger in 2008. A man of foresight, the decision to broaden our membership (initially to the Mining division of the CFMEU and others later on) set us up on the path to the tremendous growth we experienced during his tenure and positioned us as one of the leaders in the mutual industry. His dedication to the wellbeing of members and staff was unwavering as was his energy in ensuring we continued to make the necessary changes to adapt to the emerging needs of our members.

A legend of the maritime industry and the broader union movement, he will be remembered for his courage, tenacity and leadership. We honour and remember him for the man he was. May he rest in peace.

Our Executive Management Team



Danny Pavisic Chief Executive Officer



Kellie Tait



John Levis General Manager, Strategy & Marketing



David Gilbert General Manager, Sales & Service



Steve Vassallo General Manager,

Business Banking



Felicity King General Manager, Products & Process Improvement



Kyri Karagiannis Chief Financial Officer



David Willcox

Chief Information Officer



Darren Hooper General Manager, Central Coast Unity Bank



Graham Burt Executive Manager, Operations



Faye Fleming
Head of People

& Culture

Supporting Our Community

We always look for ways we can help and support the communities we serve.



Having a strong sense of social responsibility is central to our business philosophy through providing meaningful and relevant contributions to our communities. We love doing what we can for a range of different events, charities, organisations and causes and look forward to continuing this work into the new year.









VIUA TOUCH FOOLDAII NEWCASLIE

Snapshot 2020/2021 Financial Year



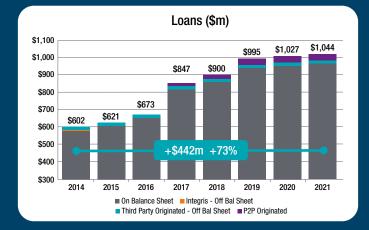
19.00%

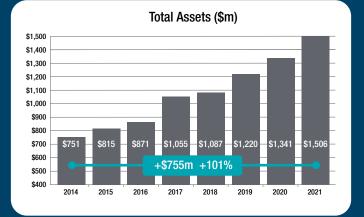
18.00%

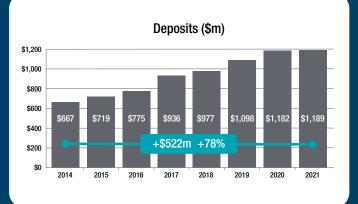
17.00%











Capital Core Ratio (Retained Earnings & Reserves)



Directors' Report

Your Directors present their report on Unity Bank Limited (the Company) and its controlled entities (the Group), together with the Financial Statements for the financial year ended 30 June 2021. The Bank is a company registered under the **Corporations Act 2001**.

Information on Directors

Chair

The names of the Directors in office at any time during or since the end of the year are:



MICHAEL DOLEMAN

Ghair						
Experience:	Chair, Unity Bank since 2010					
	Director of Unity Bank since September 1999					
	Former Director, Australian Diver Accreditation Scheme					
	Former Director, Maritime Super					
	SUA Official 1984 - 1993					
	Former Director, Seacare Authority					
	Former Director, Transport & Logistics Industry Council					
	Former Deputy National Secretary of MUA Chair, Melbourne Seafarers Centre					
Committees:	Member, Audit Committee					
Committees.						
Member, Risk Committee						
	Chair, Remuneration Committee					
	Chair, Director Nominations Committee					
	Chair, Corporate Governance Committee					



MARK WATSON

Director

Experience:	Director of Unity Bank since September 2012 Director of Auscoal Superannuation Pty Ltd, as trustee for the Mine Superannuation Fund since July 2013 Director of Mine Super Services Pty Ltd (formerly Auscoal Services Pty Ltd) since July 2013 CFO, CFMEU Mining & Energy National Office since March 2005
Qualifications:	Bachelor of Commerce Member, Institute of CAANZ Graduate, Australian Institute of Company Directors
Committees:	Chair, Audit Committee Member, Risk Committee Member, Remuneration Committee



DARREN GOSSLING

Director of Unity Bank since June 2017
Former Deputy Chair of Bankstown City Credit Union Ltd
2010 - 2017
Former Director of Bankstown City Credit Union Ltd 2001 - 2017
Former Chair, Risk Committee Bankstown City Credit Union
Managing Partner and Director Rohling International Pty Ltd.
MBA - Marketing & Global Strategy
Bachelor of Engineering - Computer Systems
and Telecommunications
Graduate, Australia Institute of Company Directors
Chair, Risk Committee
Member, Audit Committee
Member, Remuneration Committee



RAAD RICHARDS Director

Director	
Experience:	Director of Unity Bank since June 2017 Former Chair of Bankstown City Credit Union Ltd 2010 - 2017 Former Deputy Chair of Bankstown City Credit Union Ltd 2003 - 2010 Former Director of Bankstown City Credit Union Ltd 2000 - 2017
	Chairman, Creating Links Community Services Ltd. Chairman, Leigh Place Aged Care Ltd. Board Member, Meaningful Ageing Australia Chief Executive of Carrington (Aged Care) since 2004
Qualifications:	Graduate Diploma HR and IR Bachelor of Business MHP, AFCHSE, AAIM, MAICD Master of Health Planning (MHP)
Committees:	Member, Audit Committee Member, Remuneration Committee



MICH-ELLE MYERS

Director	
Experience:	Director of Unity Bank since November 2013 Vice President, Australian Labor Party Elected member of MUA National Council 2015 Rank and File Member of the MUA since 1999 National Officer of the MUA since 2009
Committees:	Member, Director Nominations Committee Member, Corporate Governance Committee

Directors' Report



GRAHAME KELLY

Director **Experience:** Director

Director of Unity Bank since January 2018 General Secretary with the Construction Forestry Mining and Energy Union (CFMEU), Mining and Energy Division since 2017 Chair of Auscoal Superannuation Pty Ltd, as trustee for the Mine Super Fund since January 2015 and Director since 2006 Director of Mine Super Services Pty Ltd (formerly AUSCOAL Services Pty Ltd) since October 2006 Director of the Coal Long Service Leave Funding Corporation since 2018

Committees: Member, Director Nominations Committee Member, Corporate Governance Committee



GARRY KEANE

Director

Experience:	Director of Unity Bank since July 2011				
	Alternate Director of Maritime Super since February 2021				
	Member of Maritime Union of Australia 1974 - 1993				
	Former Honorary Deputy Branch Secretary Southern NSW				
	Branch MUA 1998 - 2007				
	Former Branch Secretary SNSW MUA 2007 - 2020				
	Former MUA Deputy National Presiding Officer 2015 - 2019				
Committees:	Member, Risk Committee				
	Member, Corporate Governance Committee				
	Member, Director Nominations Committee				



SHARON SEWELL

Director	
Experience:	Director of Unity Bank since July 2020 Vice President of United Services Union since 2019 Regional Administrator – NSW Teachers Federation
Qualifications:	MBA Bachelor of Social Science
Committees:	Member, Corporate Governance Committee Member, Director Nominations Committee

Directors' Report

Company Secretary

The name of the Company Secretary in office at the end of the year is:

Name	Anita Schut, Head of Legal, Governance & Compliance			
Qualifications	Bachelor of Arts (Asian Studies), Graduate Diploma Personnel Management,			
	Certified Compliance Professional, Member AICD			
Experience	30 years management experience in the Financial Services Industry			

Directors' Meeting Attendances

Director	Во	Board Audit		Risk		Corporate Governance		
	Н	Α	н	Α	н	Α	Н	Α
Michael Doleman	10	10	6	6	6	6	2	2
Mark Watson	10	10	6	6	6	6		
Darren Gossling	10	10	6	6	6	6		
Raad Richards	10	9	6	6				
Mich-Elle Myers	10	8					2	2
Grahame Kelly	10	10					2	2
Garry Keane	10	10			6	6	2	2
Sharon Sewell ^{1,2}	9	9					1	1

H = Meeting held in the period of Appointment A = Attended

1 Sharon Sewell appointed to the Board 31 July 2020.

2 Sharon Sewell appointed to the Corporate Governance Committee 27 January 2021.

Directors' Benefits

No Director has received or become entitled to receive during, or since the end of the financial year, a benefit because of a contract made by the Bank, controlled Bank, or a related body corporate with a Director, a firm of which a Director is a member or a Bank in which a Director has a substantial financial interest, other than that disclosed in Note 38 of the financial report.

Indemnifying Officer or Auditor

Insurance premiums have been paid to insure each of the Directors and officers of the Bank against any costs and expenses incurred by them in defending any legal proceeding arising out of their conduct while acting in their capacity as an officer of the Bank. In accordance with normal commercial practice disclosure of the premium amount and the nature of the insured liabilities is prohibited by a confidentiality clause in the contract.

No insurance cover has been provided for the benefit of the auditors of Unity Bank Limited.

Financial Performance Disclosures

Principal Activities

The principal activities of the Bank during the year were the provision of retail financial services to members in the form of taking deposits and giving financial accommodation as prescribed by the Constitution.

No significant changes in the nature of these activities occurred during the year.

Operating Results

The net profit of Unity Bank Limited for the year after providing for income tax was \$5,366,356 [2020: \$2,223,407].

Dividends

No dividends have been paid or declared on member shares since the end of the financial year and no dividends have been recommended or provided for by the Directors of the Bank.

Review of operations

The results of the Bank's operations from its activities of providing financial services to its members did not change significantly from those of the previous year.

Significant changes in state of affairs

The Bank, in line with other institutions across the globe is continuing to manage its response to the Covid-19 Global Pandemic in a number of ways. The core focus of the Bank is to ensure Member assistance and staff safety.

The Bank completed a significant review of its distribution footprint during the year which resulted in the rationalisation of a number of distribution points and replacement with dedicated relationship managers across these regions.

There were no other significant changes in the state of the affairs of Unity Bank Limited during the year.

Events occurring after the end of the reporting date

There are no other matters or circumstances that have arisen since the end of the financial year which significantly affected or may significantly affect the operations, or state of affairs of Unity Bank Limited in subsequent financial years.

Likely developments, business strategies and prospects

No other matter, circumstance or likely development in the operations has arisen since the end of the financial year that has significantly affected or may significantly affect:

- (i) The operations of Unity Bank Limited;
- (ii) The results of those operations; or
- (iii) The state of affairs of Unity Bank Limited

In the financial years subsequent to this financial year.

Financial Performance Disclosures

Environmental legislation

The Bank is not subject to any particular or significant environmental regulations under a law of the Commonwealth or of a State or Territory in Australia.

Auditors' Independence

The auditors have provided the declaration of independence to the board as prescribed by the *Corporations Act 2001* as set out on page 15 and forms part of this report.

Proceedings on behalf of the Company

No person has applied to the Court under section 237 of the *Corporations Act 2001* for leave to bring proceedings on behalf of the Company, or to intervene in any proceedings to which the Company is a party, for the purpose of taking responsibility on behalf of the Company for all or part of those proceedings.

Regulatory Disclosures

The disclosures required by Prudential Standard APS 330 Public Disclosure (namely the Common disclosure in Attachment A and the Regulatory Capital reconciliation) may be seen on the website at www.unitybank.com.au.

Rounding

The Bank is a type of Company referred to in ASIC Corporations (Rounding in Financial/Directors' reports) Instrument 2016/191 and therefore the amounts contained in this report and in the financial report have been rounded to the nearest \$1,000, or in certain cases, to the nearest dollar.

This report is made in accordance with a resolution of the Board of Directors and is signed for and on behalf of the Directors by:

Mr M Doleman Chair

Avals

Mr M Watson Chair, Audit Committee

Signed and dated this 25th day of August 2021.

Directors' Declaration

In the opinion of the Directors of Unity Bank Limited:

- a. The financial statements and notes of Unity Bank Limited are in accordance with the *Corporations Act 2001*, including:
 - i. Giving a true and fair view of its financial position as at 30 June 2021 and of its performance for the financial year ended on that date; and
 - ii. Complying with Australian Accounting Standards (including the Australian Accounting Interpretations) and the *Corporations Regulations 2001*; and
- b. There are reasonable grounds to believe that Unity Bank Limited will be able to pay its debts as and when they become due and payable.
- c. The financial statements comply with International Financial Reporting Standards as stated in Note 5.

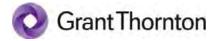
Signed in accordance with a resolution of the Directors.

Director

Mr M Doleman Chair

Dated this 25th day of August 2021.

Independent Auditor's Report



Level 17,383 Kent Street Sydney NSW 2000

Correspondence to: Locked Back Q800 QVB Post Office Sydney NSW 1230

T +61 2 8297 2400 F +61 2 9299 4445 Einfo.nsw@au.gt.com W www.grantthornton.com.au

Auditor's Independence Declaration

To the Directors of Unity Bank Limited

In accordance with the requirements of section 307C of the Corporations Act 2001, as lead auditor for the audit of Unity Bank Limited for the year ended 30 June 2021, I declare that, to the best of my knowledge and belief, there have been:

a no contraventions of the auditor independence requirements of the Corporations Act 2001 in relation to the audit; and

b no contraventions of any applicable code of professional conduct in relation to the audit

Grant Thornton

Grant Thornton Audit Pty Ltd Chartered Accountants

Claire Scott

Claire Scott Partner – Audit & Assurance

Sydney, 25 August 2021

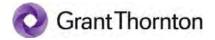
Grant Thornton Audit Pty Ltd ACN 130 913 594 a subsidiary or related entity of Grant Thornton Australia Ltd ABN 41 127 556 389

www.grantthornton.com.au

'Grant Thornton' refers to the brand under which the Grant Thornton member firms provide assurance, tax and advisory services to their clients and/or refers to one or more member firms, as the context requires. Grant Thornton Australia Ltd is a member firm of Grant Thornton International Ltd (GTIL). GTIL and the member firms are not a worldwide partnership. GTIL and each member firm is a separate legal entity. Services are delivered by the member firms. GTIL does not provide services to clients. GTIL and each member firms are not agents of, and do not obligate one another and are not liable for one another's acts or omissions. In the Australian context only, the use of the term 'Grant Thornton' may refer to Grant Thornton Australia Limited ABN 41 127 556 389 and its Australian subsidiaries and related entities. GTIL is not an Australian related entity to Grant Thornton Australia Limited.

Liability limited by a scheme approved under Professional Standards Legislation.

Independent Auditor's Report



Level 17,383 Kent Street Sydney NSW 2000

Correspondence to: Locked Back Q800 QVB Post Office Sydney NSW 1230

T +61 2 8297 2400 F +61 2 9299 4445 E<u>info.nsw@au.gt.com</u> W www.grantthornton.com.au

Independent Auditor's Report

To the Members of Unity Bank Limited

Report on the audit of the financial report

Opinion

We have audited the financial report of Unity Bank Limited (the Company), which comprises the statement of financial position as at 30 June 2021, the statement of profit or loss and other comprehensive income, statement of changes in member equity and statement of cash flows for the year then ended, and notes to the financial statements, including a summary of significant accounting policies, and the Directors' declaration.

In our opinion, the accompanying financial report of the Company is in accordance with the *Corporations Act 2001*, including:

- a giving a true and fair view of the Company's financial position as at 30 June 2021 and of its performance for the year ended on that date; and
- b complying with Australian Accounting Standards and the Corporations Regulations 2001.

Basis for opinion

We conducted our audit in accordance with Australian Auditing Standards. Our responsibilities under those standards are further described in the *Auditor's Responsibilities for the Audit of the Financial Report* section of our report. We are independent of the Company in accordance with the *Corporations Act 2001* and the ethical requirements of the Accounting Professional and Ethical Standards Board's APES 110 *Code of Ethics for Professional Accountants* (the Code) that are relevant to our audit of the financial report in Australia. We have also fulfilled our other ethical responsibilities in accordance with the Code.

We believe that the audit evidence we have obtained is sufficient and appropriate to provide a basis for our opinion.

Information other than the financial report and auditor's report thereon

The Directors are responsible for the other information. The other information comprises the information included in the Company's annual report for the year ended 30 June 2021, but does not include the financial report and our auditor's report thereon.

Our opinion on the financial report does not cover the other information and accordingly we do not express any form of assurance conclusion thereon.

Grant Thornton Audit Pty Ltd ACN 130 913 594 a subsidiary or related entity of Grant Thornton Australia Ltd ABN 41 127 556 389

www.grantthornton.com.au

'Grant Thornton' refers to the brand under which the Grant Thornton member firms provide assurance, tax and advisory services to their clients and/or refers to one or more member firms, as the context requires. Grant Thornton Australia Ltd is a member firm of Grant Thornton International Ltd (GTIL). GTIL and the member firms are not a worldwide partnership. GTIL and each member firm is a separate legal entity. Services are delivered by the member firms. GTIL does not provide services to clients. GTIL and its member firms are not agents of, and do not obligate one another and are not liable for one another's acts or omissions. In the Australian context only, the use of the term 'Grant Thornton' may refer to Grant Thornton Australia Limited ABN 41 127 556 389 and its Australian subsidiaries and related entities. GTIL is not an Australian related entity to Grant Thornton Australia Limited.

Liability limited by a scheme approved under Professional Standards Legislation.

Independent Auditor's Report



In connection with our audit of the financial report, our responsibility is to read the other information and, in doing so, consider whether the other information is materially inconsistent with the financial report or our knowledge obtained in the audit or otherwise appears to be materially misstated.

If, based on the work we have performed, we conclude that there is a material misstatement of this other information, we are required to report that fact. We have nothing to report in this regard.

Responsibilities of the Directors for the financial report

The Directors of the Company are responsible for the preparation of the financial report that gives a true and fair view in accordance with Australian Accounting Standards and the *Corporations Act 2001*. The Directors' responsibility also includes such internal control as the Directors determine is necessary to enable the preparation of the financial report that gives a true and fair view and is free from material misstatement, whether due to fraud or error.

In preparing the financial report, the Directors are responsible for assessing the Company's ability to continue as a going concern, disclosing, as applicable, matters related to going concern and using the going concern basis of accounting unless the Directors either intend to liquidate the Company or to cease operations, or have no realistic alternative but to do so.

Auditor's responsibilities for the audit of the financial report

Our objectives are to obtain reasonable assurance about whether the financial report as a whole is free from material misstatement, whether due to fraud or error, and to issue an auditor's report that includes our opinion. Reasonable assurance is a high level of assurance, but is not a guarantee that an audit conducted in accordance with the Australian Auditing Standards will always detect a material misstatement when it exists. Misstatements can arise from fraud or error and are considered material if, individually or in the aggregate, they could reasonably be expected to influence the economic decisions of users taken on the basis of this financial report.

A further description of our responsibilities for the audit of the financial report is located at the Auditing and Assurance Standards Board website at: <u>http://www.auasb.gov.au/auditors_responsibilities/ar4.pdf</u>. This description forms part of our auditor's report.

Grant Thornton

Grant Thornton Audit Pty Ltd Chartered Accountants

Claire Scott

Claire Scott Partner – Audit & Assurance Sydney, 25 August 2021

The Board of Unity Bank is responsible for the corporate governance of the Bank. This statement generally describes the practices and processes adopted by the Board to ensure sound management of the Bank within the legal framework under which we operate.

Composition of the Board

To enable the Board to undertake all of its functions, it is necessary to have a well structured Board. Unity Bank's Constitution permits the Bank to determine the number of elected and appointed Directors. Unity Bank currently has five (5) elected Directors and three (3) appointed Directors.

Role of the Board

The Board's primary role is to enhance and protect long-term member value. To fulfill this role, the Board has extensive business acumen and a close association and deep understanding of the unique characteristics of the industries and communities in which it operates. This allows the Board to bring accountability and judgment to its deliberations thus ensuring optimal benefits are passed on to its members and employees. In particular the Board:

- Provides strategic direction
- Provides leadership in terms of corporate governance
- · Reports to members and ensures all regulatory requirements are met
- Oversees the financial performance and monitors its business affairs on behalf of members
- Develops, reviews, monitors and ensures the effectiveness of the Risk Management Framework and Compliance systems in order to identify and manage significant business risk
- Appoints the Chief Executive Officer
- Monitors performance and approves the remuneration of the Chief Executive Officer
- Ensures that the Bank's business is conducted ethically and transparently.

Responsibility for the day to day activities of the Bank is delegated to the Chief Executive Officer.

Director Independence

As required by APRA's Governance Standard (CPS 510) and the Bank's own Governance Policy, the Board has conducted its annual review of the Board's composition and succession arrangements. As part of that review, the Board assessed each Director's independence by reference to the requirements and guidelines set out in CPS 510 and the 2019 Australian Stock Exchange (ASX) Corporate Governance Council's Corporate Governance Principles and Recommendations fourth edition.

Although the Board assessed Directors against each of the 6 ASX independence factors the Board paid particular regard to the threshold independence test set out in paragraph 23 in CPS 510. That is, the Board resolved that it would only determine Directors to be 'Independent' upon being absolutely satisfied that they were: "... free from any business or other association...that could materially interfere with the exercise of their independent judgment".

All the current Directors of the Bank have been assessed as independent Directors. In reaching that determination, the Board has taken into account (in addition to the matters set out below) the intent of each principle by reference to the broader context and arguments contained in the full ASX Council report.

The Board took into account whether each Director:

- is, or has been, employed in an executive capacity by the entity or any of its child entities and there has not been a period of at least three years between ceasing such employment and serving on the board;
- receives performance-based remuneration (including options or performance rights) from, or participates in an employee incentive scheme of, the entity;
- is, or has been within the last three years, in a material business relationship (e.g. as a supplier, professional adviser, consultant or customer) with the entity or any of its child entities, or is an officer of, or otherwise associated with, someone with such a relationship;
- is, represents, or is or has been within the last three years an officer or employee of, or professional adviser to, a substantial holder;
- has close personal ties with any person who falls within any of the categories described above; or
- has been a director of the entity for such a period that their independence from management and substantial holders may have been compromised.

The Bank does not consider that term of service on the Board is a factor affecting a Director's ability to act in the best interests of the Bank. Independence is judged against the ability, integrity and willingness of the Director to act.

A number of Directors are Officers, Directors or Alternate Directors of the superannuation funds Mine Super and Maritime Super and unions (MUA and CFMMEU) which serve the maritime and mining industries or Carrington Centennial Care. These associations are detailed under *Information on Directors*.

In assessing these relationships, the Board considered the nature of the customer relationships between the relevant organisations and the Bank, the 'materiality' of any relationship and the nature of each Director's personal role and position in those organisations, both generally and with specific regard to matters relating to the customer relationships between those organisations and the Bank.

By adopting this dual perspective, the Board's broad aim was to determine whether or not any current Directors have (or could reasonably be perceived to have) a conflict of interest due to their relationships with certain customers of the Bank. More specifically, the Board sought to determine whether the concurrent existence of the applicable 'customer' and personal relationships were of a kind that could materially interfere with the relevant Directors exercising their independent judgment when fulfilling their roles on the Board.

The Board determined that it does not consider it would be appropriate for it to conclude (as a necessary consequence of those customer relationships) that these Directors should be regarded as non-independent.

Conflicts of Interest

In accordance with the *Corporations Act 2001* and the Board Charter, Directors must keep the Board informed of any interests which potentially conflict with the interests of the Bank. The Board has developed guidelines to assist Directors in disclosing potential conflicts of interest. Directors' disclosures are formally updated monthly. Transactions between Directors and the Bank are subject to the same terms and conditions that apply to members.

Board Performance Assessment

The Board is committed to continual improvement and has established an evaluation process for each individual Director and the Board as a whole. The Board has assessed the skills of individual Directors against those it considers the Board as a whole should possess. It has identified a number of required and desired skill sets which it is addressing through a measured approach to Director renewal and the addition of Board Appointed Directors.

Risk Management

The recognition and management of financial and non-financial risk is a critical function within the Bank. During the course of the year, the Board has further developed and enhanced its comprehensive Risk Management Framework (RMF). The RMF consists of committee structures, policies, risk tolerances, processes, internal controls, external review and training to manage:

Capital & Liquidity Risks

- Strategic Risk
- Market Risk
- Regulatory Risk
- Operational Risk

Credit Risk

Reputational RiskEmerging Risks

The RMF will be further enhanced and maintained on an ongoing basis.

Internal Audit

Internal Audit provides independent and objective risk-based assurance to the Board and senior management on the compliance with and effectiveness of the Bank's financial, risk management and governance systems and structures, including its policies, processes and people. Internal Audit assesses whether material risks have been properly identified by management and that key internal controls have been adequately designed and are operating effectively to mitigate those material risks.

Board Committees

To assist in the execution of its responsibilities, the Board has established a number of committees each with their own Terms of Reference which are reviewed annually. Details of the Committees in place are contained below.

Audit Committee

Key responsibilities include:

- Overseeing and examining the internal and external audit process and reports
- Approval and monitoring of the internal audit program
- Reviewing the draft annual financial report and audit and making recommendations to the Board for approval of the annual report
- Making recommendations on the appointment and monitoring the effectiveness and independence of the external auditor
- Oversight of APRA statutory reporting requirements.

Risk Committee

Key responsibilities include:

- Approving principles, policies, strategies, processes and control frameworks for the management of risk including the Risk Management Framework;
- Advising the Board on current and emerging risks;
- Setting and monitoring risk culture;
- Determining policies that ensure the strategy is adhered to and monitoring adherence to those policies; and
- Assisting the Board in formulating its risk appetite and reviewing and monitoring it for consistency with the risk appetite.

Director Nominations Committee

The purpose of the Director Nominations Committee is to assess all Directors, including existing Directors, prior to their appointment or election. This is in accordance with the Board's Fit and Proper Policy and APRA's Fit and Proper Prudential Standard and APRA's Banking Executive Accountability Regime (BEAR).

The Committee also assesses all senior managers against the Fit and Proper Policy of the Bank except for the CEO who is assessed by the Board.

Remuneration Committee

The Remuneration Committee sets the parameters for the remuneration of directors and the Chief Executive Officer whilst recognising the Unity Bank Constitution and its Governance policy. It proposes to the Board remuneration for directors and the Chief Executive Officer in line with the Bank's strategic plan, budget and succession plans.

Corporate Governance Committee

The primary objective of the Corporate Governance Committee is to assist the Board in promoting and developing governance practices.

The Committee's key responsibilities are to:

- Monitor corporate governance developments and bring to the Board's attention matters of importance and recommendations for improvement;
- Review and recommend amendments to the guidelines for Directors and monitor compliance;
- Review and recommend to the Board this Corporate Governance Statement for inclusion in the Annual Report;
- Recommend policies and guidelines for matters of governance generally, including the process of disclosure of information from the Board to members;
- Review and recommend preferred attributes for the nomination of potential Board appointed directors; and
- Develop and oversee a director educational programme.

CONSOLIDATED STATEMENT OF PROFIT OR LOSS AND OTHER COMPREHENSIVE INCOME FOR THE YEAR ENDED 30 JUNE 2021

	Note	2021 \$'000	2020 \$'000
Interest income	6(a)	40,343	46,807
Interest expense	6(c)	6,523	14,272
Net interest income		33,820	32,535
Fees and commissions	6(b)	4,460	4,706
Other Income	6(b)	834	751
Total income		39,114	37,992
Non-interest expenses			
Fee and commission expenses		1,390	1,219
Impairment losses on loans receivable from members	6(d)	896	1,618
Impairment losses on loans to non members General administration	6(d)	(14)	972
- Employees compensation and benefits		15,746	17,497
- Depreciation and amortisation	6(e)	2,219	2,475
- Information technology	0(0)	3,793	3,163
- Office occupancy		1,060	950
- Other administration		2,179	2,498
Other operating expenses		4,247	4,565
Total non interest expenses		31,516	34,957
Profit before income tax		7,598	3,035
Income tax expense	7	2,232	812
Profit after income tax	_	5,366	2,223
Other comprehensive income, net of income tax			
Items that will not be reclassified subsequently to profit and loss Movement in reserve for equity instruments at FVOCI			
Net change in fair value		32	202
Income tax relating to other comprehensive income		10	61
Total FVOCI OCI, net of income tax		22	141
Movement in reserve for land and buildings			
Net change in fair value		(899)	4,044
Income tax relating to other comprehensive income		(269)	1,213
Total Revaluation OCI, net of income tax		(630)	2,831
Total other comprehensive income, net of income tax	_	(608)	2,972
Total comprehensive income for the period		4,758	5,195

CONSOLIDATED STATEMENT OF FINANCIAL POSITION FOR THE YEAR ENDED 30 JUNE 2021

	Note	2021 \$'000	2020 \$'000
ASSETS			
Cash	8	34,227	26,029
Liquid investments	9	416,063	274,451
Receivables	10	905	1,222
Prepayments		948	917
Loans	11 & 12	1,032,567	1,015,121
Equity investments	13	6,708	6,677
Property, plant and equipment	14	13,586	15,053
Taxation Assets	15	1,956	2,287
Intangible assets	16	797	639
Right-of-use assets	17	1,151	1,798
Total Assets	-	1,508,908	1,344,194
LIABILITIES			
Deposits from other financial institutions	19	1,500	20,000
Deposits from members	20	1,188,317	1,162,652
Creditor accruals and settlement accounts	21	6,160	8,102
Taxation liabilities	22	-	225
Provisions	23	3,377	4,127
Lease liability	18	1,165	1,783
Deferred tax liabilities	24	1,571	1,831
Long term borrowings	25	187,010	30,424
Total Liabilities	-	1,389,100	1,229,144
NET ASSETS	=	119,808	115,050
MEMBERS' EQUITY			
Capital reserve account	26	712	692
Asset revaluation reserve	27	6,254	6,884
General reserve for credit losses	28	2,779	2,779
FVOCI reserve	29	1,431	1,409
General reserve		2,779	2,779
Retained earnings		105,853	100,507
Total Members' Equity	-	119,808	115,050

CONSOLIDATED STATEMENT OF CHANGES IN MEMBER EQUITY FOR THE YEAR ENDED 30 JUNE 2021

		Capital Reserve \$'000	Asset Revaluation Reserve \$'000	Reserve for Credit Losses \$'000	General Reserve \$'000	Retained Earnings \$'000	FVOCI Reserve \$'000	Total Members' Equity \$'000
	Note	(26)	(27)	(28)			(29)	
Balance at 1 July 2019		669	4,053	2,779	2,779	98,307	1,268	109,855
Profit for the year		-	-	-	-	2,223	-	2,223
Other Comprehensive Income		-	2,831	-	-	-	141	2,972
Transfer to capital account on redemption of shares		23	-	-	-	(23)	-	-
Total at 30 June 2020		692	6,884	2,779	2,779	100,507	1,409	115,050
Balance as at 1 July 2020		692	6,884	2,779	2,779	100,507	1,409	115,050
Profit for the year		-	-	-	-	5,366	-	5,366
Other Comprehensive Income		-	(630)	-	-	-	22	(608)
Transfer to capital account on redemption of shares		20	-	-	-	(20)	-	-
Total at 30 June 2021		712	6,254	2,779	2,779	105,853	1,431	119,808

CONSOLIDATED STATEMENT OF CASH FLOWS FOR THE YEAR ENDED 30 JUNE 2021

OPERATING ACTIVITIES	Note	2021 \$'000	2020 \$'000
Cash Inflows Interest received Fees and commissions Dividends Other income		40,560 4,502 202 588	46,926 4,590 234 512
Cash Outflows			012
Interest paid Suppliers and employees Income taxes paid Net cash from revenue activities	42(b)	(9,096) (29,542) (1,901) 5,313	(15,612) (29,440) (1,699) 5,511
Inflows/(outflows) from other operating activities			
Member loans (net movement) Member deposits and shares (net movement) Receivables from other financial institutions (net movement)		(21,597) 7,948 (141,612)	(33,058) 84,677 (79,404)
Net cash from operating activities	-	(149,948)	(22,274)
INVESTING ACTIVITIES			
Inflows Proceeds on sale of property, plant and equipment		3,356	144
Less: Outflows Loan Funding to SocietyOne & Plenti Purchase of property, plant and equipment Purchase of intangible assets Net cash from investing activities	-	- (491) (550) 2,315	(608) (571) (497) (1,532)
FINANCING ACTIVITIES			
Inflows/(Outflows) Repayment of lease liabilities Increase in borrowings (net movement) Net cash from financing activities	-	(755) 156,586 155,831	(816) 30,420 29,604
Total net cash increase		8,198	5,798
Cash at beginning of year		26,029	20,231
Cash at end of year	8 & 42(a)	34,227	26,029

NOTES TO THE FINANCIAL STATEMENTS

1. General information and statement of compliance

This financial report is prepared for Unity Bank Limited and controlled entities ('the Group'), for the year ended the 30th June 2021. The consolidated general purpose financial statements of the Group have been prepared in accordance with the requirements of the *Corporations Act 2001*, Australian Accounting Standards and other authoritative pronouncements of the Australian Accounting Standards Board (AASB). Compliance with Australian Accounting Standards ensures compliance with the *International Financial Reporting Standards* (IFRSs) as issued by the International Accounting Standards Board (IASB). Unity Bank Limited is a for-profit entity for the purpose of preparing the financial statements.

Unity Bank Limited is a Public Company incorporated and domiciled in Australia. The address of its registered office and its principal place of business is:

L7, 215 - 217 Clarence Street Sydney NSW 2000

The financial report is presented in Australian dollars.

2. Basis of Measurement

The financial statements have been prepared on an accruals basis, and are based on historical costs, modified by the revaluation of selected non-current assets and financial instruments for which the fair value basis of accounting has been applied. The accounting policies are consistent with the prior year unless otherwise stated.

3. REPO Securitisation Trust consolidation

The Bank has initiated the creation of a trust which holds rights to a portfolio of mortgage secured loans to enable the Bank to secure funds from the Reserve Bank of Australia if required to meet emergency liquidity requirements.

The Bank continues to manage these loans and receives all residual benefits from the trust and bears all the losses should they arise. Accordingly:

- a. The trust meets the definition of a controlled entity; and
- b. As prescribed under the accounting standards, since the Bank has not transferred all risks and rewards to the trust, the assigned loans are retained on the books of the Bank and are not de-recognised.

The Bank has elected to present one set of financial statements to represent both the Bank as an individual entity and consolidated entity on the basis that the impact of consolidation is not material to the entity.

4. Changes in significant accounting policies

New standards applicable for the current year

The Bank has applied the following standards and amendments for the first time for their annual reporting period commencing 1 July 2021:

Software-as-a-Service (SaaS) arrangements

During the year ended 30 June 2021, the Bank revised its accounting policy in relation to configuration and customisation costs incurred in implementing software-as-a-service (SaaS) arrangements with cloud

providers. The change in accounting policy resulted from the implementation of agenda decisions issued by the IFRS Interpretations Committee (IFRIC) clarifying its interpretation of how current accounting standards apply to these types of arrangements.

SaaS arrangements are service contracts providing the Bank with the right to access the cloud provider's application software over the contract period. Costs incurred to configure or customise, and the ongoing fees to obtain access to the cloud provider's application software, are recognised as operating expenses when the services are rendered.

The change has not had a material impact on the financial statements. The new accounting policy is presented in Note 5g.

5. Significant accounting policies

a. Financial Assets and Financial Liabilities

Financial assets and financial liabilities are recognised when the Bank becomes a party to the contractual provisions of the financial instrument and are measured initially at cost adjusted by transaction costs, except for those carried at fair value through profit or loss, which are measured initially at fair value. Subsequent measurement of financial assets and financial liabilities are described below.

Financial assets are derecognised when the contractual rights to the cash flows from the financial asset expire, or when the financial asset and all substantial risks and rewards are transferred. A financial liability is derecognised when it is extinguished, discharged, cancelled or expires.

Classification of financial assets

Except for those trade receivables that do not contain a significant financing component and are measured at the transaction price, all financial assets are initially measured at fair value adjusted for transaction costs (where applicable).

For the purpose of subsequent measurement, financial assets other than those designated and effective as hedging instruments are classified into the following categories upon initial recognition:

- amortised cost
- fair value through profit or loss (FVPL)
- fair value through other comprehensive income (FVOCI)

All income and expenses relating to financial assets that are recognised in profit or loss are presented within finance costs, finance income or other financial items, except for impairment of loans and receivables, which is presented within other expenses.

Classifications are determined by both:

- the Bank's business model for managing the financial asset and
- the contractual cash flow characteristics of the financial assets.

Subsequent measurement of financial assets

Financial assets at amortised cost

A financial asset is measured at amortised cost if it meets both of the following conditions and is not designated as at FVPL:

• the asset is held within a business model whose objective is to hold assets to collect contractual cash flows; and

• the contractual terms of the financial asset give rise to cash flows that are solely payments of principal and interest on the principal amount outstanding.

After initial recognition, these are measured at amortised cost using the effective interest method.

Discounting is omitted where the effect of discounting is immaterial. The Group's cash and cash equivalents, trade receivables, NCD's, Term Deposits and Bonds fall into this category of financial instruments.

Financial assets at Fair Value through Profit or Loss (FVPL)

Financial assets that are within a different business model other than 'hold to collect' or 'hold to collect and sell' are categorised as fair value through profit or loss. Further, irrespective of business model financial assets whose contractual cash flows are not solely payments of principal and interest are accounted for at FVPL. All derivative financial instruments fall into this category, except for those designated and effective as hedging instruments, for which the hedge accounting requirements apply.

Fair Value through Other Comprehensive Income (FVOCI)

Investments in equity instruments that are not held for trading are eligible for an irrevocable election at inception to be measured at FVOCI. Subsequent movements in fair value are recognised in other comprehensive income and are never reclassified to profit or loss. Dividends from these investments continue to be recorded as other income within the profit or loss unless the dividend clearly represents return of capital. This category includes unlisted equity securities – Cuscal Limited, TransAction Solutions Ltd, SocietyOne Holdings Ltd and Shared Service Partners Pty Ltd.

Loans to Members

Loans and advances' captions in the statement of financial position include:

loans and advances measured at amortised cost; which are initially measured at fair value plus
incremental direct transaction costs, and subsequently at their amortised cost using the effective
interest method;

When the Bank purchases a financial asset and simultaneously enters into an agreement to resell the asset (or a substantially similar asset) at a fixed price on a future date (reverse repo or stock borrowing), the arrangement is accounted for as a loan or advance, and the underlying asset is not recognised in the Bank's financial statements.

'Loans and advances' are non-derivative financial assets with fixed or determinable payments that are not quoted in an active market and that the Bank does not intend to sell immediately or in the near term.

Loans and advances also include finance lease receivables in which the Bank is the lessor.

Interest earned

Term loans - interest is calculated on the basis of the daily balance outstanding and is charged in arrears to a members account on the last day of each month.

Overdraft – interest is calculated initially on the basis of the daily balance outstanding and is charged in arrears to a members account on the last day of each month.

Credit cards – the interest is calculated initially on the basis of the daily balance outstanding and is charged in arrears to a members account on the 10th day of each month, on cash advances and purchases in excess of the payment due date. Purchases are granted up to 55 days interest free until the due date for payment.

Nonaccrual loan interest – while still legally recoverable, interest is not brought to account as income where the Bank is informed that the member has deceased, or a loan is impaired.

Loan origination fees and discounts

Loan establishment fees and discounts are initially deferred as part of the loan balance and are brought to account as income over the expected life of the loan as interest revenue.

Transaction costs

Transaction costs are expenses which are direct and incremental to the establishment of the loan. These costs are initially deferred as part of the loan balance and are brought to account as a reduction to income over the expected life of the loan and included as part of interest revenue.

Fees on loans

The fees charged on loans after origination of the loan are recognised as income when the service is provided, or costs are incurred.

Net gains and losses

Net gains and losses on loans to members to the extent that they arise from the partial transfer of business or on securitisation, do not include impairment write downs or reversals of impairment write downs.

Reclassifications

Financial assets are not reclassified subsequent to their initial recognition, except in the period after the Bank changes its business model for managing financial assets. There were no changes to any of the Bank's business models during the current year (prior year: Nil).

b. Loan Impairment

AASB 9's impairment requirements uses more forward looking information to recognise expected credit losses - the 'expected credit loss model' (ECL). Instruments within the scope of these requirements include loans and advances and other debt-type financial assets measured at amortised cost and FVOCI, trade receivables and loan commitments and some financial guarantee contracts (for the issuer) that are not measured at fair value through profit or loss.

The Bank considers a broad range of information when assessing credit risk and measuring expected credit losses, including past events, current conditions, reasonable and supportable forecasts that affect the expected collectability of the future cash flows of the instrument.

In applying this forward-looking approach, a distinction is made between:

- financial instruments that have not deteriorated significantly in credit quality since initial recognition or that have low credit risk (performing loans), ('Stage 1'); and
- financial instruments that have deteriorated significantly in credit quality since initial recognition and whose credit risk is not low ('Stage 2').

'Stage 3' covers financial assets that have objective evidence of impairment (loans in default) at the reporting date.

Loss allowances for lease receivables are always measured at an amount equal to lifetime ECL.

Measurement of ECL

'12-month expected credit losses' are recognised for the first category while 'lifetime expected credit losses' are recognised for the second and third category. Measurement of the expected credit losses is determined by a probability weighted estimate of credit losses over the expected life of the financial instrument. They are measured as follows:

- *financial assets that are not credit-impaired at the reporting date:* as the present value of all cash shortfalls (i.e. the difference between the cash flows due to the Bank in accordance with the contract and the cash flows that the Bank expects to receive);
- *financial assets that are credit-impaired at the reporting date:* as the difference between the gross carrying amount and the present value of estimated future cash flows;
- *undrawn loan commitments:* as the present value of the difference between the contractual cash flows that are due to the Bank if the commitment is drawn down and the cash flows that the Bank expects to receive; and
- *financial guarantee contracts:* the expected payments to reimburse the holder less any amounts that the Bank expects to recover.

The critical assumptions used in the calculation are as set out in Note 12. Note 30 details the credit risk management approach for loans.

Restructured financial assets

Financial assets which are renegotiated or modified, or an existing financial asset is replaced with a new one due to financial difficulties of the borrower, then an assessment is made of whether the financial asset should be derecognized and ECL are measured as follows.

- If the expected restructuring will not result in derecognition of the existing asset, then the expected cash flows arising from the modified financial asset are included in calculating the cash shortfalls from the existing asset.
- If the expected restructuring will result in derecognition of the existing asset, then the expected fair value of the new asset is treated as the final cash flow from the existing financial asset at the time of its derecognition. This amount is included in calculating the cash shortfalls from the existing financial asset that are discounted from the expected date of derecognition to the reporting date using the original effective interest rate of the existing financial asset.

Credit-impaired financial assets

At each reporting date, the Bank assesses whether financial assets carried at amortised cost are credit impaired. A financial asset is 'credit-impaired' when one or more events that have a detrimental impact on the estimated future cash flows of the financial asset have occurred.

Evidence that a financial asset is credit-impaired includes the following observable data:

- significant financial difficulty of the borrower or issuer;
- a breach of contract such as a default or past due event;
- the restructuring of a loan or advance by the Bank on terms that the Bank would not consider otherwise;
- it is becoming probable that the borrower will enter bankruptcy or other financial reorganization; or
- the disappearance of an active market for a security because of financial difficulties.

A loan that has been renegotiated due to a deterioration in the borrower's condition is usually considered to be credit-impaired unless there is evidence that the risk of not receiving contractual cash flows has reduced significantly and there are no other indicators of impairment. In addition, a retail loan that is overdue for 90 days or more is considered impaired.

Presentation of allowance for ECL in the statement of financial position

Loss allowances for ECL are presented in the statement of financial position as follows:

- financial assets measured at amortised cost: as a deduction from the gross carrying amount of the assets;
- loan commitments and financial guarantee contracts: generally, as a provision; and
- where a financial instrument includes both a drawn and an undrawn component, and the Bank cannot identify the ECL on the loan commitment component separately from those on the drawn component:

The Bank presents a combined loss allowance for both components. The combined amount is presented as a deduction from the gross carrying amount of the drawn component. Any excess of the loss allowance over the gross amount of the drawn component is presented as a provision.

Write-off

Loans and debt securities are written off (either partially or in full) when there is no realistic prospect of recovery. This is generally the case when the Bank determines that the borrower does not have assets or sources of income that could generate sufficient cash flows to repay the amounts subject to the write-off. However, financial assets that are written off could still be subject to enforcement activities in order to comply with the Bank's procedures for recovery of amounts due.

c. Property, plant and equipment

Land and buildings are initially measured at cost less accumulated depreciation. Any revaluation increments are credited to the asset revaluation reserve, unless it reverses a previous decrease in value in the same asset previously debited to the income statement. Revaluation decreases are debited to the income statement unless it directly offsets a previous revaluation increase in the same asset in the asset revaluation reserve.

Property, plant and equipment, with the exception of freehold land, are depreciated on a straight-line basis so as to write off the net cost of each asset over its expected useful life to the Bank. The useful lives are adjusted if appropriate at each reporting date. Estimated useful lives as at the balance date are as follows:

- Buildings 40 years.
- Leasehold improvements 5 to 10 years.
- Plant and equipment 3 to 7 years.
- Assets less than \$1,000 are not capitalised.

d. Leases

The Bank has leases for office, retail premises and IT equipment. With the exception of short-term leases and leases of low-value underlying assets, each lease is reflected on the balance sheet as a right-of-use asset and a lease liability. Variable lease payments which do not depend on an index are excluded from the initial measurement of the lease liability and asset. The Bank classifies its right-of-use assets in a consistent manner to its property, plant and equipment.

The lease agreements do not impose any covenants other than the security interests in the leased assets that are held by the lessor. Leased assets may not be used as security for borrowing purposes. Certain leases are subject to extension options and termination options which are exercisable by the Bank.

At inception of a contract, the Bank assesses whether the contract is, or contains, a lease. A contract is, or contains a lease if the contract conveys the right to control the use of an identified asset for a period of time in exchange for consideration. To apply this definition the Bank assesses whether the contract meets three

key evaluations which are whether:

- the contract contains an identified asset, which is either explicitly identified in the contract or implicitly specified by being identified at the time the asset is made available to the Bank;
- the Bank has the right to obtain substantially all of the economic benefits from use of the identified asset throughout the period of use, considering its rights within the defined scope of the contract
- the Bank has the right to direct the use of the identified asset throughout the period of use. The Bank
 assesses whether it has the right to direct 'how and for what purpose' the asset is used throughout the
 period of use.

Bank as lessee

Contracts may contain both lease and non-lease components. At the commencement or modification of a contract that contains a lease component, the company allocates the consideration in the contract to each lease component on the basis of its relative stand-alone prices. However, for leases of property, the Bank has elected not to separate lease and non-lease components and instead accounts for these as a single lease component.

The Bank recognises a right-of-use asset and a lease liability at the lease commencement date. The rightof-use asset is initially measured at cost comprising, the amount of the initial measurement of lease liability; adjusted for any lease payments made at or before the commencement date less any lease incentives received; plus any initial direct costs; and an estimate of the costs to dismantle and remove the underlying asset or to restore the underlying asset or the site on which it is located.

The right-of-use asset is subsequently depreciated over the shorter of the asset's useful life and the lease term on a straight-line basis, unless the lease transfers ownership of the underlying asset to the Bank at the end of the lease term or the company is reasonably certain to exercise a purchase option. In that case, the right-of-use asset is depreciated over the underlying asset's useful life, which is determined on the same basis as those of property, plant and equipment.

In addition, the right of-use asset is periodically reduced by impairment losses, if any, and adjusted for certain re-measurements of the lease liability.

The lease liability is initially measured at present value of the lease payments that are not paid at the commencement date, discounted using the interest rate implicit in the lease. If that rate cannot be readily determined the Bank's incremental borrowing rate is used, being the rate that the Bank would have to pay to borrow the funds necessary to obtain an asset of similar value to the right-of-use asset in a similar economic environment with similar terms, security and conditions.

Lease payments included in the measurement of the lease liability comprise:

- fixed payments (including in-substance fixed payments), less any lease incentives receivable
- variable lease payments that are based on an index or a rate, initially measured using the index or rate as at the commencement date
- amounts expected to be payable by the Bank under residual value guarantees
- the exercise price of a purchase option if the Bank is reasonably certain to exercise that option; and
- payments of penalties for terminating the lease unless the Bank is reasonably certain not to terminate the lease early.

Lease payments are allocated between principal and finance cost. The finance cost is charged to profit or loss over the lease period so as to produce a constant periodic rate of interest on the remaining balance of the liability for each period.

The lease liability is measured at amortised cost using the effective interest rate method. It is re-measured when:

- there is a change in future lease payments arising from a change in an index or rate
- if there is a change in the estimate of the amount expected to be payable under a residual value guarantee

- if there is a change in the Bank's assessment of whether it will exercise a purchase, extension or termination option: or
- if there is a revised in-substance fixed lease payment.

When the lease liability is re-measured in this way, a corresponding adjustment is made to the carrying value of the right-of-use asset, unless the right-of-use asset has been reduced to zero in which case the adjustment is recorded in profit or loss.

Short-term leases and leases of low-value assets

The Bank has elected to not recognise right-of-use assets and lease liabilities for leases of low-vale assets and short-term leases. Payments associated with short-term leases of equipment and all leases of low-value assets are recognised on a straight-line basis as an expense in profit or loss over the lease term. Short-term leases are leases with a lease term of 12 months or less. Low-value assets generally comprise IT equipment and small items of office furniture.

Bank as lessor

The Bank's accounting policy under AASB 16 has not changed from the comparative period. As a lessor the Bank classifies its leases as either operating or finance leases. A lease is classified as a finance lease if it transfers substantially all the risks and rewards incidental to ownership of the underlying asset, and classified as an operating lease if it does not.

Critical judgements in determining the lease term

In determining the lease term, management considers all facts and circumstances that create an economic incentive to exercise an extension option, or not exercise a termination option. Extension options (or periods after termination options) are only included in the lease term if the lease is reasonably certain to be extended (or not terminated).

For leases of property the following factors are normally the most relevant:

- If there are significant penalties to terminate (or not extend), the Bank is typically reasonably certain to extend (or not terminate).
- If any leasehold improvements are expected to have a significant remaining value, the Bank is typically reasonably certain to extend (or not terminate).
- Otherwise, the Bank considers other factors including historical lease durations and the costs and business disruption required to replace the leased asset.

The Bank assesses at lease commencement date whether it is reasonably certain to exercise the extension options or not exercise a termination option.

The lease term is reassessed if an option is actually exercised (or not exercised) or the Bank becomes obliged to exercise (or not exercise) it. The assessment of reasonable certainty is only revised if a significant event or a significant change in circumstances occurs, which affects this assessment, and it is within the control of the lessee.

e. Provision for employee benefits

Provision is made for the Bank's liability for employee benefits arising from services rendered by employees to balance date.

Short-term employee benefits are current liabilities included in employee benefits, measured at the undiscounted amount that the Group expects to pay as a result of the unused entitlement. Annual Leave is included in 'other long-term benefit' and discounted when calculating the leave liability as the Group does not expect all annual leave for all employees to be used wholly within 12 months of the end of the reporting period. Employee benefits expected to be settled within one year, have been measured at their nominal amount.

Annual leave liability is still presented as a current liability for presentation purposes under AASB 101 Presentation of Financial Statements.

Other employee benefits payable later than one year have been measured at the present value of the estimated future cash outflows to be made for those benefits discounted using national government bond rates.

Provision for long service leave is on a pro-rata basis from commencement of employment with the Bank based on the present value of its estimated future cash flows.

Annual leave is accrued in respect of all employees on pro-rata entitlement for part years of service and leave entitlement due but not taken at balance date. Annual leave is reflected as part of the sundry creditors and accruals.

Contributions are made by the Bank to an employee's superannuation fund and are charged to profit or loss as incurred.

f. Income tax

The income tax expense shown in profit or loss is based on the profit before income tax adjusted for any nontax deductible, or non-assessable items between accounting profit and taxable income. Deferred tax assets and liabilities are recognised using the statement of financial position liability method in respect of temporary differences arising between the tax bases of assets or liabilities and their carrying amounts in the financial statements. Current and deferred tax balances relating to amounts recognised directly in equity are also recognised directly in equity.

Deferred tax assets and liabilities are recognised for all temporary differences between carrying amounts of assets and liabilities for financial reporting purposes and their respective tax bases at the rate of income tax applicable to the period in which the benefit will be received or the liability will become payable. These differences are presently assessed at 30%.

Deferred tax assets are only brought to account if it is probable that future taxable amounts will be available to utilise those temporary differences. The recognition of these benefits is based on the assumption that no adverse change will occur in income tax legislation; and the anticipation that the Bank will derive sufficient future assessable income and comply with the conditions of deductibility imposed by the law to permit an income tax benefit to be obtained.

The Bank undertakes transactions in the ordinary course of business where the income tax treatment requires the exercise of judgement. The Bank estimates the amount expected to be paid to / (recovered from) taxation authorities based on the Bank's understanding and interpretation of law, including case law.

Where the Bank considers it probable that the tax treatment applied in the current or historic periods is not probable to be accepted by the taxation authority, it is included within current or deferred taxes, as appropriate.

Unity Bank and its wholly-owned Australian controlled entities has implemented a tax-consolidated group in accordance with the tax consolidation legislation. As a consequence, the Bank is taxed as a single entity and the deferred tax assets and liabilities of these entities are set off in the consolidated financial statements.

g. Intangible assets

Internally developed software

Expenditure on the research phase of projects to develop new customised software for IT and telecommunication systems is recognised as an expense as incurred.

Costs that are directly attributable to a project's development phase are recognised as intangible assets, provided they meet the following recognition requirements:

- the development costs can be measured reliably
- the project is technically and commercially feasible
- the Group intends to and has sufficient resources to complete the project
- the Group has the ability to use or sell the software; and
- the software will generate probable future economic benefits.

Development costs not meeting these criteria for capitalisation are expensed as incurred.

Employee (excluding Director) directly attributable costs include software incurred costs for development along with an appropriate portion of relevant overheads and borrowing costs.

Subsequent measurement

All intangible assets, including internally developed software, are accounted for using the cost model whereby capitalised costs are amortised on a straight-line basis over their estimated useful lives, as these assets are considered finite. Residual values and useful lives are reviewed at each reporting date. In addition, they are subject to impairment testing as described in Note 5 (h). The following useful lives are applied:

- software: 3-5 years
- customer lists: 4-6 years

Any capitalised internally developed software that is not yet complete is not amortised but is subject to impairment testing as described in Note 5 (h).

Amortisation has been included within depreciation, amortisation and impairment of non-financial assets. Subsequent expenditures on the maintenance of computer software and brand names are expensed as incurred. When an intangible asset is disposed of, the gain or loss on disposal is determined as the difference between the proceeds and the carrying amount of the asset and is recognised in profit or loss within other income or other expenses.

Software-as-a-Service (SaaS)

SaaS arrangements are service contracts providing the Bank with the right to access the cloud provider's application software over the contract period. Costs incurred to configure or customise, and the ongoing fees to obtain access to the cloud provider's application software are generally recognised as operating expenses when the services are received. Some of these costs incurred are for the development of software code that enhances or creates additional capability to existing on-premise systems and meets the recognition criteria for an intangible asset. These costs are recognised as intangible software assets and amortised over the useful life of the software on a straight-line basis.

h. Impairment of assets

At each reporting date the Bank assesses whether there is any indication that individual assets are impaired. Where impairment indicators exist, the recoverable amount is determined, and impairment losses are recognised in profit or loss where the asset's carrying value exceeds its recoverable amount. Recoverable amount is the higher of an asset's fair value less costs of disposal and value in use. For the purpose of assessing value in use, the estimated future cash flows are discounted to their present value

using a pre-tax discount rate that reflects current market assessments of the time value of money and the risks specific to the asset. Where it is not possible to estimate recoverable amount for an individual asset, recoverable amount is determined for the cash-generating unit to which the asset belongs.

i. Goods and services tax

As a financial institution the Bank is input taxed on all income except for income from commissions and some fees. An input taxed supply is not subject to GST collection, and similarly the GST paid on related or apportioned purchases cannot be recovered. As some income is charged GST, the GST on purchases are generally recovered on a proportionate basis. In addition, certain prescribed purchases are subject to reduced input tax credits (RITC), of which 75% of the GST paid is recoverable.

Revenue, expenses and assets are recognised net of the amount of goods and services tax (GST). To the extent that the full amount of the GST incurred is not recoverable from the Australian Tax Office (ATO), the GST is recognised as part of the cost of acquisition of the asset or as part of an item of the expense.

Receivables and payables are stated with the amount of GST included. The net amount of GST recoverable from, or payable to, the ATO is included as a current asset or current liability in the statement of financial position. Cash flows are included in the cash flow statement on a gross basis. The GST components of cash flows arising from investing and financing activities which are recoverable from, or payable to, the Australian Taxation Office are classified as operating cash flows.

j. Cash and cash equivalents

Cash comprises cash on hand and demand deposits. Cash equivalents are short-term, highly liquid investments that are readily convertible to known amounts of cash and which are subject to an insignificant risk of changes in value.

k. Business combinations

The Group applies the acquisition method in accounting for business combinations. Under the Financial Sector (Transfers of Business) Act 1999, all the assets and liabilities of the transferring body, wherever those assets and liabilities are located, become (respectively) assets and liabilities of the receiving body without any transfer, conveyance or assignment.

The Bank recognises identifiable assets acquired and liabilities assumed in a business combination regardless of whether they have been previously recognised in the acquiree's financial statements prior to the acquisition. Assets acquired and liabilities assumed are generally measured at their acquisition-date fair values.

Goodwill (if applicable) is stated after separate recognition of any identifiable intangible assets. It is calculated as the excess of the sum of (a) fair value of consideration transferred, (b) the recognised amount of any non-controlling interest in the acquiree and (c) acquisition-date fair value of any existing equity interest in the acquiree, over the acquisition-date fair values of identifiable net assets.

Where the fair values of identifiable net assets exceed the sum calculated above, the excess amount is recognised directly in equity for a mutual organisation [as prescribed by AASB 3 Guidance B47].

Acquisition costs are expensed as incurred.

I. Accounting estimates and judgements

Management have made judgements when applying the Bank's accounting policies with respect to:

i. De-recognition of loans assigned to a special purpose vehicle used for securitisation purposes – refer Note 11d and 41.

Management have made critical accounting estimates when applying the Bank's accounting policies with respect to the measurement of expected credit loss (ECL) allowance – refer Note 12. Key areas of judgement to be considered under the standard include:

- Recognition of credit losses based on "Stage 1" 12 month expected losses and "Stage 2" and "Stage 3" lifetime expected credit losses.
- Determining criteria for significant increase in credit risk: An asset moves to Stage 2 when its credit risk has increased significantly since initial recognition. In assessing whether the credit risk of an asset has significantly increased the Group takes into account qualitative and quantitative reasonable and supportable forward looking information.
- · Choosing appropriate models and assumptions tor the measurement of ECL;
- Establishing groups of similar financial assets for the purposes of measuring ECL: When ECLs are measured on a collective basis, the financial instruments are grouped on the basis of shared risk characteristics.

6. STATEMENT OF PROFIT OR LOSS AND OTHER COMPREHENSIVE INCOME

(a) Analysis of interest revenue

Interest revenue on assets carried at amortised cost

	Note	2021 \$'000	2020 \$'000
Cash - deposits at call	-	10	96
Receivables from financial institutions		1,951	3,545
Loans to members		37,042	41,157
Loans to non-members via SocietyOne		733	1,413
Loans to non-members via Plenti		607	596
Total income from receivables	-	40,333	46,711
Total interest income	-	40,343	46,807
(b) Fee, commission and other income			
Fee and commission revenue			
Fee income on loans - other than loan origination fees		1,621	1,426
Fee income from member deposits		925	1,063
Other fee income		1,133	1,186
Insurance commissions		440	468
Other commissions		341	563
Total Fee and Commission Revenue	_	4,460	4,706
Other income			
Dividend received		202	234
Bad debts recovered		226	159
Income from property (rental income)		247	216
Gain on disposal of assets			
 Property, plant and equipment 		44	5
Miscellaneous revenue		115	137
Total Other income	_	834	751
Total Fee Commission and Other Income		5,294	5,457

(c) Interest expense

Interest expense on liabilities carried at amortised cost

Deposits from financial institutions	3	4
Deposits from members	6,089	14,068
Other	431	200
Total Interest Expense	6,523	14,272

(d) Impairment losses

(d) impairment losses	Note	2021	2020
		\$'000	\$'000
Loans at amortised cost			
Increase in provision for impairment		625	1,192
Bad debts written off directly against profit		271	426
Total Impairment Losses		896	1,618
Loans to non-members via SocietyOne & Plenti			
(Decrease)/increase in provision for impairment		(322)	274
Bad debts written off directly against profit		308	698
Total Impairment Losses		(14)	972
(e) Other prescribed disclosures			
General administration - employees costs include:			
 net movement in provisions for employee annual 			
leave		(1)	52
 net movement in provisions for employee long 			
service leave		(151)	8
 net movement in provisions for employee sick leave 		(4)	(5)
		(156)	55
General administration - depreciation expense include:			
- buildings		366	321
 plant and equipment 		308	357
 leasehold improvements 		210	452
- computer hardware		189	161
- amortisation of software		392	348
- ROU Assets		754	836
		2,219	2,475
Other operating expenses include:			
Auditors remuneration (excluding GST)			
- Audit fees		148	135
- Other services - taxation		32	24
- Other services - compliance		5	9
- Other services - other	_	25	92
	_	210	260
Defined contribution superannuation expenses	_	1,593	1,674

7. INCOME TAX EXPENSE

INCOME TAX EXPENSE			
	Note	2021 \$'000	2020 \$'000
(a) The income tax expense comprises amounts set aside as:			
Current Income Tax Payable		1,853	1,260
Add / (less) current year movement in deferred tax asset	-	379	(448)
Current tax expense - current year profits	(7b)	2,232	812
Total current income tax expense (7b)		2,232	812
(b) The prima facie tax payable on profit is reconciled to the income tax expense in the accounts as follows Profit		7,599	3,035
	-		
Prima facie tax payable on profit before income tax at 30%		2,280	911
Add tax effect on expenses not deductible		27	48
Less		(75)	(4 47)
- Franking rebate	-	(75)	(147)
Income tax expense attributable to current year profit	-	2,232	812
CASH			
Cash on Hand		1,519	1,744
Deposits at Call		32,708	24,285
		34,227	26,029
LIQUID INVESTMENTS			
(a) Breakdown of liquid investments			
Amortised cost			
Negotiable certificates of deposit		57,929	79,704
Receivables		251,164	106,029
Term deposits		80,866	88,718
Bonds	-	26,104	274,451
	=	416,063	274,431
(b) Dissection of liquid investments			
Deposits with industry bodies		19,690	19,690
Deposits with other societies		30,500	2,000
Deposits with banks		339,769	252,761
Deposits with government bodies	-	26,104	-
	=	416,063	274,451

Amounts expected to be repaid within 12 months are described in Note 32.

8.

9.

2020

2021

10. RECEIVABLES

			2021	2020
			\$'000	\$'000
	Interest receivable on deposits with other financial			
	institutions		349	566
	Sundry debtors and settlement accounts		556	656
		-	905	1,222
11.	LOANS			
	(a) (i) Loans to Members			
	Amount due comprises:			
	Overdrafts and revolving credit		43,344	23,874
	Term loans		971,721	969,865
	Subtotal		1,015,065	993,739
	Provision for impaired loans	12	(2,343)	(1,848)
			1,012,722	991,891
	(a) (ii) Loans to Non-Members			
	Amount due comprises:			
	Personal Loans unsecured		11,882	10,556
	Personal Loans secured		8,678	13,580
	Subtotal		20,560	24,136
	Less:			
	Provision for impaired loans	12	(715)	(906)
			19,845	23,230
	Total Loans		1,032,567	1,015,121

Loans to Non-Members

The Bank has entered into agreements to commit funds supporting the online marketplace lending platforms of SocietyOne Australia Pty Ltd and Plenti RE Ltd. Loans are made via SocietyOne and Plenti to non-members.

The Bank has applied the same ECL methodology used for Loans to members for both SocietyOne and Plenti loans.

(b) Credit quality – Security held against loans:

	2021 \$'000	2020 \$'000
Secured by mortgage over business assets	1,244	1,332
Secured by mortgage over real estate	941,379	919,360
Partly secured by goods mortgage	21,323	26,496
Wholly unsecured	71,679	70,687
	1,035,625	1,017,875

It is not practicable to value all collateral as at the balance date due to the variety of assets and condition. A breakdown of the quality of the residential mortgage security on a portfolio basis is as follows:

Security held as mortgage against real estate is on the basis of:

- loan to valuation ratio of less than 80%	770,147	766,326
 loan to valuation ratio of more than 80% but mortgage insured 	106.318	93.815
- loan to valuation ratio of more than 80% and no	100,010	00,010
mortgage insurance	64,914	59,219
Total	941,379	919,360

The Board decided not to require disclosure of the fair value of collateral held, but to require disclosure of only a description of collateral held as security and other credit enhancements. The Board noted that such disclosure does not require an entity to establish fair value for all its collateral (in particular when the entity has determined that the fair value of some collateral exceeds the carrying amount of the loan) and, thus would be less onerous for entities to provide than fair values.

(c) Concentration of Loans

The values discussed below include on statement of financial position values and off balance sheet undrawn facilities as described in Note 35.

(i) Loans to individual or related groups of members which exceed 10% of reserves in aggregate	21,500	-
	21,500	-
 (ii) Loans to members are concentrated to individuals employed in the following industries Maritime industry Mining and energy industry Other 	240,791 130,223 <u>664,611</u> 1,035,625	246,127 137,551 <u>634,197</u> 1,017,875

The Bank holds one large exposure of \$21.5m for a Commercial Loan to Mountview Grange Pty Ltd (19.78% of tier 1 Capital).

The Bank also has a large exposure to a pool of personal loans funded through Plenti RE Ltd. The exposure totals \$16.0m (14.7% of tier 1 capital).

(iii) Geographical Concentrations

2021	Housing	Personal	Business	Total
NSW	604,031	30,363	72,481	706,875
Victoria	93,383	6,901	5,437	105,721
Queensland	98,535	10,528	3,558	112,621
South Australia	12,798	3,113	3,059	18,970
Western Australia	61,814	6,661	1,112	69,587
Tasmania	9,465	827	519	10,811
Northern Territory	4,983	362	-	5,345
ACT	2,863	388	1,094	4,345
Other	834	516	-	1,350
Total per statement of financial position	888,706	59,659	87,260	1,035,625
2020	Housing	Personal	Business	Total
NSW	622,658	35,413	44,312	702,383
Victoria	95,110	8,848	1,441	105,399
Queensland	89,966	11,272	911	102,149
South Australia	11,284	2,249	-	13,533
Western Australia	64,315	6,162	1,105	71,582
Tasmania	7,591	836	-	8,427
Northern Territory	5,227	355	-	5,582
ACT	1,120	543	-	1,663
Other	4,489	247	2,421	7,157
Total per statement of financial position	901,760	65,925	50,190	1,017,875

(iv) Concentration by Purpose

Loans to natural persons		
Residential loans and facilities	898,997	911,328
Personal loans and facilities	34,492	36,640
Business loans and facilities	46,130	27,941
	979,619	975,909
Loans to Corporations	35,446	17,830
Loans to Non-Members	20,560	24,136
Total	1,035,625	1,017,875

(d) Securitised loans

The Bank has assigned the rights and benefits of a parcel of mortgage secured loans to a securitisation entity. The purpose of the transfer was to secure, if required, additional liquid funds from the Reserve Bank (REPO) program.

The value of the securitised loans under management comprising both those assigned and those funded as agents is set out in Note 41.

12. PROVISION ON IMPAIRED LOANS

(a) Amounts arising from ECL (Expected Credit Losses)

The ECL loss allowance as of the year end by class of exposure/asset is summarised in the table below.

		2021		2020 \$'000		
		\$'000				
	Gross	ECL	Carrying	Gross	ECL	Carrying
	Carrying	Allowance	Value	Carrying	Allowance	Value
	Value			Value		
Loans to Members						
Mortgages	898,997	1,419	897,578	911,328	1,320	910,008
Personal	71,731	285	71,446	54,632	491	54,141
Credit Cards	5,655	127	5,528	5,808	5	5,803
Overdrafts	3,236	30	3,206	4,141	32	4,109
Total to natural persons	979,619	1,861	977,758	975,909	1,848	974,061
Corporate Borrowers	35,446	612	34,834	17,830	_	17,830
Sub Total	1,015,065	2,473	1,012,592	993,739	1,848	991,891
Loans to Non-Members						
Personal	20,560	585	19,975	24,136	906	23,230
Sub Total	20,560	585	19,975	24,136	906	23,230
Total	1,035,625	3,058	1,032,567	1,017,875	2,754	1,015,121

An analysis of the Banks' credit risk exposure by class of financial asset and "stage" without reflecting the effects of any collateral or other credit enhancements is demonstrated in the following tables. Unless specifically indicated, for financial assets, the amounts in the table represent gross carrying amounts.

		20)21		2020 \$'000			
		\$'(000					
	Stage 1	Stage 2	Stage 3	Total	Stage 1	Stage 2	Stage 3	Total
	12 month	Lifetime	Lifetime		12 month	Lifetime	Lifetime	
	ECL	ECL	ECL		ECL	ECL	ECL	
Loans to Members								
Mortgages	304	677	438	1,419	522	784	14	1,320
Personal	125	160	-	285	399	91	1	491
Credit Cards	127	-	-	127	5	-	-	5
Overdrafts	30	-	-	30	32	-	-	32
Total to natural persons	586	837	438	1,861	958	875	15	1,848
Corporate Borrowers	612	_	-	612	-	-	-	-
Loss allowance	-	-	-	-	-	-	-	-
Sub Total	1,198	837	438	2,473	958	875	15	1,848
Loans to Non-Members								
Personal	158	311	116	585	246	540	120	906
Sub Total	158	311	116	585	246	540	120	906
Total Carrying amount	1,356	1,148	554	3,058	1,204	1,415	135	2,754

Key assumptions in determining the ECL (Expected Credit Loss)

Covid-19 Pandemic

Included within Provisions for Impairment is a portfolio ECL component in recognition for the continued impact of the COVID-19 pandemic and the recent Delta variant outbreak on the collective provision as at 30 June 2021. This overlay is consistent with the outcomes from the initial base case scenario modelling that was performed by the Bank in response to APRA's Financial Services Industry preparedness review over the initial COVID-19 outbreak. The base case scenario was re-modelled based on the facts and circumstances existing as at 30 June 2021 and forecasts of future economic conditions and supportable information that was available at that date and includes significant management judgement.

Based on the information available as at 30 June 2021, the base case scenario was modelled primarily across the Australian region but with a continuing economic impact across the globe.

Forward-looking economic assumptions in the model include a fall in GDP and an increase in unemployment to 10% per cent. Credit deterioration in the lending portfolio was modelled assuming an increase in the internal customer risk rating, higher probability of default (PD) estimates and an increase in Loss Given Default (LGD) values.

Measurement of ECL

The key inputs into the measurement of the Bank's ECL include the following variables:

- probability of default (PD)
- loss given default (LGD)
- exposure at default (EAD); and
- discounting.

These parameters are generally derived from internal analysis, management judgements and other historical data. They are adjusted to reflect forward-looking information as described below.

PD estimates are calculated based on arrears over 90 days and other loans and facilities where the likelihood of future payments is low. The definition of default is consistent with the definition of default used for internal credit risk management and regulatory reporting purposes. Instruments which are 90 days past due are generally considered to be in default.

For portfolios in respect of which the Bank has limited historical data, external benchmark information is used to supplement the internally available data. The portfolios for which external benchmark information represents a significant input into measurement of ECL are as follows:

 Mortgages by LMI and LVR – APRA scale of residential property in Australia used as a guide for LGD and PD rates

LGD is the magnitude of the likely loss if there is a default. The Bank estimates LGD parameters based on the history of recovery rates of claims against defaulted counterparties. The LGD percentage applied considers the structure of the loan, collateral, seniority of the claim, counterparty industry and recovery costs of any collateral that is integral to the financial asset. For loans secured by retail property, Loan to Value Ratios (LVR) are a key parameter in determining LGD. LGD estimates are recalibrated for different economic scenarios and, for real estate lending, to reflect possible changes in property prices.

EAD represents the expected exposure in the event of a default. The Bank derives the EAD from the current exposure to the counterparty and potential changes to the current amount allowed under the contract including amortization. The EAD of a financial asset is its gross carrying amount. For lending commitments and financial guarantees, the EAD includes the amount drawn, as well as potential future amounts that may be drawn under the contract, which are estimated based on historical observations and future expectations.

Where appropriate, in calculating the ECL, future cash flows are discounted at the original effective interest rate of the exposure.

Grouping of similar assets

Since the loans are homogenous in terms of borrower type and contractual repayment terms, the portfolio is currently managed through the dissection of the portfolio arrears reports. The Bank has grouped exposures by type on the basis of shared risk characteristics that include:

- instrument type
- collateral type
- LVR ratio for retail mortgages
- date of initial recognition (vintage)
- remaining term to maturity
- industry; and
- geographic location of the borrower.

The Bank has elected to use the following segments when assessing credit risk under the impairment model:

Residential mortgages Commercial loans Personal loans Other – representing credit cards, overdrafts

The groupings are subject to regular review to ensure that exposures within a particular group remain appropriately homogeneous.

Significant increase in credit risk

The Group is not required to develop an extensive list of factors in defining a 'significant increase in credit risk'. In assessing significant increases in credit risk where a loan or group of loans must move to Stage 2 the following factors have been considered in the Group's current model;

- · Loans more than 30 days past due
- Loans with approved hardship or modified terms

When determining whether the risk of default on a financial instrument has increased significantly since initial recognition, the Bank considers reasonable and supportable information that is relevant and available without undue cost or effort. This includes both quantitative and qualitative information and analysis, based on the Bank's historical experience and expert judgement, relevant external factors and including forward-looking information.

The Group presumes that the credit risk on a financial asset has increased significantly since initial recognition when the exposure is more than 30 days past due unless the Group has reasonable and supportable information that demonstrates otherwise.

The approach to determining the ECL includes forward-looking information. The Group has performed historical analysis and identified the key economic variables impacting credit risk and expected credit losses for each portfolio segment. Given the lack of loss experience by the Group and across the wider industry, more emphasis has been applied to the historical data available as opposed to forward looking information.

Consideration has also been given to the level of undue cost and effort involved in utilising complex statistical models, which is not considered appropriate for the size and complexity of the portfolio.

The Group has considered other forward-looking considerations such as the impact of future unemployment rates, property prices, regulatory change and external market risk factors.

This is reviewed and monitored for appropriateness on a quarterly basis. The Group considers the ECL to represent its best estimate of the possible outcomes and is aligned with information used by the Group for other

purposes such as strategic planning and budgeting. Periodically the Group carries out stress testing of more extreme shocks to calibrate its determination of other potential scenarios.

(b) Loans with repayments past due but not regarded as impaired

The following table show loans with repayments past due but not regarded as impaired.

There are loans with a value of \$11.9m past due which are not considered to be impaired as the value of related security over residential property is in excess of the loan due. It is not practicable to determine the fair value of all collateral as at the reporting date due to the variety of assets and condition.

Loans with repayments past due but not impaired are in arrears as follows:

2021	1 - 3 Mths	3 - 6 Mths	6 -12 Mths	> 1 Year	Total
Mortgage secured loans	9,278	1,494	2	579	11,353
Personal loans	586	-	-	-	586
Credit cards	-	-	-	-	-
Overdrafts	-	-	-	-	-
Total	9,864	1,494	2	579	11,939

13. EQUITY INVESTMENTS

	Note	2021 \$'000	2020 \$'000
Shares in unlisted companies - at FVOCI		\$ 000	Ψ 000
- CUSCAL	13(c)	3,806	3,627
- Transaction Solutions Pty Ltd	13(d)	588	741
- SocietyOne Holdings Pty Ltd	13(e)	2,250	2,250
- Shared Service Partners Pty Ltd	13(f)	64	59
Total value of share investments	_	6,708	6,677

Disclosures on Shares held at FVOCI valued with unobservable inputs

(c) CUSCAL Limited (CUSCAL)

This company supplies services to the member organisations which are all Credit Unions, Mutual Banks and Banks.

The Bank holds shares in Cuscal to enable the Bank to receive essential banking services – refer to Notes 36 and 39. The shares are able to be traded but within a market limited to other mutual ADI's.

The volume of shares traded is low with few transactions in the past 3 years.

Management have used the unobservable inputs to assess the fair value of the shares. The financial reports of CUSCAL record net tangible asset backing of these shares exceeding their cost value. Based on the net assets of Cuscal, any fair value determination on these shares is likely to be greater than their cost value, but due to the absence of a ready market, a market value is not able to be determined readily.

Management has determined that the adjusted net tangible asset value of \$1.08 per share is a reasonable approximation of fair value based on the likely value available on a sale.

The Bank is not intending to dispose of these shares.

(d) Transaction Solutions Pty Ltd (TAS)

TAS provide a data processing support service to the Bank and manages the Bank's core banking system and network operations on its system – refer to Notes 13 and 39.

The shares are able to be traded but within a market limited to other mutual ADI's. The volume of shares traded is low.

Management have used the unobservable inputs to assess the fair value of the shares. The financial reports of TAS record net tangible asset backing of these shares exceeding their cost value. Based on the net assets of TAS, any fair value determination on these shares is likely to be greater than their cost value, but due to the absence of a ready market, a market value is not able to be determined readily.

Management has determined that the last sale price of \$3.78 per share is a reasonable approximation of fair value based on the likely value available on a sale.

The Bank is not intending to dispose of these shares.

(e) SocietyOne Holdings Pty Ltd

SocietyOne is an online marketplace lender specialising in online personal loans.

The shares are able to be traded but within a market limited to private investors and other mutual ADI's.

Management have used the unobservable inputs to assess the fair value of the shares as a ready market is not available and a market value is not able to be determined readily.

Management has determined that a historical cost of \$3.30 per share is a reasonable approximation of fair value based on the likely value available from a sale or other exit.

(f) Shared Service Partners Pty Ltd

Shared Service Partners is an aggregator of services to the mutual sector. The shares are able to be traded but within a market limited to other mutual ADI's.

Management have used the unobservable inputs to assess the fair value of the shares as a ready market is not available and a market value is not able to be determined readily.

Management has determined that an average of cost, last priced sale and net tangible asset value of \$0.08 per share is a reasonable approximation of fair value based on the likely value available from a sale or other exit.

14. PROPERTY, PLANT AND EQUIPMENT

		2021	2020
	Note	\$'000	\$'000
(a) Fixed Assets			
Land - at fair value	14(c)	5,062	4,984
Buildings - at fair value	14(c)	7,297	8,539
Less: accumulated depreciation	14(c)	56	153
	_	7,241	8,386
Total Land and Buildings	_	12,303	13,370
Plant and Equipment - at cost		5,285	5,127
Less: accumulated depreciation		4,208	4,030
		1,077	1,097
Capitalised leasehold improvements - at cost		2,783	3,134
Less: accumulated depreciation		2,577	2,548
		206	586
Total Property, Plant and Equipment		13,586	15,053

(b) Movements in the asset balances during the year were:

	2021			
	Property	Plant &	Leasehold	Total
		Equipment	Improvements	
	\$'000	\$'000	\$'000	\$'000
Opening Balance	13,370	1,097	586	15,053
Purchases	169	599	44	812
Transferred from Leasehold Improvements	28	-	(28)	-
Revaluation Increase	-	-	-	-
Less:				
Assets Disposed		122	186	308
Depreciation charges	365	497	210	1,072
Revaluation decrease	899	-	-	899
Balance at the end of year	12,303	1,077	206	13,586

	2020			
	Property	Plant &	Leasehold	Total
		Equipment	Improvements	
	\$'000	\$'000	\$'000	\$'000
Opening Balance	8,975	1,377	1,596	11,948
Purchases	1	386	184	571
Transferred from Leasehold Improvements	679	-	(679)	-
Revaluation Increase	4,044	-	-	4,044
Less:				
Assets Disposed	7	149	63	219
Depreciation charges	322	517	452	1,291
Revaluation decrease	-	-	-	-
Balance at the end of year	13,370	1,097	586	15,053

(c) Land and Buildings – at Fair Value

In December 2019, the Bank decided to move from the Historical Cost model to the Revaluation model under AASB 116 for the measurement of land and buildings it owned.

The fair value of land and buildings was determined from market-based evidence by appraisal that was undertaken by a professionally qualified independent valuer. A revaluation decrease of \$899k was included within the accounts for land and buildings in the 2020-21 financial year.

The decrease was due to the valuation impacts on commercial property from the COVID-19 Pandemic.

15. TAXATION ASSETS

	Note	2021 \$'000	2020 \$'000
Opening balance		2,287	1,838
Add movements in the current year		(379)	4
Adjustment for changes in opening balances		-	445
Deferred Tax Assets		1,908	2,287
Tax Instalments recoverable	22	48	-
	_	1,956	2,287
Deferred Tax Assets Comprise:			
Accrued Expenses not deductible until incurred		160	283
Provisions for impairment on loans		917	826
Provisions for employee benefits		1,388	1,621
Deferred income		92	11
Depreciation on fixed assets		(854)	(622)
Deferred expenses for tax purposes		205	168
		1,908	2,287

16. INTANGIBLE ASSETS

Computer software	4,458	3,908
less accumulated amortisation	3,661	3,269
	797	639
Movements in the asset balances during the year were:		
Opening balance	639	490
Purchases	550	497
Less:		
Assets disposed	-	-
Amortisation charge	392	348
Impairment loss	-	-
Balance at the end of year	797	639

17. RIGHT-OF-USE ASSETS

	Note	2021 \$'000	2020 \$'000
Right of Use Assets		2,384	2,634
less accumulated depreciation		1,233	836
		1,151	1,798

Movements in the asset balances during the year were:

	Property IT	Equipment	Total
	\$'000	\$'000	\$'000
On an international	4 707		4 700
Opening balance	1,787	11	1,798
Net Additions	107	-	107
Revaluations	-	-	-
Less:			
Impairment	-	-	-
Depreciation	743	11	753
Balance at the end of year	1,151	-	1,151

The Bank has leases for offices, retail branch premises, and some IT equipment. Leases are reflected on the balance sheet as a right-of-use asset and a lease liability.

Right of use asset class	Range of remaining term	0	with extension	No. of leases with options to purchase	No. of leases with variable payments
Property	12mths - 3.3yrs	1.9 yrs	7	0	9
IT Equipment	0	0	0	0	0

18. LEASE LIABILITIES

	Note	2021	2020
		\$'000	\$'000
Lease Liability - Current		675	751
Lease Liability - Non current		490	1,032
Total Lease Liability		1,165	1,783
Movements in the liability balances during the year v	vere:		
		Total	Total
	_	\$'000	\$'000
Opening balance		1,783	2,212
Net Additions / (Disposals)		176	357
Interest Expense		29	37
Less:			
Payments for Leases		755	816
Modifications		68	7
Balance at the end of year	_	1,165	1,783

19. DEPOSITS FROM OTHER FINANCIAL INSTITUTIONS

Term Deposits	1,500	20,000
	1,500	20,000

20. DEPOSITS FROM MEMBERS

	2021 \$'000	2020 \$'000
Member Deposits		
- At Call	648,128	566,337
- Term	539,788	595,908
Member withdrawable shares	401	406
	1,188,317	1,162,651

There were no defaults on interest and capital payments on these liabilities in the current or prior year.

Concentration of member deposits

(i) Significant individual member deposits which in		
aggregate represent more than 10% of the total liabilities:	-	126,404

- (ii) Member deposits at balance date were received from individuals employed principally in the Maritime, Mining and Energy industries.
- (iii) Geographic concentrations

NSW	852,835	934,218
Victoria	169,931	70,338
Queensland	54,544	51,811
South Australia	12,234	11,227
Western Australia	63,110	61,909
Tasmania	5,819	6,202
Northern Territory	2,608	2,530
ACT	568	925
Other	26,267	23,086
Total deposits	1,187,916	1,162,246

Amounts expected to be repaid within 12 months are as described in Note 32.

21. CREDITORS ACCRUALS AND SETTLEMENT ACCOUNTS

Annual Leave	1,622	1,623
Creditors and accruals	1,866	2,042
Settlement accounts	1,199	480
Interest payable on deposits	1,213	3,815
Accrual for GST payable	16	16
Accrual for other tax liabilities	244	126
	6,160	8,102

23.

22. TAXATION LIABILITIES

Lease make good of premises151160Provisions other2238123,3774,127Provision movements comprises:Lease make goodBalance - previous year160160Less paid(9)-Liability increase in current year	TAXATION LIABILITIES		2021 \$'000	2020 \$'000
Balance - previous year223663Instalments recoverable from prior year224671Over/under statement in prior year1,8541,260Less instalments paid in current year1,9011,036Less Tax refunds-(7)Tax Instalments recoverable in current year1548Balance - current year-223PROVISIONS-223Long Service Leave3,0033,155Lease make good of premises151160Provisions other2238123,3774,1273,377Provision movements comprises:160160Lease paid(9)-Liability increase in current year	Current income tax liability	_	-	223
Instalments recoverable from prior year224671Over/under statement in prior yearLiability for income tax in current year1,8541,260Less instalments paid in current year1,9011,036Less Tax refunds-(7)Tax Instalments recoverable in current year1548Balance - current year-223PROVISIONSLong Service Leave3,0033,155Lease make good of premises151160Provisions other2238123,3774,127Provision movements comprises:Lease make good(9)Liability increase in current year <td< td=""><td>Current income tax liability comprises:</td><td></td><td></td><td></td></td<>	Current income tax liability comprises:			
Over/under statement in prior yearLiability for income tax in current year1,8541,260Less instalments paid in current year1,9011,036Less Tax refunds-(7)Tax Instalments recoverable in current year1548Balance - current year-223PROVISIONSLong Service Leave3,0033,155Lease make good of premises151160Provision movements comprises:3,3774,127Provision movements comprises:Lease make good(9)-Liability increase in current year	Balance - previous year		223	663
Liability for income tax in current year1,8541,260Less instalments paid in current year1,9011,036Less Tax refunds-(7)Tax Instalments recoverable in current year1548Balance - current year-223PROVISIONSLong Service Leave3,0033,155Lease make good of premises151160Provisions other2238123,3774,127Provision movements comprises:160160Lease make good(9)-Liability increase in current year	Instalments recoverable from prior year		224	671
Less instalments paid in current year1,9011,036Less Tax refunds-(7)Tax Instalments recoverable in current year1548Balance - current year-223PROVISIONSLong Service Leave3,0033,155Lease make good of premises151160Provisions other2238123,3774,127Provision movements comprises:Lease make good160Balance - previous year160Liability increase in current year	Over/under statement in prior year	_	-	-
Less Tax refunds-(7)Tax Instalments recoverable in current year1548Balance - current year1548PROVISIONSLong Service Leave3,0033,155Lease make good of premises151160Provisions other223812Provision movements comprises:160160Lease make good160160Balance - previous year160160Less paid(9)-Liability increase in current year	Liability for income tax in current year		1,854	1,260
Tax Instalments recoverable in current year1548Balance - current year-223PROVISIONSLong Service Leave Lease make good of premises3,0033,155Lease make good of premises151160Provisions other223812State of the second seco	Less instalments paid in current year		1,901	1,036
Balance - current year - 223 PROVISIONS 3,003 3,155 Long Service Leave 3,003 3,155 Lease make good of premises 151 160 Provisions other 223 812 3,377 4,127 Provision movements comprises: - 160 160 Lease make good - - - Balance - previous year 160 160 160 Less paid (9) - - -	Less Tax refunds		-	(7)
PROVISIONS Long Service Leave 3,003 3,155 Lease make good of premises 151 160 Provisions other 223 812 3,377 4,127 Provision movements comprises: 160 160 Lease make good 160 160 Balance - previous year 160 160 Less paid (9) - Liability increase in current year - -	Tax Instalments recoverable in current year	15	48	-
Long Service Leave3,0033,155Lease make good of premises151160Provisions other2238123,3774,127Provision movements comprises:3,3774,127Lease make good160160Balance - previous year160160Less paid(9)-Liability increase in current year	Balance - current year	_	-	223
Lease make good of premises151160Provisions other2238123,3774,127Provision movements comprises:Lease make goodBalance - previous year160160Less paid(9)-Liability increase in current year	PROVISIONS			
Provisions other2238123,3774,127Provision movements comprises:Image: Comprise of the second seco	Long Service Leave		3,003	3,155
3,3774,127Provision movements comprises:Lease make goodBalance - previous year160160Less paid(9)-Liability increase in current year			151	160
Provision movements comprises: Lease make good Balance - previous year 160 160 Less paid (9) - Liability increase in current year - -	Provisions other	-	-	812
Lease make good160160Balance - previous year160160Less paid(9)-Liability increase in current year		-	3,377	4,127
Balance - previous year160160Less paid(9)-Liability increase in current year	Provision movements comprises:			
Less paid(9)-Liability increase in current year	-			
Liability increase in current year				160
• • •			(9)	-
		-	-	-
Balance - current year151160	Balance - current year	-	151	160

The Bank has entered into an agreement to lease premises at 215-217 Clarence Street, which contains a lease make good provision.

24. DEFERRED TAX LIABILITIES

Deferred tax liabilities	1,571	1,831

Deferred income tax liability relates to the sale of the shares in Combined Financial Processing to Transaction Solutions shares in 2010 script-for-script swap which created a deferred capital gain on the value of the Transaction solutions shares received.

The account also includes the estimated tax liability due to any gains recorded against the FVOCI reserve.

Deferred tax liabilities comprise of:		
Revaluation of shares through OCI	628	618
Revaluation of land and buildings through OCI	943	1,213
Total deferred tax liabilities	1,571	1,831

25. LONG TERM BORROWINGS

Balance at the end of the year	187,010	30,424
Drawdown from RBA	156,586	30,424
Balance at the beginning of the year	30,424	-
RBA Term Funding Facility	\$'000	\$'000
	2021	2020

On the 4th of May 2020, the Bank was granted access to the RBA Term Funding Facility for \$30.4m.

The Bank drew down a further \$156.6m during the year and as at 30 June 2021, the carrying amount of the TFF was \$187.0m.

The TFF is a three-year facility with a fixed interest rate of 0.10%. The funding is collateralised by residential mortgage backed securities issued by the Bank.

26. CAPITAL RESERVE ACCOUNT

Balance at the beginning of the year	692	669
Transfer from retained earnings on share redemptions	20	23
Balance at the end of the year	712	692

Share Redemption

The accounts represent the amount of redeemable preference shares redeemed by the Bank since 1 July 1999. The law requires that the redemption of the shares be made out of profits. Since the value of the shares has been paid to members in accordance with the terms and conditions of the share issue, the account represents the amount of profit appropriated to the account.

27. ASSET REVALUATION RESERVE

	2021 \$'000	2020 \$'000
Asset revaluation reserve - Land and Buildings	6,254	6,884
Movements in Reserves - Land and Buildings		
The asset revaluation reserve accounts for the unrealised		
gains on assets due to revaluation to fair value		
Balance at beginning of the year	6,884	4,053
(Decrease)/Increase on revaluation	(899)	4,044
Less: Deferred tax liability	(269)	1,213
Balance at the end of year	6,254	6,884

28.	GENERAL RESERVE FOR CREDIT LOSSES	2021 \$'000	2020 \$'000
	General Reserve for Credit Losses	2,779	2,779
	General Reserve for Credit Losses This reserve records amount previously set aside as a General Provision and is maintained to comply with the Prudential Standards set down by APRA		
	Balance at beginning of the year Add: increase transferred from retained earnings Balance at the end of year	2,779 - 2,779	2,779 - 2,779

29. FAIR VALUE THROUGH OTHER COMPREHENSIVE INCOME (FVOCI) RESERVE

Balance at beginning of the year	1,409	1,268
Add: increase in fair value during the year	22	141
Balance at the end of the year	1,431	1,409

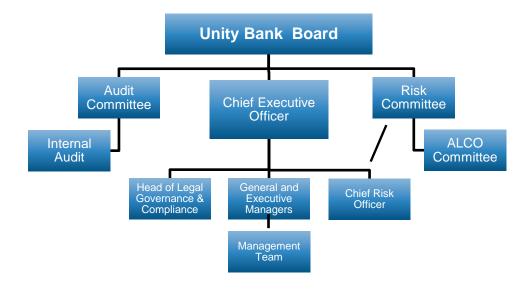
30. FINANCIAL RISK MANAGEMENT OBJECTIVES AND POLICIES

Introduction

The Board has endorsed a policy of compliance and risk management to suit the risk profile of the Bank.

The Bank's risk management focuses on the major areas of market risk, credit risk and operational risk. Authority flows from the Board of Directors to the Audit and Risk committees which are integral to the management of risk.

The following diagram gives an overview of the structure.



The main elements of risk governance are as follows:

Board: This is the primary governing body. It approves the level of risk which the Bank is exposed to and the framework for reporting and mitigating those risks.

Risk Committee: This is a key body in the control of risk. It has representatives from the Board as well as the Chief Risk Officer and the Head of Legal, Governance and Compliance. The Risk Committee does not form a view on the acceptability of risks but instead reviews risks and controls that are used to mitigate those risks. This includes the identification, assessment and reporting of risks.

The Risk Committee also forms a view of the risk culture within the Bank, and the extent to which that culture supports the ability of the Bank to operate consistently within its risk appetite, identify any desirable changes to the risk culture and ensures the institution takes steps to address those changes.

Regular monitoring is carried out by the Risk Committee through review of operational reports and control assignments to confirm whether risks are within the parameters outlined by the Board.

The Risk Committee carries out a regular review of all operational areas to ensure that operational risks are being properly controlled and reported. It also ensures that contingency plans are in place to achieve business continuity in the event of serious disruptions to business operations.

The Risk Committee monitors compliance with the framework laid out in the policy and reports in turn to the Board, where actual exposures to risks are measured against prescribed limits.

Audit Committee: Its key role in risk management is the assessment of controls that are in place to mitigate risks. The Audit Committee considers and confirms that the significant risks and controls are to be assessed

within the internal audit plan. The Audit Committee receives the internal audit reports on assessment and compliance with the controls and provides feedback to the Risk Committee for their consideration.

Asset & Liability Committee (ALCO): This committee meets monthly and has responsibility for managing interest rate risk exposures and ensuring that the treasury and finance functions adhere to exposure limits as outlined in the policies for interest rate GAP.

Chief Risk Officer: This person has responsibility for both liaising with the operational function to ensure timely production of information for the Risk committee and ensuring that instructions passed down from the Board via the Risk Committee are implemented.

Internal Audit: Internal audit has responsibility for implementing the controls testing and assessment as required by the Audit Committee.

Key risk management policies encompassed in the overall risk management framework include:

- Interest rate risk
- Liquidity management
- Credit risk management
- Operations risk management including data risk management.

The Bank has undertaken the following strategies to minimise the risks arising from financial instruments.

A. MARKET RISK AND HEDGING POLICY

The objective of the Bank's market risk management is to manage and control market risk exposures in order to optimise risk and return.

Market risk is the risk that changes in interest rates, foreign exchange rates or other prices and volatilities will have an adverse effect on the Bank's financial condition or results. The Bank is not exposed to currency risk, and other significant price risk. The Bank does not trade in the financial instruments it holds on its books. The Bank is exposed only to interest rate risk arising from changes in market interest rates.

The management of market risk is the responsibility of the ALCO Committee, which reports directly to the Risk Committee.

(i) INTEREST RATE RISK

Interest rate risk is the risk of variability of the fair value or future cash flows arising from financial instruments due to the changes in interest rates.

Most banks are exposed to interest rate risk within their Treasury operations. This Bank does not trade in financial instruments.

Interest rate risk in the banking book

The Bank is exposed to interest rate risk in its banking book due to mismatches between the repricing dates of assets and liabilities. The interest rate risk on the banking book is measured monthly.

In the banking book the most common risk the Bank faces arises from fixed rate assets and liabilities. This exposes the Bank to the risk of sensitivity should interest rates change.

The level of mismatch on the banking book is set out in Note 33 below. The table set out at Note 33 displays the period that each asset and liability will reprice as at the balance date. This risk is not considered significant to warrant the use of derivatives to mitigate this risk.

Method of managing risk

The Bank manages its interest rate risk by the use of interest rate sensitivity analysis. The detail and assumptions used are set out below.

Interest Rate Sensitivity

The Bank's exposure to market risk is measured and monitored using interest rate sensitivity models.

The policy of the Bank to manage the risk is to maintain a balanced 'on book' strategy by ensuring the net interest rate gaps between assets and liabilities are not excessive. The Gap is measured monthly to identify large exposures to interest rate movements and to rectify the excess through targeted fixed rate interest products available through investment assets, and term deposits liabilities to rectify the imbalance to within acceptable levels. The policy of the Bank is not to undertake derivatives to match the interest rate risks. The Bank's exposure to interest rate risk is set out in Note 33 which details the contractual interest change profile.

Based on the calculations as at 30 June 2021 the net profit impact for a 1% increase in interest rates would be \$5,299,485 [2020: \$4,138,862].

The Bank performs a sensitivity analysis to measure market risk exposures.

The method used in determining the sensitivity was to evaluate the profit based on the timing of the interest repricing on the banking book of the Bank for the next 12 months. In doing the calculation the assumptions applied were that:

- the interest rate change would be applied equally over the loan products and term deposits
- the rate change would be as at the beginning of the 12-month period and no other rate changes would be effective during the period
- the term deposits would all reprice to the new interest rate at the term maturity, or be replaced by deposit with similar terms and rates applicable
- savings deposits would not reprice in the event of a rate change
- fixed rate loans would all reprice to the new interest rate at the contracted date
- mortgage loans would all reprice to the new interest rate after a 1-month delay
- personal loans would reprice after a 1-month delay
- all loans would be repaid in accordance with the current average repayment rate (or contractual repayment terms)
- the value and mix of call savings to term deposits will be unchanged; and
- the value and mix of personal loans to mortgage loans will be unchanged.

There has been no change to the Bank's exposure to market risk or the way the Bank manages and measures market risk in the reporting period.

B. LIQUIDITY RISK

Liquidity risk is the risk that the Bank may encounter difficulties raising funds to meet commitments associated with financial instruments, eg. borrowing repayments or member withdrawal demands. It is the policy of the Board of Directors that the Bank maintain adequate cash reserves and committed credit facilities so as to meet the member withdrawal demands when requested.

The Bank manages liquidity risk by:

- Continuously monitoring actual daily cash flows and longer term forecasted cash flows
- Monitoring the maturity profiles of financial assets and liabilities
- Maintaining adequate reserves, liquidity support facilities and reserve borrowing facilities; and
- Monitoring the prudential liquidity ratio daily.

The Bank has a longstanding arrangement with the industry liquidity support credit union, Credit Union Financial Support Services (CUFSS) which can access industry funds to provide support to the Bank should it be necessary at short notice.

The Bank is required to maintain at least 9% of total adjusted liabilities as liquid assets capable of being converted to cash within 24 hours under the APRA Prudential standards. The Bank policy is to apply 11.0% of funds as liquid assets to maintain adequate funds for meeting member withdrawal requests. The ratio is checked daily. Should the liquidity ratio fall below this level the management and Board are to address the matter and ensure that the liquid funds are obtained from new deposits or borrowing facilities available. Note 36 describes the borrowing facilities as at the balance date. These facilities are in addition to the support from CUFSS.

The maturity profile of the financial assets and financial liabilities based on the contractual repayment terms are set out in the specific Note 32. The ratio of liquid funds over the past year is set out below:

	30-Jun-21	30-Jun-20
	\$'000	\$'000
Liquid Funds	303,273	236,524
Total Adjusted Liabilities	1,458,157	1,294,002
	%	%
Liquid Ratio (%)	20.80%	18.28%
Prescribed Liquidity % (per policy)	9.00%	9.00%
Average for the year	18.17%	13.18%
Minimum during the year	16.27%	11.89%

C. CREDIT RISK

Credit risk is the risk that members, financial institutions and other counterparties will be unable to meet their obligations to the Bank which may result in financial losses. Credit risk arises principally from the Bank's loan book, investment assets and derivative contracts (where applicable).

(i) CREDIT RISK – LOANS

Γ		2021		2020				
		\$'000		\$'000				
	Carrying	Off Balance	Max	Carrying	Off Balance	Max		
	Value	Sheet	Exposure	Value	Sheet	Exposure		
Loans to Members								
Mortgage	898,997	63,860	962,857	911,328	58,364	969,692		
Personal	71,731	96	71,827	54,632	81	54,713		
Credit Cards	5,655	8,089	13,744	5,808	8,429	14,237		
Overdrafts	3,236	27,174	30,410	4,141	25,971	30,112		
Total to Natural Persons	979,619	99,219	1,078,838	975,909	92,845	1,068,754		
Corporate Borrowers	35,446	4,065	39,511	17,830	4,405	22,235		
Loans to Non-Members	20,560	-	20,560	24,136	-	24,136		
Total	1,035,625	103,284	1,138,909	1,017,875	97,250	1,115,125		

The analysis of the Bank's loans by class, is as follows:

Carrying value is the value on the statement of financial position. Maximum exposure is the value on the statement of financial position plus the undrawn facilities (loans approved not advanced, redraw facilities, line of credit facilities, overdraft facilities, credit cards limits). The details are shown in Note 35 and a summary is in Note 11.

All loans and facilities are within Australia. The geographic distribution is not analysed into significant areas within Australia as the exposure classes are not considered material. Concentrations are described in Note 11.

The method of managing credit risk is by way of strict adherence to the credit assessment policies before the loan is approved, and by close monitoring of defaults in the repayment of loans thereafter on a daily basis. The credit policy has been endorsed by the Board to ensure that loans are only made to members or non-members that are creditworthy (capable of meeting loan repayments).

The Bank has established policies over the:

- Credit assessment and approval of loans and facilities covering acceptable risk assessment and security requirements
- Limits of acceptable exposure over the value to individual borrowers, non-mortgage secured loans, commercial lending and concentrations to geographic and industry groups considered at high risk of default
- Reassessing and review of the credit exposures on loans and facilities
- Establishing appropriate provisions to recognise the impairment of loans and facilities
- Debt recovery procedures; and
- Review of compliance with the above policies.

A regular review of compliance is conducted as part of the internal audit scope.

Past due and impaired

A financial asset is past due when the counterparty has failed to make a payment when contractually due. As an example, a member enters into a lending agreement with the Bank that requires interest and a portion of the principal to be paid every month. On the first day of the next month, if the agreed repayment amount has not been paid, the loan is past due. Past due does not mean that the counterparty will never pay, but it can trigger various actions such as renegotiation, enforcement of covenants, or legal proceedings. Once the past due exceeds 90 days the loans are regarded as impaired, unless other factors indicate the impairment should be recognised sooner.

Daily reports monitor the loan repayments to detect delays in repayments and recovery action is undertaken after 7 days. For loans where repayments are doubtful, external consultants are engaged to conduct recovery action once the loans are over 90 days in arrears. The exposures to losses arise predominantly in the personal loans and facilities not secured by registered mortgages over real estate.

If such evidence exists, the estimated recoverable amount of that asset is determined and any impairment loss, based on the net present value of future anticipated cash flows, is recognised in the income statement. In estimating these cash flows, management makes judgements about the counterparty's financial situation and the net realisable value of any underlying collateral.

In addition to specific provisions against individually significant financial assets, the Bank makes collective assessments for each financial asset portfolio segmented by similar risk characteristics.

Statement of financial position provisions are maintained at a level that management deems sufficient to absorb probable incurred losses in the Bank's loan portfolio from homogenous portfolios of assets and individually identified loans.

A provision for incurred losses is established on all past due loans after a specified period of repayment default where it is probable that some of the capital will not be repaid or recovered. Specific loans and portfolios of assets are provided against depending on a number of factors including deterioration in country risk, changes in a counterparty's industry, and technological developments, as well as identified structural weaknesses or deterioration in cash flows.

The provisions for impaired and past due exposures relate to the loans to members. Past due value is the 'on statement of financial position' loan balances which are past due by 90 days or more.

Details are as set out in Note 12.

Bad debts

Amounts are written off when collection of the loan or advance is considered to be remote. All write offs are on a case by case basis, taking account of the exposure at the date of the write off.

On secured loans, the write off takes place on ultimate realisation of collateral value, or from claims on any lenders mortgage insurance.

A reconciliation in the movement of both past due and impaired exposure provisions is provided in Note 12.

Collateral securing loans

A sizeable portfolio of the loan book is secured on residential property in Australia. Therefore, the Bank is exposed to risks in the reduction of the Loan to Value Ratio (LVR) cover should the property market be subject to a decline.

The risk of losses from the loans undertaken is primarily reduced by the nature and quality of the security taken. Note 11(b) describes the nature and extent of the security held against the loans held as at the balance date.

Concentration risk – individuals

Concentration risk is a measurement of the Bank's exposure to an individual counterparty (or group of related parties). If prudential limits are exceeded as a proportion of the Bank's regulatory capital (10 per cent) a large exposure is considered to exist. No capital is required to be held against these, but the APRA must be informed. APRA may impose additional capital requirements if it considers the aggregate exposure to all loans over the 10% capital benchmark, to be higher than acceptable.

The aggregate value of large exposure loans is set out in Note 11. The Bank holds one large exposure of \$21.5m for a Commercial Loan to Mountview Grange Pty Ltd (19.78% of Tier1 Capital).

The Bank also has a large exposure to a pool of personal loans funded through Plenti RE Ltd. The exposure totals \$16.0m (14.7% of tier 1 capital).

Concentration exposures to counterparties are closely monitored with annual reviews being prepared for all exposures over 5 per cent of the capital base. The Bank's policy on exposures of this size is to insist on an initial Loan to Valuation ratio (LVR) below 80 per cent and bi-annual reviews of compliance with this policy are conducted.

Concentration risk - industry

The Bank has a concentration in the retail lending for members who comprise employees and family in the maritime, mining and power industries. This concentration is considered acceptable on the basis that the Bank was formed to service these members, and the employment concentration is not exclusive. Should members leave the industry the loans continue, and other employment opportunities are available to the members to facilitate the repayment of the loans. The details of the geographical and industry concentrations are set out in Note 11.

(ii) CREDIT RISK – LIQUID INVESTMENTS

Credit risk is the risk that the other party to a financial instrument will fail to discharge their obligation resulting in the Bank incurring a financial loss. This usually occurs when debtors fail to settle their obligations owing to the Bank.

There is a concentration of credit risk with respect to investment receivables with the placement of investments in CUSCAL and other financial institutions. The credit policy is that investments are only made to institutions that are credit worthy. Directors have established policies that a maximum of 25% of Tier 1 Capital can be invested with any one financial institution at a time with the exception of Cuscal at 100%.

The risk of losses from the liquid investments undertaken is reduced by the nature and quality of the independent rating of the investment body and the limits to concentration on one Bank. Also, the relative size of the Bank as compared to the industry is relatively low such that the risk of loss is reduced.

Under the liquidity support scheme at least 3.0% of the total assets must be invested in an approved CUFSS Financial Institution, to allow the scheme to have adequate resources to meet its obligations if needed.

The Bank will only invest in Australian Incorporated ADI's that have been approved by the APRA.

External Credit Assessment for Institution Investments

The Bank uses the ratings of reputable ratings agencies to assess the credit quality of all investment exposure, where applicable, using the credit quality assessment scale in APRA prudential guidance AGN 112. The credit quality assessment scale within this standard has been complied with.

	2021 \$'000			2020 \$'000			
Investments With	Carrying Value	Past Due Value	Provision	Carrying Value	Past Due Value	Provision	
CUSCAL - Rated A	38,786	-	-	42,764	-	-	
Government Bodies	26,104	-	-	-	-	-	
Banks - Rated AA and Above	-	-	-	-	-	-	
Banks - Rated below AA	345,304	-	-	247,200	-	-	
Credit Unions - Rated below AA	8,077	-	-	6,772	-	-	
Unrated Institutions - Credit Unions	30,500	-	-	2,000	-	-	
	448,771	-	-	298,736	-	-	

The exposure values associated with each credit quality step are as follows:

D. OPERATIONAL RISK

Operational risk is the risk of loss to the Bank resulting from deficiencies in processes, personnel, technology and infrastructure, and from external factors other than credit, market and liquidity risks. Operational risks in the Bank relate mainly to those risks arising from a number of sources including legal compliance; business continuity; data infrastructure; outsourced services failures; fraud; and employee errors.

The Bank's objective is to manage operational risk so as to balance the avoidance of financial losses through the implementation of controls, whilst avoiding procedures which inhibit innovation and creativity. These risks are

managed through the implementation of polices and systems to monitor the likelihood of the events and minimize the impact. Systems of internal control are enhanced through:

- the segregation of duties between employee duties and functions, including approval and processing duties
- documentation of the policies and procedures, employee job descriptions and responsibilities, to reduce the incidence of errors and inappropriate behavior
- implementation of the whistle blowing policies to promote a compliant culture and awareness of the duty to report exceptions by staff
- education of members to review their account statements and report exceptions to the Bank promptly
- effective dispute resolution procedures to respond to member complaints
- effective insurance arrangements to reduce the impact of losses; and
- contingency plans for dealing with the loss of functionality of systems or premises or staff.

Fraud

Fraud can arise from member card pins, and internet passwords being compromised where not protected adequately by the member. It can also arise from other systems failures. The Bank has systems in place which are considered to be robust enough to prevent any material fraud. However, in common with all retail banks, fraud is potentially a real cost to the Bank. Fraud losses can arise from card skimming, internet password theft and false loan applications.

IT systems

The worst-case scenario would be the failure of the Bank's core banking and IT network suppliers, to meet customer obligations and service requirements. The Bank has outsourced the IT systems management to an Independent Data Processing Centre (IDPC) which is owned by a collection of Banks and Credit Unions. This organisation has the experience in-house to manage any short-term problems and has a contingency plan to manage any related power or systems failures. Other network suppliers are engaged on behalf of the Bank by the industry body CUSCAL to service the settlements with other financial institutions for direct entry, ATM & Visa cards, and Bpay etc.

A full disaster recovery plan is in place to cover medium to long-term problems which is considered to mitigate the risk to an extent such that there is no need for any further capital to be allocated.

E. CAPITAL MANAGEMENT

The capital levels are prescribed by the Australian Prudential Regulation Authority (APRA). Under the APRA prudential standards capital is determined in three components:

- Credit risk
- Market risk (trading book)
- Operations risk.

The market risk component is not required as the Bank is not engaged in a trading book for financial instruments.

Capital resources

Tier 1 Capital

The vast majority of Tier 1 capital comprises:

- Retained profits
- Realised reserves
- Asset Revaluation & FVOCI Reserves.

Additional Tier 1 Capital

This classification of Capital includes

• Preference share capital approved by the APRA that qualifies as Tier 1 capital.

Tier 2 Capital

Tier 2 capital consists of capital instruments that combine the features of debt and equity in that they are structured as debt instruments, but exhibit some of the loss absorption and funding flexibility features of equity. There are a number of criteria that capital instruments must meet for inclusion in Tier 2 capital resources as set down by the APRA.

Tier 2 capital generally comprises:

- General reserve for Credit Losses
- Tier 2 capital instruments subordinated loan

Capital in the Bank is made up as follows:

	2021	2020
	\$'000	\$'000
Tier 1 Common Equity		
Asset revaluation reserves on property	6,254	6,884
FVOCI Reserve	1,431	1,409
Capital Reserve	712	692
General Reserve	2,981	2,981
Retained Earnings	105,853	100,507
	117,231	112,473
Less Prescribed Deductions	(7,843)	(7,771)
Net Tier 1 Common Equity	109,388	104,702
Tier 1 Additional Equity		
Additional Tier 1 Capital instruments	-	-
	-	-
Less Prescribed Deductions / adjustments	(202)	(202)
Net Tier 1 Additional Equity	(202)	(202)
Total Tier 1 Capital	109,186	104,500

	105,100	104,000
Tier 2 Capital		
Reserve for Credit Losses	2,779	2,779
	2,779	2,779
Less Prescribed Deductions	-	-
Net Tier 2 Capital	2,779	2,779
Total Capital	111,965	107,279

The Bank's policy is to maintain a capital level of 14.5% as compared to the risk weighted assets at any given time.

The risk weights attached to each asset are based on the weights prescribed by the APRA in its Guidance AGN 112-1. The general rules apply the risk weights according to the level of underlying security.

The capital ratio as at the end of the financial year over the past 5 years is as follows:

2021	2020	2019	2018	2017
Basel III				
r		I		
15.19%	16.13%	16.50%	17.11%	17.52%

The level of capital ratio can be affected by growth in assets relative to growth in reserves and by changes in the mix of assets.

To manage the Bank's capital, the Bank reviews the ratio monthly and monitors major movements in the asset levels. Policies have been implemented to require reporting to the Board and the regulator if the capital ratio falls below 12.5%. Further, a 5-year capital budget projection of the capital levels is maintained annually to address how strategic decisions or trends may impact on the capital level.

Pillar 2 Capital on Operational Risk

This capital component was introduced as from the 1st of January 2012 and coincided with changes in the asset risk weightings for specified loans and liquid investments. Previously no operational charge was prescribed.

The Bank uses the Standardised approach which is considered to be most suitable for its business given the small number of distinct transaction streams. The Operational Risk Capital requirement is calculated by mapping the Bank's three-year average net interest income and net non-interest income to the Bank's various business lines.

Based on this approach, the Bank's operational risk requirement is as follows:

• Operational risk capital \$6,057,791 [2020 - \$5,547,740]

It is considered that the Standardised approach accurately reflects the Bank's operational risk other than for the specific items set out below.

Internal Capital Adequacy Management

The Bank manages its internal capital levels for both current and future activities through a combination of the various committees. The outputs of the individual committees are reviewed by the Board in its capacity as the primary governing body. The capital required for any change in the Bank's forecasts for asset growth, or unforeseen circumstances, are assessed by the Board. The finance department then update the forecast capital resources models produced and the impact upon the overall capital position of the Bank is reassessed.

In relation to the operational risks, the major measurement for additional capital are recognised by the monitoring and stress testing for:

- 1. Asset impairment the impact of economic and employment factors on the loan losses, and/or recovery of investments.
- 2. Property Value Decline the impact on property values declining and the related exposure to higher capital required to recognise potential losses or risk weight on assets.
- 3. Interest rate risk measures the impact on capital from changes in interest rates impacting the net interest margin and net surplus.
- 4. Events impacting on additional costs of retention of liquid funds and exercising available liquidity drawdown facilities.

31. CATEGORIES OF FINANCIAL INSTRUMENTS

The following information classifies the financial instruments into measurement classes.

	Note	2021 \$1000	2020 \$1000
Financial Assets		\$'000	\$'000
Cash	8	34,227	26,029
Liquid investments	9	416,063	274,451
Receivables	10	905	1,222
Loans	11	1,035,625	1,017,875
Total carried at amortised cost		1,486,820	1,319,577
	-		
Equity investments - carried at FVOCI	13	6,708	6,677
Total carried at FVOCI	-	6,708	6,677
TOTAL FINANCIAL ASSETS	-	1,493,528	1,326,254
Financial Liabilities			
Creditors	21	4,293	6,354
Deposits from other institutions	19	1,500	20,000
Deposits from members	20	1,188,317	1,162,652
Long term borrowings	25	187,010	30,424
Total carried at amortised cost	-	1,381,120	1,219,430
TOTAL FINANCIAL LIABILITIES	-	1,381,120	1,219,430

32. MATURITY PROFILE OF FINANCIAL ASSETS AND LIABILITIES

Monetary assets and liabilities have differing maturity profiles depending on the contractual term, and in the case of loans the repayment amount and frequency. The table below shows the period in which different monetary assets and liabilities held will mature and be eligible for renegotiation or withdrawal. In the case of loans, the table shows the period over which the principal outstanding will be repaid based on the remaining period to the repayment date assuming contractual repayments are maintained and is subject to change in the event that current repayment conditions are varied. Financial assets and liabilities are at the undiscounted values (including future interest expected to be earned or paid). Accordingly, these values will not agree to the statement of financial position.

2021	Balance Sheet	Up to 3 Months	3 - 12 Months	1 - 5 Years	After 5 Years	No Maturity	Total Cash Flows
ASSETS	\$'000	\$'000	\$'000	\$'000	\$'000	\$'000	\$'000
Cash	34,227	34,229	-	-	-	-	34,229
Receivables	905	905	-	-	-	-	905
Liquid investments	416,063	166,536	78,297	174,762	-	-	419,595
Loans to members	1,015,065	19,427	55,310	265,629	983,163	-	1,323,529
Loans to non-members	20,560	1,870	791	18,940	3,825	-	25,426
Equity investments - FVOCI	6,708	-	-	-	-	6,708	6,708
On Balance Sheet	1,493,528	222,967	134,398	459,331	986,988	6,708	1,810,392
Total Financial Assets	1,493,528	222,967	134,398	459,331	986,988	6,708	1,810,392
LIABILITIES							
Creditors	4,293	4,293	-	-	-	-	4,293
Deposits from financial institutions	1,500	-	1,502	-	-	-	1,502
Member withdrawable shares	401	-	-	-	-	401	401
Deposits from members - at call	648,128	648,128	-	-	-	-	648,128
Deposits from members - term	539,788	215,993	318,269	6,798	-	-	541,060
Long term borrowings	187,010	47	140	187,384	-	-	187,571
On Balance Sheet	1,381,120	868,461	319,911	194,182	-	401	1,382,955
Undrawn Ioan commitments	-	103,284	-	-	-	-	103,284
Total Financial Liabilities	1,381,120	971,745	319,911	194,182	-	401	1,486,239
2020	Balance	Up to	3 - 12	1-5	After 5	No	Total Cash
100570	Sheet	3 Months	Months	Years	Years	Maturity	Flows
ASSETS	\$'000	\$'000	\$'000	\$'000	\$'000	\$'000	\$'000
Cash	26,029	26,043	-	-	-	-	26,043
Receivables	1,222	1,222	-	-	-	-	1,222
Liquid investments	274,451	128,856	81,641	66,589	-	-	277,086
Loans to members	993,739	19,637	56,423	269,559	1,029,549	-	1,375,168
Loans to non-members	24,136	748	414	23,324	6,261	-	30,747
Equity investments - FVOCI	6,677	-	-	-	-	6,677	6,677
On Balance Sheet	1,326,254	176,506	138,478	359,472	1,035,810	6,677	1,716,943
Total Financial Assets	1,326,254	176,506	138,478	359,472	1,035,810	6,677	1,716,943
LIABILITIES							
Creditors	6,354	6,354	-	-	-	-	6,354
Deposits from financial institutions	20,000	20,071	-	-	-	-	20,071
Member withdrawable shares	406		-	-	-	406	406
Deposits from members - at call	566,337	566,337	-	-	-	-	566,337
Deposits from members - term			004 004	7,285	-	-	599,122
•	595,909	270,833	321,004	7,200		-	
Long term borrowings	595,909 30,424	270,833 19	321,004 57	30,576	-	-	30,652
Long term borrowings On Balance Sheet					-		
v	30,424	19	57	30,576		-	30,652

The table below represents the above maturity profile summarised at discounted values. The contractual arrangements best represents the estimated minimum amount of repayment on the loans, liquid investments and on the member deposits within 12 months. While the liquid investments and member deposits are presented in the table below on a contractual basis, as part of our normal banking operations we would expect a large proportion of these balances to roll over. Loan repayments are generally accelerated by members choosing to repay loans earlier. These advance repayments are at the discretion of the members and are not able to be reliably estimated.

The table below represents the assets and liabilities due to be received and paid within 12 months based on the contractual repayment terms on each instrument. These amounts are excluding of the future interest receivable and payable as it represented in the previous table.

	2021			2020			
	Within 12 months \$'000	After 12 months \$'000	Total	Within 12 months \$'000	After 12 months \$'000	Total	
<u>ASSETS</u>							
Cash	34,227	-	34,227	26,029	-	26,029	
Receivables	905	-	905	1,222	-	1,222	
Liquid investments	244,573	171,490	416,063	209,772	64,679	274,451	
Loans to members	58,327	956,738	1,015,065	59,912	933,827	993,739	
Loans to non-members	2,611	17,949	20,560	1,130	23,006	24,136	
Equity investments - FVOCI	-	6,708	6,708	-	6,677	6,677	
On Balance Sheet	340,643	1,152,885	1,493,528	298,065	1,028,189	1,326,254	
Total Financial Assets	340,643	1,152,885	1,493,528	298,065	1,028,189	1,326,254	
<u>LIABILITIES</u>							
Creditors	4,293	-	4,293	6,354	-	6,354	
Deposits from financial institutions	1,500	-	1,500	20,000	-	20,000	
Member withdrawable shares	-	401	401	-	406	406	
Deposits from members - at call	648,128	-	648,128	566,337	-	566,337	
Deposits from members - term	533,074	6,714	539,788	568,881	27,028	595,909	
Long term borrowings	-	187,010	187,010	-	30,424	30,424	
Total Financial Liabilities	1,186,995	194,125	1,381,120		57,858	1,219,430	

33. INTEREST RATE CHANGE PROFILE OF FINANCIAL ASSETS AND LIABILITIES

Financial assets and liabilities have conditions which allow interest rates to be amended either on maturity (term deposits and term investments) or after adequate notice is given (loans and savings). The table below shows the respective value of funds where interest rates are capable of being altered within the prescribed time bands, being the earlier of the contractual repricing date, or maturity date.

2021	0 - 3 Months	3 - 12 Months	1 - 5 Years	After 5 Years	Non Interest Bearing	Total
ASSETS	\$'000	\$'000	\$'000	\$'000	\$'000	\$'000
Cash	32,707	-	-	-	1,520	34,227
Receivables	-	-	-	-	905	905
Liquid investments	344,441	71,622	-	-	-	416,063
Loans to members	771,030	44,543	196,318	3,174	-	1,015,065
Loans to non-members	13,560	-	7,000	-	-	20,560
Equity Investments - FVOCI	-	-	-	-	6,708	6,708
On Balance Sheet	1,161,738	116,165	203,318	3,174	9,133	1,493,528
	4 4 9 4 7 9 9					
Total Financial Assets	1,161,738	116,165	203,318	3,174	9,133	1,493,528
LIABILITIES						
Creditors	-	-	-	-	4,293	4,293
Deposits from financial institutions	-	1,500	-	-	-	1,500
Deposits from members	389,411	454,907	343,598	-	401	1,188,317
Long term borrowings	-	-	187,010	-	-	187,010
On Balance Sheet	389,411	456,407	530,608	-	4,694	1,381,120
Undrawn loan commitments	103,284	-	-	-	-	103,284
Total Financial Liabilities	492,695	456,407	530,608	-	4,694	1,484,404

2020	0 - 3 Months	3 - 12 Months	1 - 5 Years	After 5 Years	Non Interest Bearing	Total
ASSETS	\$'000	\$'000	\$'000	\$'000	\$'000	\$'000
Cash	24,285	-	-	-	1,744	26,029
Receivables	-	-	-	-	1,222	1,222
Liquid investments	241,426	33,025	-	-	-	274,451
Loans to members	836,305	48,612	108,822	-	-	993,739
Loans to non-members	24,136	-	-	-	-	24,136
Equity Investments - FVOCI	-	-	-	-	6,677	6,677
On Balance Sheet	1,126,152	81,637	108,822	-	9,643	1,326,254
Total Financial Assets	1,126,152	81,637	108,822	-	9,643	1,326,254
LIABILITIES						
Creditors	-	-	-	-	6,354	6,354
Deposits from financial institutions	20,000	-	-	-	-	20,000
Deposits from members	567,920	393,604	200,722	-	406	1,162,652
Long term borrowings	-	-	30,424	-	-	30,424
On Balance Sheet	587,920	393,604	231,146	-	6,760	1,219,430
Undrawn loan commitments	97,249	-	-	-	-	97,249
Total Financial Liabilities	685,169	393,604	231,146	-	6,760	1,316,679

34. FAIR VALUE OF FINANCIAL ASSETS AND LIABILITIES

Fair value has been determined on the basis of the present value of **expected future cash flows** under the terms and conditions of each financial asset and financial liability. Significant assumptions used in determining the cash flows are that the cash flows will be consistent with the contracted cash flows under the respective contracts. The calculation reflects the interest rate applicable for the remaining term to maturity not the rate applicable to original term.

The information is only relevant to circumstances at balance date and will vary depending on the contractual rates applied to each asset and liability, relative to market rates and conditions at the time. No assets are held, that are regularly traded by the Bank, and there is no active market to assess the value of the financial assets and liabilities. The values reported have not been adjusted for any changes in the credit ratings of these assets.

		2021			2020	
	Fair Value	Carrying Value	Variance	Fair Value	Carrying Value	Variance
	\$'000	\$'000	\$'000	\$'000	\$'000	\$'000
FINANCIAL ASSETS						
Cash	34,227	34,227	-	26,029	26,029	-
Receivables	905	905	-	1,222	1,222	-
Liquid investments	417,368	416,063	1,305	274,445	274,451	(6)
Loans to members	1,016,841	1,015,065	1,776	995,994	993,739	2,255
Loans to non-members	20,560	20,560	-	24,136	24,136	-
Equity investments - FVOCI	6,708	6,708	-	6,677	6,677	0
Total Financial Assets	1,496,609	1,493,528	3,081	1,328,503	1,326,254	2,249
FINANCIAL LIABILITIES						
Creditors	4,293	4,293	-	6,354	6,354	-
Deposits from financial institutions	1,499	1,500	(1)	20,032	20,000	32
Member withdrawable shares	401	401	-	406	406	-
Deposits from members - at call	648,128	648,128	-	566,337	566,337	-
Deposits from members - term	539,890	539,788	102	596,762	595,909	853
Long term borrowings	187,010	187,010	-	30,424	30,424	-
Total Financial Liabilities	1,381,221	1,381,120	101	1,220,315	1,219,430	885

Assets where the fair value is lower than the book value have not been written down in the accounts of the Bank on the basis that they are to be held to maturity, or in the case of loans, all amounts due are expected to be recovered in full.

The fair value estimates were determined by the following methodologies and assumptions.

Liquid assets and receivables from other financial institutions

The carrying values of cash and liquid assets and receivables due from other financial institutions redeemable within 12 months approximate their fair value as they are short term in nature or are receivable on demand.

Loans and advances

The carrying value of loans and advances is net of unearned income and both general and specific provisions for doubtful debts.

For variable rate loans, (excluding impaired loans) the amount shown in the statement of financial position is considered to be a reasonable estimate of fair value. The fair value for fixed rate loans is calculated by utilising discounted cash flow models (i.e. the net present value of the portfolio future principal and interest cash flows), based on the period to maturity of the loans. The discount rates applied were based on the current applicable rate offered for the average remaining term of the portfolio.

The rates applied to give effect to the discount of the cash flows were between 2.24% and 2.88% (2020–2.69% and 3.09%). The fair value of impaired loans was calculated by discounting expected cash flows using a rate which includes a premium for the uncertainty of the flows.

Deposits from members

The fair value of call and variable rate deposits, and fixed rate deposits repricing within 12 months, is the amount shown in the statement of financial position. Discounted cash flows were used to calculate the fair value of other term deposits, based upon the deposit type and the rate applicable to its related period maturity.

The rate applied to give effect to the discount of the cash flows was 0.55% [2020-0.95%].

Short term borrowings

The carrying value of payables due to other financial institutions approximate their fair value as they are short term in nature and reprice frequently.

35. FINANCIAL COMMITMENTS

(a) Outstanding loan commitments		
The loans approved but not funded	21,981	18,606
(b) Loan Redraw Facilities		
The loan redraw facilities available	45,907	44,139
(c) Undrawn Loan Facilities		
Loan facilities available to members for overdrafts are as follows:		
Total value of facilities approved	78,784	56,949
Less: Amount advanced	(43,386)	(22,445)
Net Undrawn Value	35,396	34,504
These commitments are contingent on members maintaining credit standards and ongoing repayment terms on amounts drawn		
Total Financial Commitment	103,284	97,249

Expenditure commitments	2021 \$'000	2020 \$'000
(d) Computer capital commitments		
The costs committed under contract with Ultradata are as follows:		
Not later than one year	1,980	1,570
Later than 1 year but not 2 years	1,980	1,570
Later than 2 years but not 5 years	5,241	4,197
Later than 5 years	320	264
_	9,521	7,601
(e) Other expense commitments		
Not later than one year	1,003	705
Later than 1 year but not 2 years	1,003	705
Later than 2 years but not 5 years	1,754	1,233
Later than 5 years	-	-
_	3,760	2,643
(f) Future capital commitments The Bank has entered into contracts for the purchase of assets for which the amounts are to be paid over the following periods:		
Not later than one year	307	192
Later than 1 year but not 2 years	-	-
Later than 2 years but not 5 years	-	-
Later than 5 years	-	-
_	307	192

36. STANDBY BORROWING FACILITIES

The Bank has a borrowing facility with Credit Union Services Corporation (Australia) Limited (CUSCAL) of:

2021	Gross \$'000	Current Borrowing \$'000	Net Available \$'000
Loan Facility	-	-	-
Overdraft Facility	10,000	-	10,000
Total Standby Borrowing Facilities	10,000	-	10,000
2020	Gross	Current Borrowing	Net Available
	\$'000	\$'000	\$'000
Loan Facility	-	_	_
Overdraft Facility	10,000	-	10,000

Withdrawal of the loan facility is subject to the availability of funds at CUSCAL.

37. CONTINGENT LIABILITIES

Liquidity support scheme

The Bank is a member of the Credit Union Financial Support Scheme Limited (CUFSS) a Company limited by guarantee, established to provide financial support to member Banks in the event of a liquidity or capital problem. As a member, the Bank is committed to maintaining 3.0% of the total assets as deposits with an approved CUFSS financial institution.

Under the terms of the Industry Support Contract (ISC), the maximum call for each participating Bank would be 3.0% of the Bank's total assets. This amount represents the participating Bank's irrevocable commitment under the ISC. At the balance date there were no loans issued under this arrangement.

Reserve Bank Repurchase Obligations (REPO) Trust

To support the liquidity management the Bank has entered into an agreement to maintain a portion of the mortgage backed loans as security against any future borrowings from the Reserve Bank as a part of the Bank's liquidity support arrangements.

38. DISCLOSURES ON DIRECTORS AND OTHER KEY MANAGEMENT PERSONNEL

(a) Remuneration of key management persons [KMP]

Key management persons are those persons having authority and responsibility for planning, directing and controlling the activities of the Bank, directly or indirectly, including any Director (whether executive or otherwise) of that Bank. *Control* is the power to govern the financial and operating policies of a Bank so as to obtain benefits from its activities.

Key management persons (KMP) have been taken to comprise the Directors and the 11 [2020: 8] members of the executive management responsible for the day to day financial and operational management of the Bank.

The aggregate Compensation of **key management persons** during the year comprising amounts paid or payable or provided for was as follows:

(a) Remuneration of Key Management Personnel

	2021 \$'000	2020 \$'000
(i) Short term employee benefits	2,703	2,792
(ii) post-employment benefits - super contributions	248	220
(iii) other long term benefits - net increase in LSL provision	56	43
(iv) termination benefits	427	38
(v) shared-based payments	-	-
Total	3,434	3,093

In the above table, remuneration shown as short-term benefits means (where applicable) wages, salaries and social security contributions, paid annual leave and paid sick leave, profit-sharing and bonuses, value of fringe benefits received, but excludes out of pocket expense reimbursements.

All remuneration to Directors was approved by the members at a previous Annual General Meeting of the Bank.

(b) Loans to Directors and other Key Management Persons

	2021 \$'000					
	Mortgage Secured	Other term loans	Credit cards	Mortgage Secured	Other term loans	Credit cards
(i) Funds available to be drawn	-	14	1,203	34	14	230
(ii) Balance	1,195	394	319	1,602	985	477
(iii) Value of Loans Disbursed During the Year	13	28	15	902	-	-
(iv) Value of Revolving Credit Facilities Granted	-	-	-	-	-	-
(v) Interest & Other Revenue earned on Loans & Revolving Credit	45	13	15	132	37	19

(c) Total Value of Term and Savings Deposits from KMP

	2021 \$'000	2020 \$'000
Total value term and savings deposits from KMP	381	887
Total interest paid on deposits to KMP		7

The Bank's policy for lending to Directors and management is that all loans are approved and deposits accepted on the same terms and conditions which applied to members for each class of loan or deposit.

There are no loans which are impaired in relation to the loan balances with Directors or other KMP's.

There are no benefits or concessional terms and conditions applicable to the close family of members of the key management persons (KMP). There are no loans which are impaired in relation to the loan of close family members of Directors and other KMP's.

(d) Transactions with Other Related Parties

Other transactions between related parties include deposits from Director related entities or close family members of Directors and other KMP.

The Bank's policy for receiving deposits from related parties is that all transactions are approved, and deposits accepted on the same terms and conditions which applied to members for each type of deposit.

There are no benefits paid or payable to the close family members of the key management persons. There are no service contracts to which key management persons or their close family members are an interested party.

The Chief Executive Officer of the Bank is currently a director on the Board of TAS and the Bank currently leases Bank premises from the CFMEU. All transactions and dealings are at arms-length.

39. OUTSOURCING ARRANGEMENTS

The Bank has arrangements with other organisations to facilitate the supply of services to members.

(a) CUSCAL Limited

CUSCAL is an Approved Deposit Taking Institution registered under the Corporations Act 2001 and the Banking Act. The Bank has equity in the company. This organisation:

- provides the license rights to Visa Card in Australia and settlement other institutions for ATM, Visa card and cheque transactions, direct entry transactions, as well as the production of Visa and Redicards for use by members;
- (ii) operates the computer network used to link Redicards and Visa cards operated through Reditellers and other approved ATM providers to Bank's EDP Systems.
- (iii) provides treasury and money market facilities to the Bank. The Bank invests a significant part of its liquid assets with the CUSCAL to maximise return on funds, and to comply with the Liquidity Support Scheme requirements.

The valuation of the Cuscal shares is based on the net assets backing as at the most recent financial report to recognise the company is not readily marketable, except within the current ADI membership of Cuscal. Refer Note 13 for details on the fair value assessment.

(b) Ultradata Australia Pty Limited

Provides and maintains the application software utilised by the Bank.

(c) Transaction Solutions Pty Limited

This organisation operates the computer facility on behalf of the Bank in conjunction with other Banks and Credit Unions. The Bank has a management contract with the company to supply computer support staff and services to meet the day to day needs of the Bank and compliance with the relevant Prudential Standards.

40. SUPERANNUATION LIABILITIES

The Bank contributes to various superannuation providers for the purpose of superannuation guarantee payments and payment of other superannuation benefits on behalf of employees. The providers are administered by independent corporate trustees.

The Bank has no interest in any of the superannuation providers (other than as a contributor) and is not liable for the performance of the plan, or the obligations of the plan.

41. TRANSFER OF FINANCIAL ASSETS

The Bank has established arrangements for the transfer of loan contractual benefits of interest and repayments to support ongoing liquidity facilities. These arrangements include

i. The Waterside Trust No.1 - Repurchase obligation (REPO) trust for securing the ability to obtain liquid funds from the Reserve Bank – these loans are not de-recognised as the Bank retains the benefits of the trust until such time as a drawing is required.

Only residential mortgage-backed securities (RMBS) that meet specified criteria, are eligible to be transferred in the above situation.

(a) Securitised loans retained on the balance sheet

The values of securitised loans which are not qualifying for de-recognition as the conditions do not meet the criteria in the accounting standards are set out below. In each case the loans are variable interest rate loans, hence the book value of the loans transferred equates to the fair value of those loans. The associated liabilities are equivalent to the book value of the loans reported.

Waterside Trust No.1 - Repurchase Obligations REPO Trust

The Waterside Trust No.1 is a trust established by the Bank to facilitate the liquidity requirements under the prudential standards. The trust has an independent trustee. In the case of the REPO Trust the Bank receives a Note certificate to sell to the Reserve Bank should the liquidity needs not be satisfied by normal operational liquidity. The Note is secured over residential mortgage-backed securities (RMBS).

The Bank has financed the loans and received the net gains or losses from the trust after trustee expenses. The Bank has an obligation to manage the portfolio of the loans in the trust and to maintain the pool of eligible secured loans at the value equivalent to the value of the Notes received. The Bank retains the credit risk of losses arising from loan default or security decline, and the interest rate risk from movements in market interest rates.

(a) Securitised Loans on the Balance Sheet	2021 \$'000	2020 \$'000
Balance sheet values - Loans and receivables Waterside Trust No.1	272.256	392,103
Carrying amount of loans at time of transfer		
Waterside Trust No.1	97,158	97,158

42. NOTES TO CASH FLOW STATEMENT

(a) Reconciliation of cash	2021	2020
Cash includes cash on hand, and deposits at call with other financial institutions and comprises:	\$'000	\$'000
Cash on Hand	1,519	1,744
Deposits at call Bank Overdraft	32,708	24,285
Bank Overtrant	- 34,227	26,029
(b) Reconciliation of cash from operations to accounting profit		
The net cash increase/(decrease) from operating activities is reconciled to the profit after tax.		
Profit after income tax	5,366	2,223
Add (Deduct):		
Bad debts written off and provided for	579	1,124
Depreciation expense	2,219	2,475
(Loss) / Gain on sale of assets	(14)	4
Increase in provision for staff leave	152	61
Increase in provision for income tax	273	438
(Decrease)/Increase in other provisions and accruals	(482)	1,099
(Decrease) in interest payable	(2,602)	(1,519)
Decrease in prepayments	31	133
(Decrease) in deferred tax assets	(378)	(449)
Decrease in interest receivable	217	119
Increase/(Decrease) in other receivables	(48)	(197)
Net cash from operating activities	5,313	5,511

43. CORPORATE INFORMATION

The Bank is a company limited by shares and is registered under the Corporations Act 2001.

The address of the registered office is: Level 7, 215-217 Clarence Street, Sydney NSW 2000 Level 7, 215-217 Clarence Street, Sydney NSW 2000

The natures of the operations and its principal activities are the provision of deposit taking facilities and loan facilities to the members of the Bank.



you first always









Level 7, 217 Clarence St Sydney NSW 2000 PO Box K237 Haymarket NSW 1240



1300 36 2000





6 02 8263 3277

unitybank.com.au





Reliance Bank and Bankstown City Unity Bank are divisions of Unity Bank Limited. ABN 11 087 650 315 | AFSL/Australian Credit Licence 240399.