

50 years of Commitment to our Members

2020 Annual Report





Our Vision

The lifelong financial prosperity, security and dignity of our Members.

Our Mission

Unity Bank is Member Owned. We are committed to our Members . . . workers, their families and the communities we serve. Our values are built on the principles of cooperation, mutuality and unity of purpose, carrying forward the vision of our Founders. We always stand by our Members.

WIDER MEMBERSHIP FOR CREDIT UNIC

A wider membership, embracing members of other organisations whose employment is related to the waterfront, has been approved by the Waterside Workers of Australia Credit Union Ltd.

The authorised changes of Credit Union rules also allow loans, under specific conditions, to Credit Union members' families, and increase the amount that may be borrowed by the

THE wife, husband, daughter or son of a member of the or or son or a member of the Credit Union may qualify for a loan provided that he or ahe resides in the family home of the Credit Union member, that satisfactory payroll deductions for repayment are arranged and the total indebtedness of the borrower to the Credit Union does not exceed his or her paid-up ahare capital and deposits

MORE MEMBERS

The extension of member-ship rights to others in employment related to the waterfront is authorised by a change in Rule 19, which now says:

Rule 19 - Membership and

(a) Applications for mem-bership and shares shall be lodged at the registered office in or to the effect of the prescribed form. Every ap-plication for membership shall be accompanied by

(b) Membership of the Credit Union is restricted to the following persons:

(i) Financial members of:
The Waterside Workers'
Federation of Australia
The Australian Foremen
Stevedores' Association
The Federated Clerks' Union
of Australia — Shipping Section

Union — Waterfront Watch-men's Section.

(ii) Employees of:
The Weterside Workers'
Federation of Australia
The Credit Union
The Australian Stevedoring
Industry Authority

(iii) The wife, husblend, daughter, son of a member of the credit union provided that — such person resides in the family home of such member;

and arrangements satisfactory to the Board for pay roll deductions or other equally satisfactory arrangements for

shall be considered by the Board and if approved by it the Board shall allot the shares applied for and the applicants name ingether with the number of shares allotted, date of allotment and any other information required by regulation shall be entered in the register of members. The applicant shall be notified in writing of the allotment and of the entry in the register and he shall thereupon be entitled to the privileges of membership.

str

alli

str

RO

ship Fed

Bra

redi

B

(d) The Board may at its dis-cration refuse any application for membership or shares and need assign no reasons for such refusal. Upon refusal the applicant's share subscrip-lions shall be refunded without interest.

CHEAP FLAG SWITCH

HOLLAND America Line has switched two cargo-liners from the Dutch to the Liberian flag, while Halcvor

\$21/4 Million Credit Union Loan Turnover

The Waterside Workers of Australia Credit Union has approved 5,695 loans to members since January, 1971, involving an aggregate amount of \$2,240,372.

The figures below give an inflication of the loans granted by the Credit Union in the various ports for the month of June, 1972—loans running at an average value to members of \$450.

PORT ALLOCATION OF LOANS, JUNE, 1972

Adelaide	27	11,444,40
Albany	- 2	1,500.00
Brisbane	17	4,206.84
Bunbury	14	1,000.00
Burnie	2	700.00
Fremantie	ő	5,230.00
Geelong	100	2,000.00
Hobart	11	4,390.00
Launceston	24	800.00
Mackay	- 4	1,450.00
Melbourne	60	31,611.19
Newcastle	2	1,960.00
Port Augusta	2	600.00
Deat Badland	7	3,800.00
Dest March 1	25	12,153.00
Property of the Control of the Contr	2	1,900.00
There I describe	3	1,750.00
Phone William	3	1,680.00
Destherman	2	700.00
Sydney	151	67,103.27
Townsville	131	100.00
Whyalis	19	9,227.36
1100	19	9,227.30
	367	\$165.306.06

SAVINGS DETAILS

The Waterside Workers of Australia Credit Union gives the following reminder on the Issue of members' statements on savings:

Because of problems in-volved in sending out state-ments to all members at the end of each quarter, it has been decided that in future members will receive state-ments as they become full with switch.

with entries.

This will result in a constant flow of statements which will permit the staff to check them more thoroughly before

All members will receive a statement on savings interest as at December 31 of each

Waterside Workers of Australia Credit Union Ltd newsprint 1972

Contents

Chair's Report	2
Our Executive Management Team	6
Celebrating 50 Years	7
Snapshot - Financial Year	8
Directors' Report	9
Financial Performance Disclosures	14
Directors' Declaration	16
Independent Auditor's Report	17
Corporate Governance Statement	20
Financials	
Statement of Comprehensive Income	24
Statement of Financial Position	25
Statement of Changes in Member Equity	26
Statement of Cash Flows	27
Notes to the Financial Statements	28



Chair's Report

When I reported to members in last year's Annual Report on the opportunities and challenges in the year ahead, who could have known of the devastating bushfires that would engulf large parts of the country and then the emergence of the world wide COVID-19 health emergency. COVID-19 has certainly changed the landscape right across the world with tens of millions of people infected and over a million lives lost. It has had a devastating impact upon many people in Australia and has ravaged the economy as we plunge into a deep recession with over a million people out of work.

Our thoughts are with the families of those who have lost loved ones and who are in poor health from the pandemic.

2020 has undoubtably presented many difficulties to our community and affected livelihoods throughout Australia and the world, but it is to the credit of the wider Australian community that we have had great success in containing this pandemic. Compared to many other countries, the loss of life and the economic impact has been smaller. The Australian community's response speaks to the tremendous social spirit that permeates society as it comes together to confront adversity.


It is in challenging times such as now, that the true worth of a Mutual Bank like ours comes to the fore. The Board and Management's focus has been solely to provide whatever support we can to our members during this period. The true value of banking with a Mutual Bank like ours is not just the

strength of the balance sheet or the products and services we provide, but rather how we respond when our members need us most.

The true value of banking with a Mutual Bank like ours is not just the strength of the balance sheet or the products and services we provide, but rather how we respond when our members need us most.

Early in the pandemic we recognised that many members were concerned about their future. Some were ill prepared for the challenges of an economy that was rapidly moving towards digital payments and many felt isolated from social and family support, particularly during the phases when States were in lockdown. So, in April, we implemented our Outreach Program where our staff have been contacting our members to see how they are coping financially, emotionally, and socially.

Starting with our senior and most vulnerable members, we have now called over 20,000 members and I am overwhelmed by the stories we hear from staff and the positive sentiment from members that a simple phone call can make.















- Melbourne branch staff
- 6. Sydney head office branch staff.
- Credit Union modernity.
- 9. 1000th member joining the Credit Union.





As the economy started shutting down, members lost jobs and income started to fall, and unlike the ASX listed banks which restricted assistance to only some loans and with strict conditions, we enacted our COVID Relief Program for all members, regardless of the type of loan they had.

No listed bank has a program as comprehensive or as tailored to the individual as Unity does. Our focus has always been and always will be, on putting you first, always.

This program was an enormous relief to members who faced an uncertain future and worried about their finances. At its height, we supported nearly 12% of our loans with repayment holidays and other measures to see members through the crisis and we are ready to provide additional support if it is needed.

We also saw a dramatic change in member preferences for how they do their banking with us and obtain our services. There was a significant uplift in electronic banking, which has been a trend in place for many years but accelerated during the

crisis as businesses preferred card-based payments and members visited branches less often. Members also shifted to using our Call Centre services more often and we responded by allocating more resources from our branches to handle the surge in member phone calls.

Many members who had never used these services before, used them for the first time and appreciated the convenience and ease of use.

Last year we announced the possibility of a merger with G&C Mutual Bank. In October 2019, both Boards decided not to proceed with the proposal at that time due to competing priorities and the need to focus on several major initiatives.

Our unwavering focus throughout the year has always been on our members and our local communities. We have always placed members interests first and whilst this may have had a detrimental effect on the bottom line in some instances, at the end of the day, members' wellbeing is our priority.

Celebrating 50 Years of supporting each other

It is this spirit of members supporting each other, working together for a common purpose that lead to the formation of this organisation 50 years ago. At 8.45am on 11 March 1970, approximately 2,000 waterside workers met in Sydney's Town Hall to discuss difficulties and inequities with obtaining banking services and loans from mainstream banks. With the philosophy of helping each other achieve their aspirations, they voted to form the Waterside Workers of Australia Credit Union.

What a daunting task to set up a Credit Union to look after the finances of each other. They may only have dreamed of how this initiative would go on to improve the lives of over 100,000 men, women and children who have been members since then.

They would be proud of the expansion of their Credit Union right across Australia, the development of new products and services over the years and the introduction of technology to make it easier for members to bank with us. But most importantly, we have never deviated from the core vision of the founders – looking after the lifelong financial prosperity, security, and dignity of our Members.

While COVID-19 may have upset our plans to celebrate this achievement, it has provided the backdrop to the tangible demonstration of why we exist.

How fitting that an organisation born out of adversity 50 years ago, has had the opportunity to demonstrate that it remains true to the original ideals in today's climate.

Board

Your Board continues to oversee the governance of the Bank and make decisions which are in the long-term interests of members. The legacy of our founders permeates the organisation as the Board carries out its responsibilities to position the Bank for a bright future. I am proud to be the Chair of this

hard working group who exercise their judgement, skills and specialist knowledge to ensure that the Bank will continue to safeguard the savings of members and provide the mutual support that every member deserves, today and for the next 50 years.

During the year, we reduced our Director numbers by a further 2 with the retirements of Marc Worner and Ray Shina. Both of these directors have served on the Board since the mergers with Gosford City Credit Union and Shell Employees Credit Union several years ago and have provided valuable advice and guidance to my fellow Directors and Management and we thank them for their service and wish them well.

This year we also farewelled our long serving Returning Officer, Bill Giddins. The role of the Returning Officer is vital to the proper governance of any organisation and Bill strenuously and meticulously oversaw the operation of our Annual General Meeting voting items, Director elections and voting procedures. Bill has decided to retire and will hopefully have a long, rewarding, and enjoyable retirement for many years to come.

Our new Returning Officer, Neil Swanson, has been appointed and I am confident he will fulfill the role to the same high standards.

Outlook

The past month has seen improvements in the health situation, economic activity has picked up and we are seeing some more demand for our services, but next year may be a little more challenging for our members. However, we are ready, able, and most importantly – willing - to assist you getting through this difficult period and helping you achieve your aspirations and support your dreams.

Mick Doleman Chair









Recognition

This year saw our longest serving Chief Executive Officer, Mark Genovese announce his departure from the Bank.

Mark joined us some 17 years ago and has had the most profound impact on transforming the services provided to members, the introduction of modern digital banking systems and expansion into new markets and mergers with trusted partners. He oversaw the growth of the business from one with assets of \$113m, to over \$1,344m and membership grow from 7,000 to over 40,000 today. Importantly, the relationships we have with our members, the focus from our staff and the commitment to putting the interests of our members first, has been unwavering.

His leadership within the bank and contribution to the advancement of member owned banking across the Credit Union and Mutual Banking industry has been tremendous and will surely be missed. On behalf of the Board we wish him well in his new challenge outside the Mutual Banking industry.

Following Mark's announcement the Board appointed Danny Pavisic as Chief Executive Officer and we welcome him to his new role. Many of you will already know Danny as he has served in various positions for the past 16 years including as the Deputy CEO since 2010.

A special recognition to our staff who have again risen to the challenge. We have the most dedicated, compassionate, and professional staff in the land. While they were never immune to the concerns, fears, and uncertainty that all Australians faced during the year, they have demonstrated extraordinary resilience in providing uninterrupted services throughout the period in assisting members however they could.

This is a wonderful group of people who are 100% committed to our vision and who are dedicated to looking after the best interests of our members. I thank them for their enthusiasm, positivity and adaptability which are testament to the strength of their character and our culture.

Our partnerships with our trade unions, the industry superannuation funds, local councils and community organisations are vital to our success. The collaboration that exists between our partners, the support, insights, and advice they provide is the real difference to our ongoing success. Thank you for your ideas, time and energy and we look forward to strengthening these bonds so that we can provide benefits for our mutual members.

Our Executive Management Team



Danny Pavisic

Chief Executive Officer Commenced 27 April 2020



Adrian Finch

General Manager. Treasury & Strategic **Projects**



David Gilbert

General Manager, Sales & Service



Felicity King

Executive Manager, Credit & Process



Richard McMartin

Chief Risk



Kyri Karagiannis

Chief Financial Officer



David Wilcox

Chief Information



Darren Hooper

General Manager, Central Coast Unity Bank



Steve Vassallo

General Manager, Bankstown City Unity Bank



Graham Burt


Executive Manager, Operations



Celebrating 50 Years of Commitment to our **Members**

Our organisation originally started in 1970 as Waterside Workers' of Australia Credit Union when over two thousand passionate and hard working waterside workers got together and decided to form a mutual financial institution for the benefit of all maritime workers and their families.

50 years, 8 mergers and 3 name changes later, we have grown to become a strong mutual financial institution. Times may have changed but our spirit and soul stays the same - putting our Members first and foremost, always.





















Snapshot

2019/2020 Financial Year





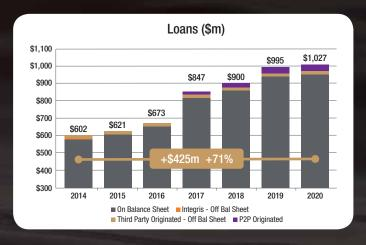


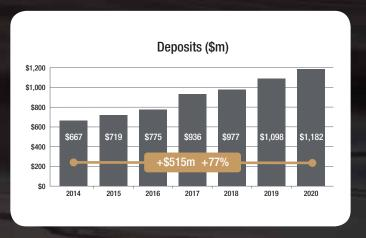


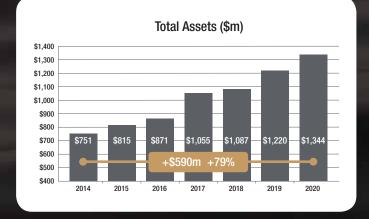


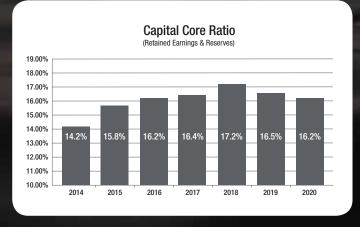












Directors' Report

Your Directors present their report on Unity Bank Limited (the Company) and its controlled entities (the Group), together with the Financial Statements for the financial year ended 30 June 2020. The Bank is a company registered under the Corporations Act 2001.

Information on Directors

The names of the directors in office at any time during or since the end of the year are:



MICHAEL DOLEMAN

Chair

Experience: Chair, Unity Bank since 2010

Director of Unity Bank since 1999

Former Director, Australian Diver Accreditation Scheme

Director, Maritime Super SUA Official 1984 - 1993

Former Director, Seacare Authority

Former Director Transport & Logistics Industry Council

Former Deputy National Secretary of MUA

Chair, Melbourne Seafarers Centre

Committees: Member, Audit Committee

Member, Risk Committee

Chair, Remuneration Committee

Chair, Director Nominations Committee Chair, Corporate Governance Committee



MARK WATSON

Director

Experience: Director of Unity Bank since September 2012

Director of Mine Super Services Pty Ltd

(formerly Auscoal Services Pty Ltd) since July 2013

CFO, CFMEU Mining & Energy National

Office since March 2005

Qualifications: **Bachelor of Commerce**

Member, Institute of CAANZ

Graduate, Australian Institute of Company Directors

Committees: Chair, Audit Committee

Member, Risk Committee

Member, Remuneration Committee

Directors' Report



DARREN GOSSLING

Director

Experience: Director of Unity Bank since June 2017

Former Deputy Chair of Bankstown City Credit Union Ltd

Former Director of Bankstown City Credit Union Ltd 2001 - 2017 Former Chair, Risk Committee Bankstown City Credit Union Managing Partner and Director Rohling International Pty Ltd.

Qualifications: MBA - Marketing & Global Strategy

Bachelor of Engineering - Computer Systems

and Telecommunications

Graduate, Australia Institute of Company Directors

Committees: Chair, Risk Committee

Member, Remuneration Committee



RAAD RICHARDS

Director

Experience: Director of Unity Bank since June 2017

> Former Chair of Bankstown City Credit Union Ltd 2010 - 2017 Former Deputy Chair of Bankstown City Credit Union Ltd

2003 - 2010

Former Director of Bankstown City Credit Union Ltd 2000 - 2017

Chairman, Creating Links Community Services Ltd.

Chairman, Leigh Place Aged Care Ltd.

Board Member, Meaningful Ageing Australia

Qualifications: Graduate Diploma HR and IR

Bachelor of Business

MHP, AFCHSE, AAIM, MAICD Master of Health Planning (MHP)

Committees: Member, Audit Committee

Member, Remuneration Committee



MICH-ELLE MYERS

Director

Experience: Director of Unity Bank since November 2013

Vice President, Australian Labor Party

Elected member of MUA National Council 2015 Rank and File Member of the MUA since 1999

National Officer of the MUA since 2009

Committees: Chair, Marketing Committee

> Member, Director Nominations Committee Member, Corporate Governance Committee



GRAHAME KELLY

Director

Experience: Director of Unity Bank since January 2018

> General Secretary with the Construction Forestry Mining and Energy Union (CFMEU), Mining and Energy Division since 2017 Chair of Auscoal Superannuation Pty Ltd, as trustee for the Mine Super Fund since January 2015 and Director since 2006 Director of Mine Super Services Pty Ltd (formerly AUSCOAL

Services Pty Ltd) since October 2006

Director of the Coal Long Service Leave Funding

Corporation since 2018

Committees: Member, Director Nominations Committee

Member, Corporate Governance Committee

Member, Marketing Committee



GARRY KEANE

Director

Director of Unity Bank since July 2011 **Experience:**

Former Rank & File Member of Waterside Workers Federation

1974 - 1993

Former Rank & File Member of Maritime Union of Australia 1993 - 2007 Former Honorary Deputy Branch Secretary NSW Branch MUA 1998 - 2007

Former Southern NSW MUA Branch Secretary 2007 - 2019 Former MUA Deputy National Presiding Officer 2015 - 2019

Committees: Member, Risk Committee

> Member, Corporate Governance Committee Member, Director Nominations Committee

Member, Marketing Committee

Directors' Report



MARC WORNER

Director

Experience: Director of Unity Bank 2010 - 2019

Former Director, Gosford City Credit Union 2009 - 2010

Former Chair, Gosford City Credit Union 2010

Former Director, Landscape Contractors Assoc NSW/ACT 2009 - 2010 Former National President Aust Institute of Horticulture 2006 - 2008 Former NSW State President Aust Institute of Horticulture 2005 - 2006

Former Member, Green Industry Rep., Technical Comm.,

NSW Environmental Trust 2011 - 2019

Former Chair, Central Coast Community College 2016 - 2018

Small Business Owner since 1991

Qualifications: Bachelor Economics

> Post Grad Cert Bank & Finance Diploma Horticulture (Lscape Design)

Diploma Marketing

Diploma, Australian Institute of Company Directors

Fellow AICD, Fellow AMI

Committees: Member, Corporate Governance Committee

Member, Director Nominations Committee

Member, Risk Committee



RAY SHINA

Director

Experience: Director of Unity Bank 2016 - 2020

> Former Director, Shell Employees' Credit Union Ltd 1996 - 2016 Former Chair, Shell Employees' Credit Union Ltd 2008 - 2016 Former Director BOC Superannuation Pty Ltd 2010 - 2016

Qualifications: Bachelor of Commerce - Accounting & Business Law

Associate Diploma of Business, Accounting

Diploma of Project Management Member AICD, Member AMI

Committees: Member, Audit Committee

Directors' Report

Company Secretary

The name of the Company Secretary in office at the end of the year is:

Name Danny Pavisic, CEO

Qualifications MBA-MGSM, DIP Business - Accounting

Experience 39 years management experience in the Financial Services Industry

Directors' Meeting Attendances

Director	Во	ard	Au	dit	Ris	sk	Corporate G	overnance
	Н	Α	Н	Α	Н	Α	Н	Α
Michael Doleman	10	10	8	7	6	6	1	1
Mark Watson	10	10	8	8	6	6		
Darren Gossling	10	10			6	6		
Raad Richards	10	8	8	8				
Mich-Elle Myers	10	9					1	1
Grahame Kelly	10	10						
Garry Keane	10	9			2	1	1	1
Marc Worner ¹	4	4			4	4	1	1
Ray Shina ²	7	7	7	7				

H = Meeting held in the period of Appointment A = Attended

- 1 Mr Marc Worners' term ended in November 2019.
- 2 Mr Ray Shinas' term ended in April 2020.

Directors' Benefits

No Director has received or become entitled to receive during, or since the end of the financial year, a benefit because of a contract made by the Bank, controlled Bank, or a related body corporate with a Director, a firm of which a Director is a member or a Bank in which a Director has a substantial financial interest, other than that disclosed in note 38 of the financial report.

Indemnifying Officer or Auditor

Insurance premiums have been paid to insure each of the Directors and officers of the Bank against any costs and expenses incurred by them in defending any legal proceeding arising out of their conduct while acting in their capacity as an officer of the Bank. In accordance with normal commercial practice disclosure of the premium amount and the nature of the insured liabilities is prohibited by a confidentiality clause in the contract. No insurance cover has been provided for the benefit of the auditors of Unity Bank Limited.

Financial Performance Disclosures

Principal Activities

The principal activities of the Bank during the year were the provision of retail financial services to members in the form of taking deposits and giving financial accommodation as prescribed by the Constitution.

No significant changes in the nature of these activities occurred during the year.

Operating Results

The net profit of Unity Bank Limited for the year after providing for income tax was \$2,223,407 [2019: \$4,250,473].

Dividends

No dividends have been paid or declared on member shares since the end of the financial year and no dividends have been recommended or provided for by the Directors of the Bank.

Review of operations

The results of the Bank's operations from its activities of providing financial services to its members did not change significantly from those of the previous year.

Significant changes in state of affairs

During the year the Bank agreed not to proceed with a proposed merger with G&C Mutual Bank Limited.

The Bank, in line with other institutions across the globe is managing its response to the Covid-19 Global Pandemic in a number of ways. The core focus of the Bank is to ensure Member assistance and staff safety.

There were no other significant changes in the state of the affairs of Unity Bank Limited during the year.

Events occurring after the end of the reporting date

There are no other matters or circumstances that have arisen since the end of the financial year which significantly affected or may significantly affect the operations, or state of affairs of Unity Bank Limited in subsequent financial years.

Likely developments, business strategies and prospects

No other matter, circumstance or likely development in the operations has arisen since the end of the financial year that has significantly affected or may significantly affect:

- (i) The operations of Unity Bank Limited;
- (ii) The results of those operations; or
- (iii) The state of affairs of Unity Bank Limited

In the financial years subsequent to this financial year.

Environmental legislation

The Bank is not subject to any particular or significant environmental regulations under a law of the Commonwealth or of a State or Territory in Australia.

Financial Performance Disclosures

Auditors' Independence

The auditors have provided the declaration of independence to the board as prescribed by the Corporations Act 2001 as set out on page 17 and forms part of this report.

Proceedings on behalf of the Company

No person has applied to the Court under section 237 of the Corporations Act 2001 for leave to bring proceedings on behalf of the Company, or to intervene in any proceedings to which the Company is a party, for the purpose of taking responsibility on behalf of the Company for all or part of those proceedings.

Regulatory Disclosures

The disclosures required by Prudential Standard APS 330 Public Disclosure (namely the Common disclosure in Attachment A and the Regulatory Capital reconciliation) may be seen on the website at www.unitybank.com.au.

Rounding

The Bank is a type of Company referred to in ASIC Corporations (Rounding in Financial/Directors' reports) Instrument 2016/191 and therefore the amounts contained in this report and in the financial report have been rounded to the nearest \$1,000, or in certain cases, to the nearest dollar.

This report is made in accordance with a resolution of the Board of Directors and is signed for and on behalf of the Directors by:

Mr M Doleman Chair

Mr M Watson Chair, Audit Committee

Signed and dated this 26th day of August 2020.

Directors' Declaration

In the opinion of the Directors of Unity Bank Limited:

- The financial statements and notes of Unity Bank Limited are in accordance with the a. Corporations Act 2001, including:
 - i. Giving a true and fair view of its financial position as at 30 June 2020 and of its performance for the financial year ended on that date; and
 - Complying with Australian Accounting Standards (including the Australian ii. Accounting Interpretations) and the Corporations Regulations 2001; and
- There are reasonable grounds to believe that Unity Bank Limited will be able to pay its debts as and when they become due and payable.
- The financial statements comply with International Financial Reporting Standards as stated in Note 5.

Signed in accordance with a resolution of the Directors.

Director

Mr M Doleman Chair

Dated this 26th day of August 2020.

Independent Auditor's Report



Collins Square, Tower 5 727 Collins Street Melbourne VIC 3008

Correspondence to: GPO Box 4736 Melbourne VIC 3001

T+61 3 8320 2222 F +61 3 8320 2200 Einfo.vic@au.gt.com W www.grantthornton.com.au

Auditor's Independence Declaration

To the Directors of Unity Bank Limited

In accordance with the requirements of section 307C of the Corporations Act 2001, as lead auditor for the audit of Unity Bank Limited for the year ended 30 June 2020, I declare that, to the best of my knowledge and belief, there have been:

- no contraventions of the auditor independence requirements of the Corporations Act 2001 in relation to the audit; and
- no contraventions of any applicable code of professional conduct in relation to the audit

Grant Thornton Audit Pty Ltd **Chartered Accountants**

Grant Thornston

Looven Leannoll

Darren Scammell Partner - Audit & Assurance

Melbourne, 26 August 2020

Grant Thornton Audit Pty Ltd ACN 130 913 594 a subsidiary or related entity of Grant Thornton Australia Ltd ABN 41 127 556 389 www.grantthornton.com.au

'Grant Thornton' refers to the brand under which the Grant Thornton member firms provide assurance, tax and advisory services to their clients and/or refers to one or more member firms, as the context requires. Grant Thornton Australia Ltd is a member firm of Grant Thornton International Ltd (GTIL). GTIL and the member firms are not a worldwide partnership. GTIL and each member firm is a separate legal entity. Services are delivered by the member firms. GTIL does not provide services to clients. GTIL and its member firms are not agents of, and do not obligate one another and are not liable for one another's acts or omissions. In the Australian context only, the use of the term 'Grant Thomton' may refer to Grant Thornton Australia Limited ABN 41 127 556 389 and its Australian subsidiaries and related entities. GTIL is not an Australian related entity to Grant Thornton Australia Limited.

Liability limited by a scheme approved under Professional Standards Legislation.

Independent Auditor's Report



Collins Square, Tower 5 727 Collins Street Melbourne Victoria 3008

Correspondence to: GPO Box 4736 Melbourne Victoria 3001

T +61 3 8320 2222 F +61 3 8320 2220 Einfo.vic@au.gt.com W www.grantthornton.com.au

Independent Auditor's Report

To the Members of Unity Bank Limited

Report on the audit of the financial report

Opinion

We have audited the financial report of Unity Bank Limited (the Company), which comprises the statement of financial position as at 30 June 2020, the statement of profit or loss and other comprehensive income, statement of changes in member equity and statement of cash flows for the year then ended, and notes to the financial statements, including a summary of significant accounting policies, and the Directors' declaration.

In our opinion, the accompanying financial report of the Company is in accordance with the Corporations Act 2001, including:

- a giving a true and fair view of the Company's financial position as at 30 June 2020 and of its performance for the year ended on that date; and
- b complying with Australian Accounting Standards and the Corporations Regulations 2001.

Basis for opinion

We conducted our audit in accordance with Australian Auditing Standards. Our responsibilities under those standards are further described in the Auditor's Responsibilities for the Audit of the Financial Report section of our report. We are independent of the Company in accordance with the Corporations Act 2001 and the ethical requirements of the Accounting Professional and Ethical Standards Board's APES 110 Code of Ethics for Professional Accountants (the Code) that are relevant to our audit of the financial report in Australia. We have also fulfilled our other ethical responsibilities in accordance with the Code.

We believe that the audit evidence we have obtained is sufficient and appropriate to provide a basis for our opinion.

Information other than the financial report and auditor's report thereon

The Directors are responsible for the other information. The other information comprises the information included in the Company's annual report for the year ended 30 June 2020, but does not include the financial report and our auditor's report thereon.

Our opinion on the financial report does not cover the other information and accordingly we do not express any form of assurance conclusion thereon.

Grant Thornton Audit Pty Ltd ACN 130 913 594 a subsidiary or related entity of Grant Thornton Australia Ltd ABN 41 127 556 389

www.grantthornton.com.au

'Grant Thornton' refers to the brand under which the Grant Thornton member firms provide assurance, tax and advisory services to their clients and/or refers to one or more member firms, as the context requires. Grant Thornton Australia Ltd is a member firm of Grant Thornton International Ltd (GTIL). GTIL and the member firms are not a worldwide partnership. GTIL and each member firm is a separate legal entity. Services are delivered by the member firms. GTIL does not provide services to clients. GTIL and its member firms are not agents of, and do not obligate one another and are not liable for one another's acts or omissions. In the Australian context only, the use of the term 'Grant Thomton' may refer to Grant Thornton Australia Limited ABN 41 127 556 389 and its Australian subsidiaries and related entities. GTIL is not an Australian related entity to

Liability limited by a scheme approved under Professional Standards Legislation.

Independent Auditor's Report



In connection with our audit of the financial report, our responsibility is to read the other information and, in doing so, consider whether the other information is materially inconsistent with the financial report or our knowledge obtained in the audit or otherwise appears to be materially misstated.

If, based on the work we have performed, we conclude that there is a material misstatement of this other information, we are required to report that fact. We have nothing to report in this regard.

Responsibilities of the Directors' for the financial report

The Directors of the Company are responsible for the preparation of the financial report that gives a true and fair view in accordance with Australian Accounting Standards and the Corporations Act 2001. The Directors' responsibility also includes such internal control as the Directors determine is necessary to enable the preparation of the financial report that gives a true and fair view and is free from material misstatement, whether due to fraud or error.

In preparing the financial report, the Directors are responsible for assessing the Company's ability to continue as a going concern, disclosing, as applicable, matters related to going concern and using the going concern basis of accounting unless the Directors either intend to liquidate the Company or to cease operations, or have no realistic alternative but to do so.

Auditor's responsibilities for the audit of the financial report

Our objectives are to obtain reasonable assurance about whether the financial report as a whole is free from material misstatement, whether due to fraud or error, and to issue an auditor's report that includes our opinion. Reasonable assurance is a high level of assurance, but is not a guarantee that an audit conducted in accordance with the Australian Auditing Standards will always detect a material misstatement when it exists. Misstatements can arise from fraud or error and are considered material if, individually or in the aggregate, they could reasonably be expected to influence the economic decisions of users taken on the basis of this financial report.

A further description of our responsibilities for the audit of the financial report is located at the Auditing and Assurance Standards Board website at: http://www.auasb.gov.au/auditors_responsibilities/ar4.pdf. This description forms part of our auditor's report.

Grant Thornton Audit Pty Ltd **Chartered Accountants**

Grant Thornson

Darren Scammell

Partner - Audit & Assurance

Melbourne, 26 August 2020

The Board of Unity Bank is responsible for the corporate governance of the Bank. This statement generally describes the practices and processes adopted by the Board to ensure sound management of the Bank within the legal framework under which we operate.

Composition of the Board

To enable the Board to undertake all of its functions, it is necessary to have a well structured Board. Unity Bank's Constitution permits the Bank to determine the number of elected and appointed Directors. Unity Bank currently has five (5) elected Directors and two (2) appointed Directors.

Role of the Board

The Board's primary role is to enhance and protect long-term member value. To fulfill this role, the Board has extensive business acumen and a close association and deep understanding of the unique characteristics of the industries and communities in which it operates. This allows the Board to bring accountability and judgment to its deliberations thus ensuring optimal benefits are passed on to its members and employees. In particular the Board:

- Provides strategic direction
- · Provides leadership in terms of corporate governance
- Reports to members and ensures all regulatory requirements are met
- Oversees the financial performance and monitors its business affairs on behalf of members
- · Develops, reviews, monitors and ensures the effectiveness of the Risk Management Framework and Compliance systems in order to identify and manage significant business risk
- Appoints the Chief Executive Officer
- Monitors performance and approves the remuneration of the Chief Executive Officer
- Ensures that the Bank's business is conducted ethically and transparently.

Responsibility for the day to day activities of the Bank is delegated to the Chief Executive Officer.

Director Independence

As required by APRA's Governance Standard (CPS 510) and the Bank's own Governance Policy, the Board has conducted its annual review of the Board's composition and succession arrangements. As part of that review, the Board assessed each Director's independence by reference to the requirements and guidelines set out in CPS 510 and the 2019 Australian Stock Exchange (ASX) Corporate Governance Council's Corporate Governance Principles and Recommendations fourth edition.

Although the Board assessed Directors against each of the 6 ASX independence factors the Board paid particular regard to the threshold independence test set out in paragraph 23 in CPS 510. That is, the Board resolved that it would only determine Directors to be 'Independent' upon being absolutely satisfied that they were: "... free from any business or other association...that could materially interfere with the exercise of their independent judgment".

All the current Directors of the Bank have been assessed as independent Directors. In reaching that determination, the Board has taken into account (in addition to the matters set out below) the intent of each principle by reference to the broader context and arguments contained in the full ASX Council report.

The Board took into account whether each Director:

- is, or has been, employed in an executive capacity by the entity or any of its child entities and there has not been a period of at least three years between ceasing such employment and serving on the board;
- receives performance-based remuneration (including options or performance rights) from, or participates in an employee incentive scheme of, the entity;
- is, or has been within the last three years, in a material business relationship (eg as a supplier, professional adviser, consultant or customer) with the entity or any of its child entities, or is an officer of, or otherwise associated with, someone with such a relationship;
- is, represents, or is or has been within the last three years an officer or employee of, or professional adviser to, a substantial holder;
- has close personal ties with any person who falls within any of the categories described above;
- has been a director of the entity for such a period that their independence from management and substantial holders may have been compromised.

The Bank does not consider that term of service on the Board is a factor affecting a Director's ability to act in the best interests of the Bank. Independence is judged against the ability, integrity and willingness of the Director to act.

A number of Directors are Officers or Directors of the superannuation funds Maritime Super Pty Limited or Auscoal Superannuation Pty Ltd, Trustee for Mine Super and unions (MUA and CFMMEU) which serve the maritime and mining industries or Carrington Centennial Care. These associations are detailed under Information on Directors.

In assessing these relationships, the Board considered the nature of the customer relationships between the relevant organisations and the Bank, the 'materiality' of any relationship and the nature of each Director's personal role and position in those organisations, both generally and with specific regard to matters relating to the customer relationships between those organisations and the Bank.

By adopting this dual perspective, the Board's broad aim was to determine whether or not any current Directors have (or could reasonably be perceived to have) a conflict of interest due to their relationships with certain customers of the Bank. More specifically, the Board sought to determine whether the concurrent existence of the applicable 'customer' and personal relationships were of a kind that could materially interfere with the relevant Directors exercising their independent judgment when fulfilling their roles on the Board.

The Board determined that it does not consider it would be appropriate for it to conclude (as a necessary consequence of those customer relationships) that these Directors should be regarded as non-independent.

Conflicts of Interest

In accordance with the Corporations Act 2001 and the Board Charter, Directors must keep the Board informed of any interests which potentially conflict with the interests of the Bank. The Board has developed guidelines to assist Directors in disclosing potential conflicts of interest. Directors' disclosures are formally updated monthly. Transactions between Directors and the Bank are subject to the same terms and conditions that apply to members.

Board Performance Assessment

The Board is committed to continual improvement and has established an evaluation process for each individual Director and the Board as a whole. The Board has assessed the skills of individual Directors against those it considers the Board as a whole should possess. It has identified a number of required and desired skill sets which it is addressing through a measured approach to Director renewal and the addition of Board Appointed Directors.

Risk Management

The recognition and management of risk is a critical function within the Bank. During the course of the year, the Board has further developed and enhanced its comprehensive Risk Management Framework (RMF). The RMF consists of committee structures, policies, risk tolerances, processes, internal controls, external review and training to manage:

- Strategic Risk
- Capital & Liquidity Risks
- Market Risk
- Regulatory Risk
- Operational Risk
- Reputational Risk
- Credit Risk
- Emerging Risks

The RMF will be further enhanced and maintained on an ongoing basis.

Internal Audit

Internal audit services are provided by Unity Bank's Internal Audit department. Internal Audit provides independent and objective assurance to management and the Board to assist the Board in determining whether the Bank's network of risk management, control, and governance processes, as designed and represented by management, are adequate and functioning in a proper and effective manner.

Board Committees

To assist in the execution of its responsibilities, the Board has established a number of committees each with their own Terms of Reference which are reviewed annually. Details of the Committees in place are contained below.

Audit Committee

Key responsibilities include:

- Overseeing and examining the internal and external audit process and reports
- Approval and monitoring of the internal audit program
- Reviewing the draft annual financial report and audit and making recommendations to the Board for approval of the annual report
- Making recommendations on the appointment and monitoring the effectiveness and independence of the external auditor
- Oversight of APRA statutory reporting requirements.

Risk Committee

Key responsibilities include:

- Approving principles, policies, strategies, processes and control frameworks for the management of risk including the risk management framework;
- Advising the Board on current and future risks;
- Setting and monitoring risk culture;
- Determining policies that ensure the strategy is adhered to; and
- Monitoring adherence to those policies.

Director Nominations Committee

The purpose of the Director Nominations Committee is to assess all Directors, including existing Directors, prior to their appointment or election. This is in accordance with the Board's Fit and Proper Policy and APRA's Fit and Proper Prudential Standard and APRA's Banking Executive Accountability Regime (BEAR).

The Committee also assesses all senior managers against the Fit and Proper Policy of the Bank except for the CEO who is assessed by the Board.

Remuneration Committee

The Remuneration Committee sets the parameters for the remuneration of directors and the Chief Executive Officer whilst recognising the Unity Bank Constitution and its Governance policy. It proposes to the Board remuneration for directors and the Chief Executive Officer in line with the Bank's strategic plan, budget and succession plans.

Marketing Committee

The Marketing Committee assists with developing strategies and plans to identify benefits and products that enhance the Bank and lead to overall growth in membership.

Corporate Governance Committee

The primary objective of the Corporate Governance Committee is to assist the Board in promoting and implementing improved governance practices.

The Committee's key responsibilities are to:

- Monitor corporate governance developments and bring to the Board's attention matters of importance and recommendations for improvement;
- Review and recommend amendments to the guidelines for Directors and monitor compliance;
- Review and recommend to the Board this Corporate Governance Statement for inclusion in the Annual Report.
- Recommend policies and guidelines for matters of governance generally, including the process of disclosure of information from the Board to members;
- Review and recommend preferred attributes for the nomination of potential Board appointed directors; and
- Develop and oversee a director educational programme.

CONSOLIDATED STATEMENT OF PROFIT OR LOSS AND OTHER COMPREHENSIVE INCOME FOR THE YEAR ENDED 30 JUNE 2020

	Note	2020 \$'000	2019 \$'000
Interest income	6(a)	46,807	49,629
Interest expense	6(c)	14,130	17,318
Net interest income		32,677	32,311
Fees and commissions	6(b)	4,706	4,907
Other Income	6(b)	751	785
Total income	-	38,134	38,003
Non-interest expenses			
Fee and commission expenses		1,219	1,415
Impairment losses/(reversal) on equity investments	6(d)	-	(50)
Impairment losses on loans receivable from members	6(d)	1,618	571
Impairment losses on loans to non members	6(d)	972	847
General administration			
- Employees compensation and benefits		17,452	16,027
- Depreciation and amortisation	6(e)	2,475	1,699
- Information technology		3,163	2,893
- Office occupancy		950	1,777
- Other administration		2,498	2,430
Other operating expenses	_	4,752	4,485
Total non interest expenses	-	35,099	32,094
Profit before income tax	-	3,035	5,909
Income tax expense	7	812	1,659
Profit after income tax	=	2,223	4,250
Other comprehensive income, net of income tax Items that will not be reclassified subsequently to profit and loss Movement in reserve for equity instruments at FVOCI			
Net change in fair value		202	1,811
Income tax relating to other comprehensive income		61	543
Total FVOCI OCI, net of income tax	- -	141	1,268
Movement in reserve for land and buildings Net change in fair value		4,044	_
Income tax relating to other comprehensive income		1,213	-
Total Revaluation OCI, net of income tax	-	2,831	-
Total other comprehensive income, net of income tax	-	2,972	1,268
Total comprehensive income for the period	-	5,195	5,518

CONSOLIDATED STATEMENT OF FINANCIAL POSITION FOR THE YEAR ENDED 30 JUNE 2020

	Note	2020 \$'000	2019 \$'000
ASSETS			
Cash	8	26,029	20,231
Liquid investments	13	274,451	195,047
Receivables	10	1,222	1,212
Other assets	9	917	1,050
Loans	11 & 12	1,015,121	984,044
Equity investments	13	6,677	6,475
Property, plant and equipment	14	15,053	11,948
Deferred tax asset	15	2,287	1,838
Intangible assets	16	639	490
Right-of-use assets	17	1,798	-
Total Assets		1,344,194	1,222,335
LIABILITIES			
Deposits from other financial institutions	19	20,000	25,000
Deposits from members	20	1,162,652	1,073,067
Creditor accruals and settlement accounts	21	8,102	9,412
Taxation liabilities	22	225	663
Provisions	23	4,127	3,781
Lease liability	18	1,783	-
Deferred tax liabilities	24	1,831	557
Long term borrowings	25	30,424	-
Total Liabilities		1,229,144	1,112,480
NET ASSETS		115,050	109,855
		,,	
MEMBERS' EQUITY			
Capital reserve account	26	692	669
Asset revaluation reserve	27	6,884	4,053
General reserve for credit losses	28	2,779	2,779
FVOCI reserve	29	1,409	1,268
General reserve		2,779	2,779
Retained earnings		100,507	98,307
Total Members Equity		115,050	109,855

CONSOLIDATED STATEMENT OF CHANGES IN MEMBER EQUITY FOR THE YEAR ENDED 30 JUNE 2020

		Capital Reserve	Asset Revaluation Reserve	Reserve for Credit Losses	General Reserve	Retained Earnings	FVOCI Reserve	Total Members' Equity
	_	\$'000	\$'000	\$'000	\$'000	\$'000	\$'000	\$'000
	Note	(26)	(27)	(28)			(29)	
Balance at 1 July 2018		615	4,053	2,663	2,779	90,634	-	100,744
Changes on initial adoption of AASB 9						(232)	1,268	1,036
Adjusted balance as at 1 July 2019		615	4,053	2,663	2,779	90,402	1,268	101,780
Profit for the year		-	-	-	-	4,250	-	4,250
Transfer to capital account		30	-	-	-	(30)	-	-
on redemption of shares								
Transfer of Business - Central Coast CU		24	-	116	-	3,685	-	3,825
Total at 30 June 2019		669	4,053	2,779	2,779	98,307	1,268	109,855
Total at 50 dulle 2019	_	003	4,033	2,113	2,113	30,307	1,200	103,033
Balance as at 1 July 2019		669	4,053	2,779	2,779	98,307	1,268	109,855
Profit for the year		-	-	-	-	2,223	-	2,223
Other Comprehensive Income		-	2,831	-	-	-	141	2,972
Transfer to capital account		23	-	-	-	(23)	-	-
on redemption of shares								
Total at 30 June 2020	_	692	6,884	2,779	2,779	100,507	1,409	115,050

CONSOLIDATED STATEMENT OF CASH FLOWS FOR THE YEAR ENDED 30 JUNE 2020

OPERATING ACTIVITIES	Note	2020 \$'000	2019 \$'000
Cash Inflows Interest received Fees and commissions Dividends Other income		46,926 4,590 234 512	49,691 4,925 316 624
Cash Outflows Interest paid Suppliers and employees Income taxes paid Net cash from revenue activities	42(b)	(15,649) (30,219) (1,699) 4,695	(16,772) (28,820) (277) 9,687
Inflows/(outflows) from other operating activities			
Member loans (net movement) Member deposits and shares (net movement) Receivables from other financial institutions (net movement)		(33,058) 84,677 (79,404)	(58,212) 83,565 (20,089)
Net cash from operating activities		(23,090)	14,951
INVESTING ACTIVITIES			
Inflows Proceeds on sale of property, plant and equipment Net Cash received on Transfer of Engagements		144 -	229 3,895
Less: Outflows Loan Funding to SocietyOne & RateSetter Purchase on investments in shares Purchase of property, plant and equipment Purchase of intangible assets Net cash from investing activities		(608) - (571) (497) (1,532)	(10,827) (668) (2,300) (336) (10,007)
FINANCING ACTIVITIES			
Inflows/(Outflows) Increase in borrowings (net movement) Net cash from financing activities		30,420 30,420	<u>-</u>
Total net cash increase		5,798	4,944
Cash at beginning of year		20,231	15,287
Cash at end of year	8 & 42(a)	26,029	20,231

NOTES TO THE FINANCIAL STATEMENTS

1. General information and statement of compliance

This financial report is prepared for Unity Bank Limited and controlled entities ('the Group'), for the year ended the 30th June 2020. The consolidated general purpose financial statements of the Group have been prepared in accordance with the requirements of the *Corporations Act 2001*, Australian Accounting Standards and other authoritative pronouncements of the Australian Accounting Standards Board (AASB). Compliance with Australian Accounting Standards ensures compliance with the *International Financial Reporting Standards* (IFRSs) as issued by the International Accounting Standards Board (IASB). Unity Bank Limited is a for-profit entity for the purpose of preparing the financial statements.

Unity Bank Limited is a Public Company incorporated and domiciled in Australia. The address of its registered office and its principal place of business is:

L7, 215 - 217 Clarence Street Sydney NSW 2000

The financial report is presented in Australian dollars.

2. Basis of Measurement

The financial statements have been prepared on an accruals basis, and are based on historical costs, modified by the revaluation of selected non-current assets and financial instruments for which the fair value basis of accounting has been applied. The accounting policies are consistent with the prior year unless otherwise stated.

3. REPO Securitisation Trust consolidation

The Bank has initiated the creation of a trust which holds rights to a portfolio of mortgage secured loans to enable the Bank to secure funds from the Reserve Bank of Australia if required to meet emergency liquidity requirements.

The Bank continues to manage these loans and receives all residual benefits from the trust and bears all the losses should they arise. Accordingly:

- a. The trust meets the definition of a controlled entity; and
- b. As prescribed under the accounting standards, since the Bank has not transferred all risks and rewards to the trust, the assigned loans are retained on the books of the Bank and are not de-recognised.

The Bank has elected to present one set of financial statements to represent both the Bank as an individual entity and consolidated entity on the basis that the impact of consolidation is not material to the entity.

4. Changes in significant accounting policies

New standards applicable for the current year

The Bank has applied the following standards and amendments for the first time for their annual reporting period commencing 1 July 2019:

- AASB 16 Leases
- AASB116 Property, Plant and Equipment Fair Value
- Interpretation 23 *Uncertainty over Income Tax Treatments*.

AASB 16 Leases

The standard replaces AASB 117 *Leases* and has for lessees removed the current distinction between operating and finance leases. The standard requires recognition of an asset (the right to use the leased item) and a financial liability to pay rentals for virtually all lease contracts. An optional exemption exists for short-term and low-value leases.

The new standard has been applied as at 1 July 2019 using the retrospective approach but has not restated comparatives for the 2019 reporting period, as permitted under the specific transition provisions in the standard. The reclassifications and the adjustments arising from the new leasing rules are therefore recognised in the opening balance sheet on 1 July 2019. The new accounting policies are disclosed below.

The Bank has elected to apply the practical expedient to grandfather the assessment of which transactions are leases. As such the Bank has relied on its assessment made applying AASB 117 and Interpretation 4 determining whether an arrangement contains a Lease for contracts entered into before the transition date and has applied AASB 16 to those contracts. Contracts not previously identified as leases under AASB 117 and Interpretation 4 have not been reassessed for whether there is a lease under AASB 16. Therefore the definition of a lease under AASB 16 has only been applied to contracts entered into or changed on or after 1 July 2019.

The Bank has elected not to include initial direct costs in the measurement of the right-of-use asset for operating leases in existence at the date of initial application of AASB 16, being 1 July 2019. At this date, the Bank has also elected to measure the right-of-use assets at an amount equal to the lease liability adjusted for any prepaid or accrued lease payments that existed at the date of transition.

Instead of performing an impairment review on the right-of-use assets at the date of initial application, the company has relied on its historic assessment as to whether leases were onerous immediately before the date of initial application of AASB 16.

On transition, for leases previously accounted for as operating leases with a remaining lease term of less than 12 months and for leases of low-value assets the company has applied the optional exemptions to not recognise right-of-use assets but to account for the lease expense on a straight-line basis over the remaining lease term.

For those leases previously classified as finance leases, the right-of-use asset and lease liability are measured at the date of initial application at the same amounts as under AASB 117 immediately before the date of initial application.

The Bank has benefited from the use of hindsight for determining the lease term when considering options to extend and terminate leases.

On adoption of AASB 16, the Bank recognised lease liabilities in relation to leases which had previously been classified as 'operating leases' under the principles of AASB 117. These liabilities were measured at the present value of the remaining lease payments, discounted using the lessee's incremental borrowing rate as of 1 July 2019. The weighted average lessee's incremental borrowing rate applied to the lease liabilities on 1 July 2019 was 3.00%.

Measurement of lease liabilities	2019 \$_
Operating lease commitments disclosed as at 30 June 2019	
Discounted using the lessee's incremental borrowing rate at	
the date of initial application	2,212
Lease liability recognised as at 1 July 2019	2,212
Of which are:	
Current lease liabilities	817
Non-current lease liabilities	1,395

Adjustments recognised in the balance sheet on 1 July 2019

The change in accounting policy affected the following items in the balance sheet on 1 July 2019:

	Carrying amount as at 30 June 2019	Reclassification	Remeasurement	AASB 16 carrying amount as at 1 July 2019 \$	
Right-of-use assets	Nil	2,284	Nil	2,284	
Lease liabilities	Nil	2,212	Nil	2,212	

The net impact on retained earnings on 1 July 2019 was an increase of \$0. The difference in ROU assets and lease liabilities relates to make good provision.

AASB 116 Property, Plant and Equipment - Fair Value

During the 2019/20 financial year, the Bank decided to move from the cost model to the revaluation model for the fair value measurement of Land and Buildings it owned under AASB 116.

The fair value of land and buildings was determined from market-based evidence by appraisal that was undertaken by professionally qualified valuer. A revaluation increase of \$4.0m was included within the accounts.

Interpretation 23 (Int 23) Uncertainty over Income Tax Treatments

Int 23 clarifies the application of AASB 112 to accounting for income tax treatments that have yet to be accepted by tax authorities, in scenarios where it may be unclear how tax law applies to a particular transaction or circumstance, or whether a taxation authority will accept an entity's tax treatment. There was no significant effect from the adoption of Int 23 in relation to accounting for uncertain tax positions.

5. Significant accounting policies

a. Financial Assets and Financial Liabilities

Financial assets and financial liabilities are recognised when the Bank becomes a party to the contractual provisions of the financial instrument and are measured initially at cost adjusted by transaction costs, except for those carried at fair value through profit or loss, which are measured initially at fair value. Subsequent measurement of financial assets and financial liabilities are described below.

Financial assets are derecognised when the contractual rights to the cash flows from the financial asset expire, or when the financial asset and all substantial risks and rewards are transferred. A financial liability is derecognised when it is extinguished, discharged, cancelled or expires.

Classification of financial assets

Except for those trade receivables that do not contain a significant financing component and are measured at the transaction price, all financial assets are initially measured at fair value adjusted for transaction costs (where applicable).

For the purpose of subsequent measurement, financial assets other than those designated and effective as hedging instruments are classified into the following categories upon initial recognition:

- amortised cost
- fair value through profit or loss (FVPL)
- fair value through other comprehensive income (FVOCI)

All income and expenses relating to financial assets that are recognised in profit or loss are presented within finance costs, finance income or other financial items, except for impairment of loans and receivables, which is presented within other expenses.

Classifications are determined by both:

- · the Bank's business model for managing the financial asset and
- the contractual cash flow characteristics of the financial assets.

Subsequent measurement of financial assets

Financial assets at amortised cost

A financial asset is measured at amortised cost if it meets both of the following conditions and is not designated as at FVPL:

- the asset is held within a business model whose objective is to hold assets to collect contractual cash flows; and
- the contractual terms of the financial asset give rise to cash flows that are solely payments of principal and interest on the principal amount outstanding.

After initial recognition, these are measured at amortised cost using the effective interest method.

Discounting is omitted where the effect of discounting is immaterial. The Group's cash and cash equivalents, trade receivables and bonds fall into this category of financial instruments.

Financial assets at Fair Value through Profit or Loss (FVPL)

Financial assets that are within a different business model other than 'hold to collect' or 'hold to collect and sell' are categorised as fair value through profit or loss. Further, irrespective of business model financial assets whose contractual cash flows are not solely payments of principal and interest are accounted for at FVPL. All derivative financial instruments fall into this category, except for those designated and effective as hedging instruments, for which the hedge accounting requirements apply.

Fair Value through Other Comprehensive Income (FVOCI)

Investments in equity instruments that are not held for trading are eligible for an irrevocable election at inception to be measured at FVOCI. Subsequent movements in fair value are recognised in other comprehensive income and are never reclassified to profit or loss. Dividends from these investments continue to be recorded as other income within the profit or loss unless the dividend clearly represents return of capital. This category includes unlisted equity securities – Cuscal Limited, TransAction Solutions Ltd, SocietyOne Holdings Ltd and Shared Service Partners Ltd.

Loans to Members

Loans and advances' captions in the statement of financial position include:

 loans and advances measured at amortised cost; which are initially measured at fair value plus incremental direct transaction costs, and subsequently at their amortised cost using the effective interest method:

When the Bank purchases a financial asset and simultaneously enters into an agreement to resell the asset (or a substantially similar asset) at a fixed price on a future date (reverse repo or stock borrowing), the arrangement is accounted for as a loan or advance, and the underlying asset is not recognised in the Bank's financial statements.

'Loans and advances' are non-derivative financial assets with fixed or determinable payments that are not quoted in an active market and that the Bank does not intend to sell immediately or in the near term.

Loans and advances also include finance lease receivables in which the Bank is the lessor.

Interest earned

Term loans - interest is calculated on the basis of the daily balance outstanding and is charged in arrears to a members account on the last day of each month.

Overdraft – interest is calculated initially on the basis of the daily balance outstanding and is charged in arrears to a members account on the last of each month.

Credit cards – the interest is calculated initially on the basis of the daily balance outstanding and is charged in arrears to a members account on the 10th day of each month, on cash advances and purchases in excess of the payment due date. Purchases are granted up to 55 days interest free until the due date for payment.

Nonaccrual loan interest – while still legally recoverable, interest is not brought to account as income where the Bank is informed that the member has deceased, or a loan is impaired.

Loan origination fees and discounts

Loan establishment fees and discounts are initially deferred as part of the loan balance and are brought to account as income over the expected life of the loan as interest revenue.

Transaction costs

Transaction costs are expenses which are direct and incremental to the establishment of the loan. These costs are initially deferred as part of the loan balance and are brought to account as a reduction to income over the expected life of the loan and included as part of interest revenue.

Fees on loans

The fees charged on loans after origination of the loan are recognised as income when the service is provided, or costs are incurred.

Net gains and losses

Net gains and losses on loans to members to the extent that they arise from the partial transfer of business or on securitisation, do not include impairment write downs or reversals of impairment write downs.

Reclassifications

Financial assets are not reclassified subsequent to their initial recognition, except in the period after the Bank changes its business model for managing financial assets. There were no changes to any of the Bank's business models during the current year (prior year: Nil).

b. Loan Impairment

AASB 9's impairment requirements uses more forward looking information to recognise expected credit losses - the 'expected credit loss model' (ECL). Instruments within the scope of the new requirements include loans and advances and other debt-type financial assets measured at amortised cost and FVOCI, trade receivables and loan commitments and some financial guarantee contracts (for the issuer) that are not measured at fair value through profit or loss.

The Bank considers a broad range of information when assessing credit risk and measuring expected credit losses, including past events, current conditions, reasonable and supportable forecasts that affect the expected collectability of the future cash flows of the instrument.

In applying this forward-looking approach, a distinction is made between:

- financial instruments that have not deteriorated significantly in credit quality since initial recognition or that have low credit risk (performing loans), ('Stage 1'); and
- financial instruments that have deteriorated significantly in credit quality since initial recognition and whose credit risk is not low ('Stage 2').

'Stage 3' covers financial assets that have objective evidence of impairment (loans in default) at the reporting date.

Loss allowances for lease receivables are always measured at an amount equal to lifetime ECL.

Measurement of ECL

'12-month expected credit losses' are recognised for the first category while 'lifetime expected credit losses' are recognised for the second category. Measurement of the expected credit losses is determined by a probability weighted estimate of credit losses over the expected life of the financial instrument. They are measured as follows:

- financial assets that are not credit-impaired at the reporting date: as the present value of all cash shortfalls (i.e. the difference between the cash flows due to the Bank in accordance with the contract and the cash flows that the Bank expects to receive);
- financial assets that are credit-impaired at the reporting date: as the difference between the gross carrying amount and the present value of estimated future cash flows;
- undrawn loan commitments: as the present value of the difference between the contractual cash flows that are due to the Bank if the commitment is drawn down and the cash flows that the Bank expects to receive; and
- *financial guarantee contracts:* the expected payments to reimburse the holder less any amounts that the Bank expects to recover.

The critical assumptions used in the calculation are as set out in Note 12. Note 30 details the credit risk management approach for loans.

Restructured financial assets

Financial assets which are renegotiated or modified, or an existing financial asset is replaced with a new one due to financial difficulties of the borrower, then an assessment is made of whether the financial asset should be derecognized and ECL are measured as follows.

- If the expected restructuring will not result in derecognition of the existing asset, then the expected cash flows arising from the modified financial asset are included in calculating the cash shortfalls from the existing asset.
- If the expected restructuring will result in derecognition of the existing asset, then the expected fair
 value of the new asset is treated as the final cash flow from the existing financial asset at the time of
 its derecognition. This amount is included in calculating the cash shortfalls from the existing financial
 asset that are discounted from the expected date of derecognition to the reporting date using the
 original effective interest rate of the existing financial asset.

Credit-impaired financial assets

At each reporting date, the Bank assesses whether financial assets carried at amortised cost are credit impaired. A financial asset is 'credit-impaired' when one or more events that have a detrimental impact on the estimated future cash flows of the financial asset have occurred.

Evidence that a financial asset is credit-impaired includes the following observable data:

- significant financial difficulty of the borrower or issuer;
- a breach of contract such as a default or past due event;
- the restructuring of a loan or advance by the Bank on terms that the Bank would not consider otherwise;
- it is becoming probable that the borrower will enter bankruptcy or other financial reorganization; or
- the disappearance of an active market for a security because of financial difficulties.

A loan that has been renegotiated due to a deterioration in the borrower's condition is usually considered to be credit-impaired unless there is evidence that the risk of not receiving contractual cash flows has reduced significantly and there are no other indicators of impairment. In addition, a retail loan that is overdue for 90 days or more is considered impaired.

Presentation of allowance for ECL in the statement of financial position

Loss allowances for ECL are presented in the statement of financial position as follows:

- financial assets measured at amortised cost: as a deduction from the gross carrying amount of the assets:
- loan commitments and financial guarantee contracts: generally, as a provision; and
- where a financial instrument includes both a drawn and an undrawn component, and the Bank cannot identify the ECL on the loan commitment component separately from those on the drawn component:

The Bank presents a combined loss allowance for both components. The combined amount is presented as a deduction from the gross carrying amount of the drawn component. Any excess of the loss allowance over the gross amount of the drawn component is presented as a provision.

Write-off

Loans and debt securities are written off (either partially or in full) when there is no realistic prospect of recovery. This is generally the case when the Bank determines that the borrower does not have assets or sources of income that could generate sufficient cash flows to repay the amounts subject to the write-off. However, financial assets that are written off could still be subject to enforcement activities in order to comply with the Bank's procedures for recovery of amounts due.

c. Property, plant and equipment

Land and buildings are initially measured at cost less accumulated depreciation. Any revaluation increments are credited to the asset revaluation reserve, unless it reverses a previous decrease in value in the same asset previously debited to the income statement. Revaluation decreases are debited to the income statement unless it directly offsets a previous revaluation increase in the same asset in the asset revaluation reserve.

Property, plant and equipment, with the exception of freehold land, are depreciated on a straight-line basis so as to write off the net cost of each asset over its expected useful life to the Bank. The useful lives are adjusted if appropriate at each reporting date. Estimated useful lives as at the balance date are as follows:

- Buildings 40 years.
- Leasehold improvements 5 to 10 years.
- Plant and equipment 3 to 7 years.
- Assets less than \$1,000 are not capitalised.

d. Leases

The Bank has leases for office, retail premises and IT equipment. With the exception of short-term leases and leases of low-value underlying assets, each lease is reflected on the balance sheet as a right-of-use asset and a lease liability. Variable lease payments which do not depend on an index are excluded from the initial measurement of the lease liability and asset. The Bank classifies its right-of-use assets in a consistent manner to its property, plant and equipment.

The lease agreements do not impose any covenants other than the security interests in the leased assets that are held by the lessor. Leased assets may not be used as security for borrowing purposes. Certain leases are subject to extension options and termination options which are exercisable by the Bank.

At inception of a contract, the Bank assesses whether the contract is, or contains, a lease. A contract is, or contains a lease if the contract conveys the right to control the use of an identified asset for a period of time in exchange for consideration. To apply this definition the Bank assesses whether the contract meets three

key evaluations which are whether:

- the contract contains an identified asset, which is either explicitly identified in the contract or implicitly specified by being identified at the time the asset is made available to the Bank;
- the Bank has the right to obtain substantially all of the economic benefits from use of the identified asset throughout the period of use, considering its rights within the defined scope of the contract
- the Bank has the right to direct the use of the identified asset throughout the period of use. The Bank assesses whether it has the right to direct 'how and for what purpose' the asset is used throughout the period of use.

Bank as lessee

Contracts may contain both lease and non-lease components. At the commencement or modification of a contract that contains a lease component, the company allocates the consideration in the contract to each lease component on the basis of its relative stand-alone prices. However, for leases of property, the company has elected not to separate lease and non-lease components and instead accounts for these as a single lease component.

The Bank recognises a right-of-use asset and a lease liability at the lease commencement date. The right-of-use asset is initially measured at cost comprising, the amount of the initial measurement of lease liability; adjusted for any lease payments made at or before the commencement date less any lease incentives received; plus any initial direct costs; and an estimate of the costs to dismantle and remove the underlying asset or to restore the underlying asset or the site on which it is located.

The right-of-use asset is subsequently depreciated over the shorter of the asset's useful life and the lease term on a straight-line basis, unless the lease transfers ownership of the underlying asset to the Bank at the end of the lease term or the company is reasonably certain to exercise a purchase option. In that case, the right-of-use asset is depreciated over the underlying asset's useful life, which is determined on the same basis as those of property, plant and equipment.

In addition, the right of-use asset is periodically reduced by impairment losses, if any, and adjusted for certain re-measurements of the lease liability.

The lease liability is initially measured at present value of the lease payments that are not paid at the commencement date, discounted using the interest rate implicit in the lease. If that rate cannot be readily determined the Bank's incremental borrowing rate is used, being the rate that the Bank would have to pay to borrow the funds necessary to obtain an asset of similar value to the right-of-use asset in a similar economic environment with similar terms, security and conditions.

Lease payments included in the measurement of the lease liability comprise:

- fixed payments (including in-substance fixed payments), less any lease incentives receivable;
- variable lease payment that are based on an index or a rate, initially measured using the index or rate as at the commencement date;
- amounts expected to be payable by the company under residual value guarantees;
- the exercise price of a purchase option if the company is reasonably certain to exercise that option; and
- payments of penalties for terminating the lease unless the company is reasonably certain not to terminate the lease early.

Lease payments are allocated between principal and finance cost. The finance cost is charged to profit or loss over the lease period so as to produce a constant periodic rate of interest on the remaining balance of the liability for each period.

The lease liability is measured at amortised cost using the effective interest rate method. It is re-measured when:

- there is a change in future lease payments arising from a change in an index or rate;
- if there is a change in the estimate of the amount expected to be payable under a residual value guarantee;

- if there is a change in the company's assessment of whether it will exercise a purchase, extension or termination option: or
- if there is a revised in-substance fixed lease payment.

When the lease liability is re-measured in this way, a corresponding adjustment is made to the carrying value of the right-of-use asset, unless the right-of-use asset has been reduced to zero in which case the adjustment is recorded in profit or loss.

Short-term leases and leases of low-value assets

The Bank has not elected to recognise right-of-use assets and leases liabilities for leases of low-vale assets and short-term leases. Payments associated with short-term leases of equipment and all leases of low-value assets are recognised on a straight-line basis as an expense in profit or loss over the lease term. Short-term leases are leases with a lease term of 12 months or less. Low-value assets generally comprise IT equipment and small items of office furniture.

Bank as lessor

The Bank's accounting policy under AASB 16 has not changed from the comparative period. As a lessor the Bank classifies its leases as either operating or finance leases. A lease is classified as a finance lease if it transfers substantially all the risks and rewards incidental to ownership of the underlying asset, and classified as an operating lease if it does not.

Critical judgements in determining the lease term

In determining the lease term, management considers all facts and circumstances that create an economic incentive to exercise an extension option, or not exercise a termination option. Extension options (or periods after termination options) are only included in the lease term if the lease is reasonably certain to be extended (or not terminated).

For leases of property the following factors are normally the most relevant:

- If there are significant penalties to terminate (or not extend), the company is typically reasonably certain to extend (or not terminate).
- If any leasehold improvements are expected to have a significant remaining value, the company is typically reasonably certain to extend (or not terminate).
- Otherwise, the company considers other factors including historical lease durations and the costs and business disruption required to replace the leased asset.

The company assesses at lease commencement date whether it is reasonably certain to exercise the extension options or not exercise a termination option.

The lease term is reassessed if an option is actually exercised (or not exercised) or the company becomes obliged to exercise (or not exercise) it. The assessment of reasonable certainty is only revised if a significant event or a significant change in circumstances occurs, which affects this assessment, and it is within the control of the lessee.

e. Provision for employee benefits

Provision is made for the Bank's liability for employee benefits arising from services rendered by employees to balance date.

Short-term employee benefits are current liabilities included in employee benefits, measured at the undiscounted amount that the Group expects to pay as a result of the unused entitlement. Annual Leave is included in 'other long-term benefit' and discounted when calculating the leave liability as the Group does not expect all annual leave for all employees to be used wholly within 12 months of the end of the reporting period. Employee benefits expected to be settled within one year, have been measured at their nominal amount.

Annual leave liability is still presented as a current liability for presentation purposes under AASB 101 Presentation of Financial Statements.

Other employee benefits payable later than one year have been measured at the present value of the estimated future cash outflows to be made for those benefits discounted using national government bond rates.

Provision for long service leave is on a pro-rata basis from commencement of employment with the Bank based on the present value of its estimated future cash flows.

Annual leave is accrued in respect of all employees on pro-rata entitlement for part years of service and leave entitlement due but not taken at balance date. Annual leave is reflected as part of the sundry creditors and accruals.

Contributions are made by the Bank to an employee's superannuation fund and are charged to profit or loss as incurred.

f. Income tax

The income tax expense shown in profit or loss is based on the profit before income tax adjusted for any non-tax deductible, or non-assessable items between accounting profit and taxable income. Deferred tax assets and liabilities are recognised using the statement of financial position liability method in respect of temporary differences arising between the tax bases of assets or liabilities and their carrying amounts in the financial statements. Current and deferred tax balances relating to amounts recognised directly in equity are also recognised directly in equity.

Deferred tax assets and liabilities are recognised for all temporary differences between carrying amounts of assets and liabilities for financial reporting purposes and their respective tax bases at the rate of income tax applicable to the period in which the benefit will be received or the liability will become payable. These differences are presently assessed at 30%.

Deferred tax assets are only brought to account if it is probable that future taxable amounts will be available to utilise those temporary differences. The recognition of these benefits is based on the assumption that no adverse change will occur in income tax legislation; and the anticipation that the Bank will derive sufficient future assessable income and comply with the conditions of deductibility imposed by the law to permit an income tax benefit to be obtained.

The Bank undertakes transactions in the ordinary course of business where the income tax treatment requires the exercise of judgement. The Bank estimates the amount expected to be paid to / (recovered from) taxation authorities based on the Bank's understanding and interpretation of law, including case law.

Where the Bank considers it probable that the tax treatment applied in the current or historic periods is not probable to be accepted by the taxation authority, it is included within current or deferred taxes, as appropriate.

Unity Bank and its wholly-owned Australian controlled entities has implemented a tax-consolidated group in accordance with the tax consolidation legislation. As a consequence, the Bank is taxed as a single entity and the deferred tax assets and liabilities of these entities are set off in the consolidated financial statements.

g. Intangible assets

Internally developed software

Expenditure on the research phase of projects to develop new customised software for IT and telecommunication systems is recognised as an expense as incurred.

Costs that are directly attributable to a project's development phase are recognised as intangible assets, provided they meet the following recognition requirements:

- the development costs can be measured reliably
- the project is technically and commercially feasible
- the Group intends to and has sufficient resources to complete the project
- · the Group has the ability to use or sell the software; and
- the software will generate probable future economic benefits

Development costs not meeting these criteria for capitalisation are expensed as incurred.

Employee (excluding Director) directly attributable costs include software incurred costs for development along with an appropriate portion of relevant overheads and borrowing costs.

Subsequent measurement

All intangible assets, including internally developed software, are accounted for using the cost model whereby capitalised costs are amortised on a straight-line basis over their estimated useful lives, as these assets are considered finite. Residual values and useful lives are reviewed at each reporting date. In addition, they are subject to impairment testing as described in Note 5 (h). The following useful lives are applied:

software: 3-5 yearscustomer lists: 4-6 years

Any capitalised internally developed software that is not yet complete is not amortised but is subject to impairment testing as described in Note 5 (h).

Amortisation has been included within depreciation, amortisation and impairment of non-financial assets. Subsequent expenditures on the maintenance of computer software and brand names are expensed as incurred. When an intangible asset is disposed of, the gain or loss on disposal is determined as the difference between the proceeds and the carrying amount of the asset and is recognised in profit or loss within other income or other expenses.

h. Impairment of assets

At each reporting date the Bank assesses whether there is any indication that individual assets are impaired. Where impairment indicators exist, recoverable amount is determined, and impairment losses are recognised in profit or loss where the asset's carrying value exceeds its recoverable amount. Recoverable amount is the higher of an asset's fair value less costs of disposal and value in use. For the purpose of assessing value in use, the estimated future cash flows are discounted to their present value using a pretax discount rate that reflects current market assessments of the time value of money and the risks specific to the asset. Where it is not possible to estimate recoverable amount for an individual asset, recoverable amount is determined for the cash-generating unit to which the asset belongs.

Goods and services tax

As a financial institution the Bank is input taxed on all income except for income from commissions and some fees. An input taxed supply is not subject to GST collection, and similarly the GST paid on related or apportioned purchases cannot be recovered. As some income is charged GST, the GST on purchases are generally recovered on a proportionate basis. In addition, certain prescribed purchases are subject to reduced input tax credits (RITC), of which 75% of the GST paid is recoverable.

Revenue, expenses and assets are recognised net of the amount of goods and services tax (GST). To the extent that the full amount of the GST incurred is not recoverable from the Australian Tax Office (ATO), the GST is recognised as part of the cost of acquisition of the asset or as part of an item of the expense.

Receivables and payables are stated with the amount of GST included. The net amount of GST recoverable from, or payable to, the ATO is included as a current asset or current liability in the statement of financial position. Cash flows are included in the cash flow statement on a gross basis. The GST components of cash flows arising from investing and financing activities which are recoverable from, or payable to, the Australian Taxation Office are classified as operating cash flows.

j. Cash and cash equivalents

Cash comprises cash on hand and demand deposits. Cash equivalents are short-term, highly liquid investments that are readily convertible to known amounts of cash and which are subject to an insignificant risk of changes in value.

k. Business combinations

The Group applies the acquisition method in accounting for business combinations. Under the Financial Sector (Transfers of Business) Act 1999 all the assets and liabilities of the transferring body, wherever those assets and liabilities are located, become (respectively) assets and liabilities of the receiving body without any transfer, conveyance or assignment.

The Bank recognises identifiable assets acquired and liabilities assumed in a business combination regardless of whether they have been previously recognised in the acquiree's financial statements prior to the acquisition. Assets acquired and liabilities assumed are generally measured at their acquisition-date fair values.

Goodwill (if applicable) is stated after separate recognition of any identifiable intangible assets. It is calculated as the excess of the sum of (a) fair value of consideration transferred, (b) the recognised amount of any non-controlling interest in the acquiree and (c) acquisition-date fair value of any existing equity interest in the acquiree, over the acquisition-date fair values of identifiable net assets.

Where the fair values of identifiable net assets exceed the sum calculated above, the excess amount is recognised directly in equity for a mutual organisation [as prescribed by AASB3 Guidance B47].

Acquisition costs are expensed as incurred.

I. Accounting estimates and judgements

Management have made judgements when applying the Bank's accounting policies with respect to:

 De-Recognition of loans assigned to a special purpose vehicle used for securitisation purposes – refer Note 11d and 41.

Management have made critical accounting estimates when applying the Bank's accounting policies with respect to the measurement of expected credit loss (ECL) allowance – refer Note 12. Key areas of judgement to be considered under the standard include:

- Recognition of credit losses based on "Stage 1" 12 month expected losses and "Stage 2" and "Stage 3" lifetime expected credit losses.
- Determining criteria for significant increase in credit risk: An asset moves to stage 2 when its credit risk
 has increased significantly since initial recognition. In assessing whether the credit risk of an asset has
 significantly increased the Group takes into account qualitative and quantitative reasonable and
 supportable forward looking information.
- Choosing appropriate models and assumptions tor the measurement of ECL;
- Establishing groups of similar financial assets for the purposes of measuring ECL: When ECLs are
 measured on a collective basis, the financial instruments are grouped on the basis of shared risk
 characteristics.

6. STATEMENT OF PROFIT OR LOSS AND OTHER COMPREHENSIVE INCOME

(a) Analysis of interest revenue

(a) Analysis of interest revenue			
Interest revenue on assets carried at amortised cost			
	Note	2020	2019
		\$'000	\$'000
Cash - deposits at call		96	226
	-		
Receivables from financial institutions		3,545	4,575
Loans to members		41,157	42,881
Loans to non-members via SocietyOne		1,413	1,752
Loans to non-members via RateSetter	-	596	195
Total income from receivables	-	46,711	49,403
Total interest income	-	46,807	49,629
(b) Fee, commission and other income			
Fee and commission revenue			
Fee income on loans - other than loan origination fees		1,426	1,524
Fee income from member deposits		1,063	1,092
Other fee income		1,186	1,159
Insurance commissions		468	549
Other commissions		563	583
Total Fee and Commission Revenue	_	4,706	4,907
Other income			
Dividend received		234	316
Bad debts recovered		159	195
Income from property (rental income)		216	153
Gain on disposal of assets			
- Property, plant and equipment		5	40
Miscellaneous revenue		137	81
Total Fee Commission and Other Income	_	5,457	5,692
(c) Interest expense			
Interest expense on liabilities carried at amortised cost			
Deposits from financial institutions		4	9
Deposits from members		14,068	17,342
Other		58	(33)
Total Interest Expense	_	14,130	17,318

(d) Impairment losses

	Note	2020 \$'000	2019 \$'000
Financial Assets at FVOCI		,	,
Increase/(decrease) in provision (SSP impairment)	13(f)	-	(50)
Total Impairment Losses	_	-	(50)
Loans at amortised cost			
Increase/(decrease) in provision for impairment		1,192	(47)
Bad debts written off directly against profit		426	618
Total Impairment Losses		1,618	571
Lagrata non mambara via SocietyOne & DataSotter			
Loans to non-members via SocietyOne & RateSetter Increase/(decrease) in provision for impairment		274	156
Bad debts written off directly against profit		698	691
Total Impairment Losses		972	847
Total impairment Losses		312	047
(e) Other prescribed disclosures			
General administration - employees costs include:			
- net movement in provisions for employee annual			
leave		52	102
 net movement in provisions for employee long 			
service leave		8	271
- net movement in provisions for employee sick leave	_	(5)	(3)
	_	55	370
General administration - depreciation expense include:			
- buildings		321	283
- plant and equipment		357	349
- leasehold improvements		452	570
- computer hardware		161	195
- amortisation of software		348	302
- ROU Assets	_	836	
	_	2,475	1,699
Other operating expenses include:			
Auditors remuneration (excluding GST)			
- Audit fees		135	132
- Other services - taxation		24	22
- Other services - compliance		9	14
- Other services - other	_	92	37
	_	260	205
Defined contribution superannuation expenses	_	1,674	1,561

7. INCOME TAX EXPENSE

	Note	2020 \$'000	2019 \$'000
(a) The income tax expense comprises amounts set aside as:		·	·
Current Income Tax Payable Add / (less) current year movement in deferred tax asset	_	1,260 (448)	2,192 (533)
Current tax expense - current year profits	(7b)	812	1,659
Total current income tax expense (7b)		812	1,659
(b) The prima facie tax payable on profit is reconciled to the income tax expense in the accounts as follows			
Profit	=	3,035	5,909
Prima facie tax payable on profit before income tax at 30%		911	1,773
Add tax effect on expenses not deductible Less tax effect of additional deductions allowed		48	30
not in accounting expenses		-	(62)
Less			
- Franking rebate	_	(147)	(82)
Income tax expense attributable to current year profit	_	812	1,659

8.	CASH			
		Note	2020	2019
			\$'000	\$'000
	Cash on Hand		1,744	1,452
	Deposits at Call		24,285	18,779
	·		26,029	20,231
9.	OTHER ASSETS			
	Prepayments		917	1,050
	ropaymone		917	1,050
				1,000
10.	RECEIVABLES			
	Interest receivable on deposits with other financial			
	institutions		566	685
	Sundry debtors and settlement accounts		656	527
			1,222	1,212
11.	LOANS			
	(a) (i) Loans to Members			
	Amount due comprises:			
	Overdrafts and revolving credit		23,874	25,531
	Term loans		969,865	935,576
	Subtotal		993,739	961,107
	Provision for impaired loans	12	(1,848)	(657)
		<u> </u>	991,891	960,450
	(a) (ii) Loans to Non-Members	_		
	Amount due comprises:			
	Personal Loans unsecured		10,556	18,226
	Personal Loans secured	_	13,580	6,000
	Subtotal		24,136	24,226
	Less:		(0.5.5)	(222)
	Provision for impaired loans	12	(906)	(632)
		_	23,230	23,594
	Total Loans	_	1,015,121	984,044

Loans to Non-Members

The Bank has entered into agreements to commit funds supporting the online marketplace lending platforms of SocietyOne Australia Pty Ltd and RateSetter Australia Pty Ltd. Loans are made via SocietyOne and RateSetter to non-members.

The Bank has applied the same ECL methodology used for Loans to members for both SocietyOne and RateSetter loans.

(b) Credit quality - Security held against loans:

	2020 \$'000	2019 \$'000
Secured by mortgage over business assets	1,332	1,676
Secured by mortgage over real estate	919,360	889,862
Partly secured by goods mortgage	26,496	18,726
Wholly unsecured	70,687	75,069
	1,017,875	985,333

It is not practicable to value all collateral as at the balance date due to the variety of assets and condition. A breakdown of the quality of the residential mortgage security on a portfolio basis is as follows:

Security held as mortgage against real estate is on the basis of:

- loan to valuation ratio of less than 80%	766,326	755,006
- loan to valuation ratio of more than 80% but		
mortgage insured	93,815	78,506
- loan to valuation ratio of more than 80% and no		
mortgage insurance	59,219	56,350
Total	919,360	889,862

The Board decided not to require disclosure of the fair value of collateral held, but to require disclosure of only a description of collateral held as security and other credit enhancements. The Board noted that such disclosure does not require an entity to establish fair value for all its collateral (in particular when the entity has determined that the fair value of some collateral exceeds the carrying amount of the loan) and, thus would be less onerous for entities to provide than fair values.

(c) Concentration of Loans

The values discussed below include on statement of financial position values and off balance sheet undrawn facilities as described in Note 35.

(i) Loans to individual or related groups of members which exceed 10% of reserves in aggregate		-
	-	-
(ii) Loans to members are concentrated to indivduals employed in the following industries	046 107	0EE 046
- Maritime industry	246,127	255,346
- Mining and energy industry	137,551	136,650
- Other	634,197	593,337
	1,017,875	985,333

(iii) Geographical Concentrations

2020	Housing	Personal	Business	Total
NSW	622,658	35,413	44,312	702,383
Victoria	95,110	8,848	1,441	105,399
Queensland	89,966	11,272	911	102,149
South Australia	11,284	2,249	_	13,533
Western Australia	64,315	6,162	1,105	71,582
Tasmania	7,591	836	-	8,427
Northern Territory	5,227	355		5,582
ACT	1,120	543	-	1,663
Other	4,489	247	2,421	7,157
Total per statement of financial position	901,760	65,925	50,190	1,017,875

2019	Housing	Personal	Business	Total
NSW	593,450	38,094	37,189	668,733
Victoria	91,208	9,271	762	101,241
Queensland	90,983	11,992	5	102,980
South Australia	10,553	2,200	-	12,753
Western Australia	69,634	6,796	1,116	77,546
Tasmania	7,768	888	-	8,656
Northern Territory	4,199	316	-	4,515
ACT	1,510	550		2,060
Other	5,575	244	1,030	6,849
Total per statement of financial position	874,880	70,351	40,102	985,333

(iv) Concentration by Purpose

	2020	2019
Loans to natural persons		
Residential loans and facilities	911,328	882,348
Personal loans and facilities	36,640	41,369
Business loans and facilities	27,941	19,304
	975,909	943,021
Loans to Corporations	17,830	18,086
Loans to Non-Members	24,136	24,226
Total	1,017,875	985,333

(d) Securitised loans

The Bank has assigned the rights and benefits of a parcel of mortgage secured loans to a securitisation entity. No loans were transferred during the financial year. Previous transfers satisfy the de-recognition criteria prescribed in AASB 9, and the value has been removed from the carrying loan value in the statement of financial position. The purpose of the transfer was to secure additional liquid funds to meet further loan demands from members.

In addition, the Bank acts as the agent for the securitisation entity to arrange and fund loans made directly by the securitisation entity. These loans do not qualify for recognition in the books of the Bank and are not recognised in the books of the Bank at any time.

The value of the securitised loans under management comprising both those assigned and those funded as agents is set out in Note 41.

12. PROVISION ON IMPAIRED LOANS

(a) Amounts arising from ECL (Expected Credit Losses)

The ECL loss allowance as of the year end by class of exposure/asset is summarised in the table below.

		2020				
		\$'000				
	Gross	ECL	Carrying	Gross	ECL	Carrying
	Carrying	Allowance	Value	Carrying	Allowance	Value
	Value			Value		
Loans to Members						
Mortgages	911,328	1,320	910,008	882,348	155	882,193
Personal	54,632	491	54,141	48,436	444	47,992
Credit Cards	5,808	5	5,803	6,977	57	6,920
Overdrafts	4,141	32	4,109	5,260	1	5,259
Total to natural persons	975,909	1,848	974,061	943,021	657	942,364
Corporate Borrowers	17,830	-	17,830	18,086	-	18,086
Provision for Loans Not in Arrears	-	-	-	-	-	-
Sub Total	993,739	1,848	991,891	961,107	657	960,450
Loans to Non-Members						
Personal	24,136	906	23,230	24,226	632	23,594
Sub Total	24,136	906	23,230	24,226	632	23,594
Total	1,017,875	2,754	1,015,121	985,333	1,289	984,044

An analysis of the Banks credit risk exposure by class of financial asset and "stage" without reflecting the effects of any collateral or other credit enhancements is demonstrated in the following tables. Unless specifically indicated, for financial assets, the amounts in the table represent gross carrying amounts.

	2020			2019				
	\$'000			\$'000				
	Stage 1	Stage 2	Stage 3	Total	Stage 1	Stage 2	Stage 3	Total
	12 month	Lifetime	Lifetime		12 month	Lifetime	Lifetime	
	ECL	ECL	ECL		ECL	ECL	ECL	
Loans to Members								
Mortgages	522	784	14	1,320	145	5	5	155
Personal	399	91	1	491	440	2	2	444
Credit Cards	5	-	-	5	56	-	1	57
Overdrafts	32	-	-	32	-	-	1	1
Total to natural persons	958	875	15	1,848	641	7	9	657
Corporate Borrowers	-	-	-	-	-	-	-	-
Loss allowance	-	-	-	-	-	-	-	-
Sub Total	958	875	15	1,848	641	7	9	657
Loans to Non-Members								
Personal	246	540	120	906	618	2	12	632
Sub Total	246	540	120	906	618	2	12	632
Total Carrying amount	1,204	1,415	135	2,754	1,259	9	21	1,289

Key assumptions in determining the ECL (Expected Credit Loss)

Covid-19 Pandemic

Included within Provisions for Impairment is a portfolio ECL increase in recognition for the expected impact of COVID-19 on the collective provision as at 30 June 2020. This overlay is consistent with the outcomes from the base case scenario modelling that was performed by the Bank in response to APRA's Financial Services Industry preparedness review over the COVID-19 outbreak. The base case scenario was modelled based on the facts and circumstances existing as at 30 June 2020 and forecasts of future economic conditions and supportable information that was available at that date and includes significant management judgement.

Based on the information available as at 30 June 2020, the base case scenario was modelled primarily across the Australian region but with an economic fallout spreading across the globe impacting businesses dependent on global supply chains and industries dependent on international travel and immigration (i.e. tourism and education).

Forward-looking economic assumptions in the model included a fall in GDP and an increase in unemployment to 10% per cent. Credit deterioration in the lending portfolio was modelled assuming an increase in the internal customer risk rating, higher probability of default (PD) estimates and an increase in Loss Given Default (LGD) values.

Measurement of ECL

The key inputs into the measurement of the Bank's ECL include the following variables:

- · probability of default (PD);
- · loss given default (LGD);
- · exposure at default (EAD); and
- · discounting.

These parameters are generally derived from internal analysis, management judgements and other historical data. They are adjusted to reflect forward-looking information as described below.

PD estimates are calculated based on arrears over 90 days and other loans and facilities where the likelihood of future payments is low. The definition of default is consistent with the definition of default used for internal credit risk management and regulatory reporting purposes. Instruments which are 90 days past due are generally considered to be in default.

For portfolios in respect of which the Bank has limited historical data, external benchmark information is used to supplement the internally available data. The portfolios for which external benchmark information represents a significant input into measurement of ECL are as follows:

 Mortgages by LMI and LVR – APRA scale of residential property in Australia used as a guide for LGD and PD rates

LGD is the magnitude of the likely loss if there is a default. The Bank estimates LGD parameters based on the history of recovery rates of claims against defaulted counterparties. The LGD percentage applied considers the structure of the loan, collateral, seniority of the claim, counterparty industry and recovery costs of any collateral that is integral to the financial asset. For loans secured by retail property, Loan to Value Ratios (LVR) are a key parameter in determining LGD. LGD estimates are recalibrated for different economic scenarios and, for real estate lending, to reflect possible changes in property prices.

EAD represents the expected exposure in the event of a default. The Bank derives the EAD from the current exposure to the counterparty and potential changes to the current amount allowed under the contract including amortization. The EAD of a financial asset is its gross carrying amount. For lending commitments and financial guarantees, the EAD includes the amount drawn, as well as potential future amounts that may be drawn under the contract, which are estimated based on historical observations and future expectations.

Where appropriate, in calculating the ECL, future cash flows are discounted at the original effective interest rate of the exposure.

Grouping of similar assets

Since the loans are homogenous in terms of borrower type and contractual repayment terms, the portfolio is currently managed through the dissection of the portfolio arrears reports. The Bank has grouped exposures by type on the basis of shared risk characteristics that include:

- · instrument type;
- · collateral type;
- · LVR ratio for retail mortgages;
- date of initial recognition (vintage);
- remaining term to maturity;
- industry; and
- geographic location of the borrower.

The Bank has elected to use the following segments when assessing credit risk under the impairment model:

Residential mortgages Commercial loans Personal loans Other – representing credit cards, overdrafts

The groupings are subject to regular review to ensure that exposures within a particular group remain appropriately homogeneous.

Significant increase in credit risk

The Group is not required to develop an extensive list of factors in defining a 'significant increase in credit risk'. In assessing significant increases in credit risk where a loan or group of loans must move to Stage 2 the following factors have been considered in the Group's current model;

- Loans more than 30 days past due
- · Loans with approved hardship or modified terms

When determining whether the risk of default on a financial instrument has increased significantly since initial recognition, the Bank considers reasonable and supportable information that is relevant and available without undue cost or effort. This includes both quantitative and qualitative information and analysis, based on the Bank's historical experience and expert judgement, relevant external factors and including forward-looking information.

The Group presumes that the credit risk on a financial asset has increased significantly since initial recognition when the exposure is more than 30 days past due unless the Group has reasonable and supportable information that demonstrates otherwise.

The approach to determining the ECL includes forward-looking information. The Group has performed historical analysis and identified the key economic variables impacting credit risk and expected credit losses for each portfolio segment. Given the lack of loss experience by the Group and across the wider industry, more emphasis has been applied to the historical data available as opposed to forward looking information.

Consideration has also been given to the level of undue cost and effort involved in utilising complex statistical models, which is not considered appropriate for the size and complexity of the portfolio.

The Group has considered other forward-looking considerations such as the impact of future unemployment rates, property prices, regulatory change and external market risk factors, which are not deemed to have a material impact and therefore no adjustment has been made to the ECL for such factors.

This is reviewed and monitored for appropriateness on a quarterly basis. The Group considers the ECL to represent its best estimate of the possible outcomes and is aligned with information used by the Group for other purposes such as strategic planning and budgeting. Periodically the Group carries out stress testing of more extreme shocks to calibrate its determination of other potential scenarios.

(b) Loans with repayments past due but not regarded as impaired

The following table show loans with repayments past due but not regarded as impaired.

There are loans with a value of \$7.8m past due which are not considered to be impaired as the value of related security over residential property is in excess of the loan due. It is not practicable to determine the fair value of all collateral as at the reporting date due to the variety of assets and condition.

Loans with repayments past due but not impaired are in arrears as follows:

2020	1 - 3 Mths	3 - 6 Mths	6 -12 Mths	> 1 Year	Total
Mortgage secured loans	3,312	2,824	719	666	7,521
Personal loans	249	-	-	-	249
Credit cards	-	-	-	-	-
Overdrafts	-	-	-	-	-
Total	3.561	2.824	719	666	7,770

13. LIQUID AND EQUITY INVESTMENTS

Liquid Investments – Loans at Amortised Cost

(a) Breakdown of receivables	2020 \$'000	2019 \$'000
Amortised cost		
Negotiable certificates of deposit	79,704	39,634
Receivables	106,029	68,618
Term deposits	88,718	86,795
	274,451	195,047
(b) Dissection of receivables		
Deposits with industry bodies	19,690	19,690
Deposits with other societies	2,000	4,000
Deposits with banks	252,761	171,357
	274,451	195,047

Amounts expected to be repaid within 12 months are described in Note 32.

Equity Investments

	Note	2020 \$'000	2019 \$'000
Shares in unlisted companies - at FVOCI			
- CUSCAL	13(c)	3,627	3,364
- Transaction Solutions Pty Ltd	13(d)	741	808
- SocietyOne Holdings Pty Ltd	13(e)	2,250	2,250
- Shared Service Partners Pty Ltd	13(f)	59	53
Total value of share investments	_	6,677	6,475

Disclosures on Shares held at FVOCI valued with unobservable inputs

(c) CUSCAL Limited (CUSCAL)

This company supplies services to the member organisations which are all Credit Unions, Mutual Banks and Banks.

The Bank holds shares in Cuscal to enable the Bank to receive essential banking services – refer to Notes 36 and 39. The shares are able to be traded but within a market limited to other mutual ADI's.

The volume of shares traded is low with few transactions in the past 3 years.

Management have used the unobservable inputs to assess the fair value of the shares. The financial reports of CUSCAL record net tangible asset backing of these shares exceeding their cost value. Based on the net assets of Cuscal, any fair value determination on these shares is likely to be greater than their cost value, but due to the absence of a ready market, a market value is not able to be determined readily.

Management has determined that the net tangible asset value of \$1.03 per share is a reasonable approximation of fair value based on the likely value available on a sale.

The Bank is not intending to dispose of these shares.

(d) Transaction Solutions Pty Ltd (TAS)

TAS provide a data processing support service to the Bank and manages the Bank's core banking system and network operations on its system – refer to Notes 13 and 39.

The shares are able to be traded but within a market limited to other mutual ADI's. The volume of shares traded is low.

Management have used the unobservable inputs to assess the fair value of the shares. The financial reports of TAS record net tangible asset backing of these shares exceeding their cost value. Based on the net assets of TAS, any fair value determination on these shares is likely to be greater than their cost value, but due to the absence of a ready market, a market value is not able to be determined readily.

Management has determined that an average of cost, last priced sale and net tangible asset value of \$4.76 per share is a reasonable approximation of fair value based on the likely value available on a sale.

The Bank is not intending to dispose of these shares.

(e) SocietyOne Holdings Pty Ltd

SocietyOne is an online marketplace lender specialising in online personal loans.

The shares are able to be traded but within a market limited to investors and other mutual ADI's.

Management have used the unobservable inputs to assess the fair value of the shares as a ready market is not available and a market value is not able to be determined readily.

Management has determined that a historical cost of \$3.30 per share is a reasonable approximation of fair value based on the likely value available from a sale or other exit.

(f) Shared Service Partners Pty Ltd

Shared Service Partners is an aggregator of services to the mutual sector. The shares are able to be traded but within a market limited to other mutual ADI's.

Management have used the unobservable inputs to assess the fair value of the shares as a ready market is not available and a market value is not able to be determined readily.

Management has determined that an average of cost, last priced sale and net tangible asset value of \$0.07 per share is a reasonable approximation of fair value based on the likely value available from a sale or other exit.

14. PROPERTY, PLANT AND EQUIPMENT

	Note	2020 \$'000	2019 \$'000
(a) Fixed Assets		Ų 000	4 000
Land	14(c)	4,984	539
Buildings	14(c)	8,539	9,760
Less: accumulated depreciation	14(c)	153	1,324
		8,386	8,436
Total Land and Buildings		13,370	8,975
Plant and Equipment - at cost		5,127	5,049
Less: accumulated depreciation		4,030	3,672
		1,097	1,377
Capitalised leasehold improvements - at cost		3,134	5,075
Less: accumulated depreciation		2,548	3,479
·		586	1,596
Total Property, Plant and Equipment		15,053	11,948

(b) Movements in the asset balances during the year were:

, , , , , , , , , , , ,		2020			
	Property	Plant &	Leasehold	Total	
		Equipment	Improvements		
	\$'000	\$'000	\$'000	\$'000	
Opening Balance	8,975	1,377	1,596	11,948	
Purchases	1	386	184	571	
Acquired under merger	-	-	-	-	
Transferred from Leasehold Improvements	679	-	(679)	-	
Revaluation Increase	4,044	-	-	4,044	
Less:					
Assets Disposed	7	149	63	219	
Depreciation charges	322	517	452	1,291	
Impairment loss	-	-	-	-	
Balance at the end of year	13,370	1,097	586	15,053	

	2019			
	Property	Plant &	Leasehold	Total
		Equipment	Improvements	
	\$'000	\$'000	\$'000	\$'000
Opening Balance	8,752	1,140	1,331	11,223
Purchases	505	835	835	2,175
Acquired under merger	-	14	-	14
Less:				
Assets Disposed	-	68	-	68
Depreciation charges	282	544	570	1,396
Impairment loss	-	-	-	-
Balance at the end of year	8,975	1,377	1,596	11,948

(c) Land and Buildings - Fair Value

In December 2019, the Bank decided to move from the Historical Cost model to the Revaluation model under AASB 116 for the measurement of land and buildings it owned.

The fair value of land and buildings was determined from market-based evidence by appraisal that was undertaken by a professionally qualified independent valuer. A revaluation increase of \$4.0m was included within the accounts for land and buildings.

The carrying value of \$8.7m would have been recognised had the assets been carried under the cost model.

15. DEFERRED TAX ASSET

16.

	Note	2020 \$'000	2019 \$'000
Opening balance		1,838	1,205
Add movements in the current year		4	, -
Adjustment for changes in opening balances		445	593
Additional Deferred Tax Assets from merger entities		-	40
Deferred Tax Assets	=	2,287	1,838
Deferred Tax Assets Comprise:			
Accrued Expenses not deductible until incurred		283	348
Provisions for impairment on loans		826	387
Provisions for employee benefits		1,621	1,475
Deferred income		11	9
Depreciation on fixed assets		(622)	(536)
Deferred expenses for tax purposes		168	155
	<u> </u>	2,287	1,838
INTANGIBLE ASSETS			
Computer software		3,908	3,411
less accumulated amortisation		3,269	2,921
	_	639	490
Movements in the asset balances during the year w	ere:		
Opening balance		490	456
Purchases		497	336
Acquired under merger Less:		-	1
Assets disposed		-	-
Amortisation charge		348	303
Impairment loss		<u> </u>	-
Balance at the end of year		639	490

17. RIGHT-OF-USE ASSETS

	Note	2020 \$'000	2019 \$'000
Right of Use Assets		2,634	-
less accumulated depreciation		836	-
	_	1,798	-

Movements in the asset balances during the year were:

	Property IT Equipment		Total
	\$'000	\$'000	\$'000
Opening balance	-	-	-
Changes on initial application of AASB16	2,260	24	2,284
Amended balance 1 July 2019	2,260	24	2,284
Net Additions / (Disposals)	352	(2)	350
Revaluations	-	-	-
Less:			
Impairment	-	-	-
Depreciation	825	11	836
Balance at the end of year	1,787	11	1,798

The Bank has leases for offices, retail branch premises, and some IT equipment. Leases are reflected on the balance sheet as a right-of-use asset and a lease liability.

Right of use asset class	Range of remaining term	Average remaining lease term	No. of leases with extension options	No. of leases with options to purchase	No. of leases with variable payments
Property	3mths - 4.5 yrs	2.3 years	5	0	11
IT Equipment	1 year	1 year	0	0	1

18. LEASE LIABILITIES

8. LEASE LIABILITIES			
	Note	2020	2019
		\$'000	\$'000
Lease Liability - Current		751	-
Lease Liability - Non current		1,032	-
Total Lease Liability	_	1,783	
Movements in the liability balances during the year we	ere:		
		Total	
		\$'000	
Opening balance		-	
Changes on initial application of AASB16		2,212	
Amended balance 1 July 2019	_	2,212	
Net Additions / (Disposals)	_	357	
Interest Expense		37	
Less:			
Payments for Leases		816	
Modifications		7	
Balance at the end of year		1,783	

19. DEPOSITS FROM OTHER FINANCIAL INSTITUTIONS

Term Deposits	20,000	25,000
	20.000	25.000

20. DEPOSITS FROM MEMBERS

	2020 \$'000	2019 \$'000
Member Deposits		
- At Call	566,337	501,673
- Term	595,909	570,983
Member withdrawable shares	406	411
	1,162,652	1,073,067

There were no defaults on interest and capital payments on these liabilities in the current or prior year.

Concentration of member deposits

(i) Significant individual member deposits which in aggregate represent more than 10% of the total liabilities:

126,404

131,027

(ii) Member deposits at balance date were received from individuals employed principally in the Maritime, Mining and Energy industries.

(iii) Geographic concentrations

	1,072,656
23.086	20,619
925	870
2,530	2,419
6,202	5,641
61,909	58,867
11,227	9,572
51,811	47,603
70,338	68,016
934,218	859,049
	70,338 51,811 11,227 61,909 6,202 2,530

Amounts expected to be repaid within 12 months are as described in Note 32.

21. CREDITORS ACCRUALS AND SETTLEMENT ACCOUNTS

	8,102	9,412
Accrual for other tax liabilities	126	163
Accrual for GST payable	16	28
Interest payable on deposits	3,815	5,334
Settlement accounts	480	457
Creditors and accruals	2,042	1,859
Annual Leave	1,623	1,571

22. TAXATION LIABILITIES

	TAXATION EIABIEITIEG		
		2020	2019
		\$'000	\$'000
	Current income tax liability	223	663
	Current income tax liability comprises:		
	Balance - previous year	663	-
	Instalments recoverable from prior year	671	709
	Over/under statement in prior year	-	(14)
	Liability for income tax in current year	1,260	2,192
	Less instalments paid in current year	1,036	1,737
	Less Tax refunds	(7)	(903)
	Balance - current year	223	663
23.	PROVISIONS		
	Long Service Leave	3,155	3,147
	Lease make good of premises	160	149
	Provisions other	812	485
		4,127	3,781
	Provision movements comprises:		
	Lease make good		
	Balance - previous year	149	149
	Less paid	-	-
	Liability increase in current year	11	
	Balance - current year	160	149

The Bank has entered into an agreement to lease premises at 215-217 Clarence Street, which contains a lease make good provision.

24. DEFERRED TAX LIABILITIES

Deferred tax liabilities	1,831	557

Deferred income tax liability relates to the sale of the shares in Combined Financial Processing to Transaction Solutions shares in 2010 script-for-script swap which created a deferred capital gain on the value of the Transaction solutions shares received.

The account also includes the estimated tax liability due to any gains recorded against the FVOCI reserve.

Deferred tax liabilities comprise of:

	2020	2019
	\$'000	\$'000
Sale of shares in Combined Financial Processing	-	14
Revaluation of shares through OCI	618	543
Revaluation of land and buildings through OCI	1,213	
Total deferred tax liabilities	1,831	557

25. LONG TERM BORROWINGS

RBA Term Funding Facility

Balance at the beginning of the year - - Drawdown from RBA 30,424 - Balance at the end of the year 30,424 -

On the 4th of May 2020, the Bank was granted access to the RBA Term Funding Facility for a total of \$30,431,625 at an interest rate of 0.25%. The Bank has drawn down on \$30,423,866.

26. CAPITAL RESERVE ACCOUNT

Balance at the beginning of the year	669	615
Transfer from retained earnings on share redemptions	23	30
Increase due to shares issued to members of:		
Central Coast Credit Union Ltd		24
Balance at the end of the year	692	669

Share Redemption

The accounts represent the amount of redeemable preference shares redeemed by the Bank since 1 July 1999. The law requires that the redemption of the shares be made out of profits. Since the value of the shares has been paid to members in accordance with the terms and conditions of the share issue, the account represents the amount of profit appropriated to the account.

27. ASSET REVALUATION RESERVE

Asset revaluation reserve - Land and Buildings	6,884	4,053
Movements in Reserves - Land and Buildings The asset revaluation reserve accounts for the unrealised gains on assets due to revaluation to fair value		
Balance at beginning of the year	4,053	4,053
Add: Increase on revaluation	4,044	-
Less: Deferred tax liability	1,213	-
Balance at the end of year	6,884	4,053

28. GENERAL RESERVE FOR CREDIT LOSSES	2020 \$'000	2019 \$'000
General Reserve for Credit Losses	2,779	2,779
General Reserve for Credit Losses This reserve records amount previously set aside as a General Provision and is maintained to comply with the Prudential Standards set down by AP	RA	
Balance at beginning of the year Add: increase transferred from Central Coast Credit Union merger Add: increase transferred from retained earnings Balance at the end of year	2,779 - - 2,779	2,663 116 - 2,779

29. FAIR VALUE THROUGH OTHER COMPREHENSIVE INCOME (FVOCI) RESERVE

Balance at beginning of the year	1,268	1,246
Adjustment on adoption of AASB 9	-	22
Add: increase in fair value during the year	141	-
Balance at the end of the year	1,409	1,268

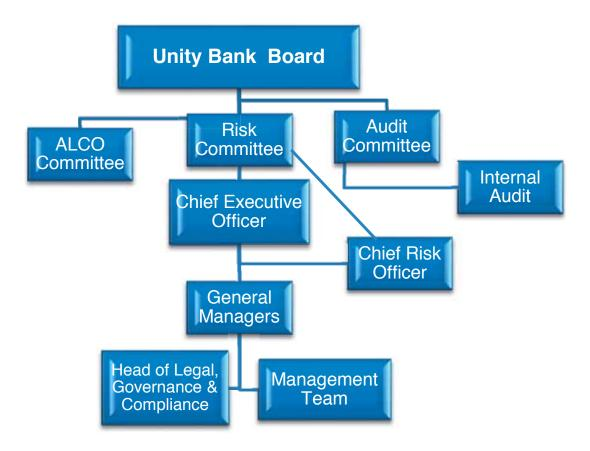
30. FINANCIAL RISK MANAGEMENT OBJECTIVES AND POLICIES

Introduction

The Board has endorsed a policy of compliance and risk management to suit the risk profile of the Bank.

The Bank's risk management focuses on the major areas of market risk, credit risk and operational risk. Authority flows from the Board of Directors to the Audit and Risk committees which are integral to the management of risk.

The following diagram gives an overview of the structure.



The main elements of risk governance are as follows:

Board: This is the primary governing body. It approves the level of risk which the Bank is exposed to and the framework for reporting and mitigating those risks.

Risk Committee: This is a key body in the control of risk. It has representatives from the Board as well as the Chief Risk Officer and the Head of Legal, Governance and Compliance. The Risk Committee does not form a view on the acceptability of risks but instead reviews risks and controls that are used to mitigate those risks. This includes the identification, assessment and reporting of risks.

The Risk Committee also forms a view of the risk culture within the Bank, and the extent to which that culture supports the ability of the Bank to operate consistently within its risk appetite, identify any desirable changes to the risk culture and ensures the institution takes steps to address those changes.

Regular monitoring is carried out by the Risk Committee through review of operational reports and control assignments to confirm whether risks are within the parameters outlined by the Board.

The Risk Committee carries out a regular review of all operational areas to ensure that operational risks are being properly controlled and reported. It also ensures that contingency plans are in place to achieve business continuity in the event of serious disruptions to business operations.

The Risk Committee monitors compliance with the framework laid out in the policy and reports in turn to the Board, where actual exposures to risks are measured against prescribed limits.

Audit Committee: Its key role in risk management is the assessment of controls that are in place to mitigate risks. The Audit Committee considers and confirms that the significant risks and controls are to be assessed within the internal audit plan. The Audit Committee receives the internal audit reports on assessment and compliance with the controls and provides feedback to the Risk Committee for their consideration.

Asset & Liability Committee (ALCO): This committee meets monthly and has responsibility for managing interest rate risk exposures and ensuring that the treasury and finance functions adhere to exposure limits as outlined in the policies for interest rate GAP.

Chief Risk Officer: This person has responsibility for both liaising with the operational function to ensure timely production of information for the Risk committee and ensuring that instructions passed down from the Board via the Risk Committee are implemented.

Internal Audit: Internal audit has responsibility for implementing the controls testing and assessment as required by the Audit Committee.

Key risk management policies encompassed in the overall risk management framework include:

- Interest rate risk
- Liquidity management
- Credit risk management
- · Operations risk management including data risk management.

The Bank has undertaken the following strategies to minimise the risks arising from financial instruments.

A. MARKET RISK AND HEDGING POLICY

The objective of the Bank's market risk management is to manage and control market risk exposures in order to optimise risk and return.

Market risk is the risk that changes in interest rates, foreign exchange rates or other prices and volatilities will have an adverse effect on the Bank's financial condition or results. The Bank is not exposed to currency risk, and other significant price risk. The Bank does not trade in the financial instruments it holds on its books. The Bank is exposed only to interest rate risk arising from changes in market interest rates.

The management of market risk is the responsibility of the ALCO Committee, which reports directly to the Risk Committee.

(i) INTEREST RATE RISK

Interest rate risk is the risk of variability of the fair value or future cash flows arising from financial instruments due to the changes in interest rates.

Most banks are exposed to interest rate risk within their Treasury operations. This Bank does not trade in financial instruments.

Interest rate risk in the banking book

The Bank is exposed to interest rate risk in its banking book due to mismatches between the repricing dates of assets and liabilities. The interest rate risk on the banking book is measured monthly.

In the banking book the most common risk the Bank faces arises from fixed rate assets and liabilities. This exposes the Bank to the risk of sensitivity should interest rates change.

The level of mismatch on the banking book is set out in Note 33 below. The table set out at Note 33 displays the period that each asset and liability will reprice as at the balance date. This risk is not considered significant to warrant the use of derivatives to mitigate this risk.

Method of managing risk

The Bank manages its interest rate risk by the use of interest rate sensitivity analysis. The detail and assumptions used are set out below.

Interest Rate Sensitivity

The Bank's exposure to market risk is measured and monitored using interest rate sensitivity models.

The policy of the Bank to manage the risk is to maintain a balanced 'on book' strategy by ensuring the net interest rate gaps between assets and liabilities are not excessive. The Gap is measured monthly to identify large exposures to interest rate movements and to rectify the excess through targeted fixed rate interest products available through investment assets, and term deposits liabilities to rectify the imbalance to within acceptable levels. The policy of the Bank is not to undertake derivatives to match the interest rate risks. The Bank's exposure to interest rate risk is set out in Note 33 which details the contractual interest change profile.

Based on the calculations as at 30 June 2020 the net profit impact for a 1% increase in interest rates would be \$4,138.862 [2019: \$3,509,735].

The Bank performs a sensitivity analysis to measure market risk exposures.

The method used in determining the sensitivity was to evaluate the profit based on the timing of the interest repricing on the banking book of the Bank for the next 12 months. In doing the calculation the assumptions applied were that:

- the interest rate change would be applied equally over the loan products and term deposits;
- the rate change would be as at the beginning of the 12-month period and no other rate changes would be effective during the period;
- the term deposits would all reprice to the new interest rate at the term maturity, or be replaced by deposit with similar terms and rates applicable;
- savings deposits would not reprice in the event of a rate change;
- fixed rate loans would all reprice to the new interest rate at the contracted date;
- mortgage loans would all reprice to the new interest rate after a 1-month delay;
- personal loans would reprice after a 1-month delay;
- all loans would be repaid in accordance with the current average repayment rate (or contractual repayment terms):
- the value and mix of call savings to term deposits will be unchanged; and
- the value and mix of personal loans to mortgage loans will be unchanged.

There has been no change to the Bank's exposure to market risk or the way the Bank manages and measures market risk in the reporting period.

B. LIQUIDITY RISK

Liquidity risk is the risk that the Bank may encounter difficulties raising funds to meet commitments associated with financial instruments, e.g. borrowing repayments or member withdrawal demands. It is the policy of the Board of Directors that the Bank maintain adequate cash reserves and committed credit facilities so as to meet the member withdrawal demands when requested.

The Bank manages liquidity risk by:

- Continuously monitoring actual daily cash flows and longer term forecasted cash flows;
- Monitoring the maturity profiles of financial assets and liabilities;
- Maintaining adequate reserves, liquidity support facilities and reserve borrowing facilities; and
- Monitoring the prudential liquidity ratio daily.

The Bank has a longstanding arrangement with the industry liquidity support credit union, Credit Union Financial Support Services (CUFSS) which can access industry funds to provide support to the Bank should it be necessary at short notice.

The Bank is required to maintain at least 9% of total adjusted liabilities as liquid assets capable of being converted to cash within 24 hours under the APRA Prudential standards. The Bank policy is to apply 11.0% of funds as liquid assets to maintain adequate funds for meeting member withdrawal requests. The ratio is checked daily. Should the liquidity ratio fall below this level the management and Board are to address the matter and ensure that the liquid funds are obtained from new deposits or borrowing facilities available. Note 36 describes the borrowing facilities as at the balance date. These facilities are in addition to the support from CUFSS.

The maturity profile of the financial assets and financial liabilities based on the contractual repayment terms are set out in the specific Note 32. The ratio of liquid funds over the past year is set out below:

	30-Jun-20	30-Jun-19
	\$'000	\$'000
Liquid Funds	236,524	148,173
Total Adjusted Liabilities	1,294,002	1,173,502
	%	%
Liquid Ratio (%)	18.28%	12.63%
Prescribed Liquidity % (per policy)	9.00%	9.00%
Average for the year	13.18%	11.90%
Minimum during the year	11.89%	11.07%

C. CREDIT RISK

Credit risk is the risk that members, financial institutions and other counterparties will be unable to meet their obligations to the Bank which may result in financial losses. Credit risk arises principally from the Bank's loan book, investment assets and derivative contracts (where applicable).

(i) CREDIT RISK - LOANS

The analysis of the Bank's loans by class, is as follows:

		2020			2019	
		\$'000		\$'000		
	Carrying Value	Off Balance Sheet	Max Exposure	Carrying Value	Off Balance Sheet	Max Exposure
Loans to Members	10.00	7.75.77	S20 520			
Mortgage	911,328	58,364	969,692	882,348	56,044	938,392
Personal	54,632	81	54,713	48,436	85	48,521
Credit Cards	5,808	8,429	14,237	6,977	7,519	14,496
Overdrafts	4,141	25,971	30,112	5,260	27,101	32,361
Total to Natural Persons	975,909	92,845	1,068,754	943,021	90,749	1,033,770
Corporate Borrowers	17,830	4,405	22,235	18,086	4,936	23,022
Loans to Non-Members	24,136	-	24,136	24,226	-	24,226
Total	1,017,875	97,250	1,115,125	985,333	95,685	1,081,018

Carrying value is the value on the statement of financial position. Maximum exposure is the value on the statement of financial position plus the undrawn facilities (loans approved not advanced, redraw facilities, line of credit facilities, overdraft facilities, credit cards limits). The details are shown in Note 35 and a summary is in Note 11.

All loans and facilities are within Australia. The geographic distribution is not analysed into significant areas within Australia as the exposure classes are not considered material. Concentrations are described in Note 11.

The method of managing credit risk is by way of strict adherence to the credit assessment policies before the loan is approved, and by close monitoring of defaults in the repayment of loans thereafter on a daily basis. The credit policy has been endorsed by the Board to ensure that loans are only made to members or non-members that are creditworthy (capable of meeting loan repayments).

The Bank has established policies over the:

- Credit assessment and approval of loans and facilities covering acceptable risk assessment and security requirements;
- Limits of acceptable exposure over the value to individual borrowers, non mortgage secured loans, commercial lending and concentrations to geographic and industry groups considered at high risk of default;
- Reassessing and review of the credit exposures on loans and facilities;
- Establishing appropriate provisions to recognise the impairment of loans and facilities;
- Debt recovery procedures; and
- Review of compliance with the above policies.

A regular review of compliance is conducted as part of the internal audit scope.

Past due and impaired

A financial asset is past due when the counterparty has failed to make a payment when contractually due. As an example, a member enters into a lending agreement with the Bank that requires interest and a portion of the principal to be paid every month. On the first day of the next month, if the agreed repayment amount has not been paid, the loan is past due. Past due does not mean that the counterparty will never pay, but it can trigger various actions such as renegotiation, enforcement of covenants, or legal proceedings. Once the past due exceeds 90 days the loans are regarded as impaired, unless other factors indicate the impairment should be recognised sooner.

Daily reports monitor the loan repayments to detect delays in repayments and recovery action is undertaken after 7 days. For loans where repayments are doubtful, external consultants are engaged to conduct recovery action once the loans are over 90 days in arrears. The exposures to losses arise predominantly in the personal loans and facilities not secured by registered mortgages over real estate.

If such evidence exists, the estimated recoverable amount of that asset is determined and any impairment loss, based on the net present value of future anticipated cash flows, is recognised in the income statement. In estimating these cash flows, management makes judgements about the counterparty's financial situation and the net realisable value of any underlying collateral.

In addition to specific provisions against individually significant financial assets, the Bank makes collective assessments for each financial asset portfolio segmented by similar risk characteristics.

Statement of financial position provisions are maintained at a level that management deems sufficient to absorb probable incurred losses in the Bank's loan portfolio from homogenous portfolios of assets and individually identified loans.

A provision for incurred losses is established on all past due loans after a specified period of repayment default where it is probable that some of the capital will not be repaid or recovered. Specific loans and portfolios of assets are provided against depending on a number of factors including deterioration in country risk, changes in a counterparty's industry, and technological developments, as well as identified structural weaknesses or deterioration in cash flows.

The provisions for impaired and past due exposures relate to the loans to members. Past due value is the 'on statement of financial position' loan balances which are past due by 90 days or more.

Details are as set out in Note 12.

Bad debts

Amounts are written off when collection of the loan or advance is considered to be remote. All write offs are on a case by case basis, taking account of the exposure at the date of the write off.

On secured loans, the write off takes place on ultimate realisation of collateral value, or from claims on any lenders mortgage insurance.

A reconciliation in the movement of both past due and impaired exposure provisions is provided in Note 12.

Collateral securing loans

A sizeable portfolio of the loan book is secured on residential property in Australia. Therefore, the Bank is exposed to risks in the reduction of the Loan to Value Ratio (LVR) cover should the property market be subject to a decline.

The risk of losses from the loans undertaken is primarily reduced by the nature and quality of the security taken. Note 11(b) describes the nature and extent of the security held against the loans held as at the balance date.

Concentration risk - individuals

Concentration risk is a measurement of the Bank's exposure to an individual counterparty (or group of related parties). If prudential limits are exceeded as a proportion of the Bank's regulatory capital (10 per cent) a large exposure is considered to exist. No capital is required to be held against these, but the APRA must be informed. APRA may impose additional capital requirements if it considers the aggregate exposure to all loans over the 10% capital benchmark, to be higher than acceptable.

The aggregate value of large exposure loans is set out in Note 11. The Bank holds no significant concentrations of exposures to members. Concentration exposures to counterparties are closely monitored with annual reviews being prepared for all exposures over 5 per cent of the capital base.

The Bank's policy on exposures of this size is to insist on an initial Loan to Valuation ratio (LVR) below 80 per cent and bi-annual reviews of compliance with this policy are conducted.

Concentration risk - industry

The Bank has a concentration in the retail lending for members who comprise employees and family in the maritime, mining and power industries. This concentration is considered acceptable on the basis that the Bank was formed to service these members, and the employment concentration is not exclusive. Should members leave the industry the loans continue, and other employment opportunities are available to the members to facilitate the repayment of the loans. The details of the geographical and industry concentrations are set out in Note 11.

(ii) CREDIT RISK – LIQUID INVESTMENTS

Credit risk is the risk that the other party to a financial instrument will fail to discharge their obligation resulting in the Bank incurring a financial loss. This usually occurs when debtors fail to settle their obligations owing to the Bank.

There is a concentration of credit risk with respect to investment receivables with the placement of investments in CUSCAL and other financial institutions. The credit policy is that investments are only made to institutions that are credit worthy. Directors have established policies that a maximum of 25% of Tier 1 Capital can be invested with any one financial institution at a time with the exception of Cuscal at 50%.

The risk of losses from the liquid investments undertaken is reduced by the nature and quality of the independent rating of the investment body and the limits to concentration on one Bank. Also, the relative size of the Bank as compared to the industry is relatively low such that the risk of loss is reduced.

Under the liquidity support scheme at least 3.0% of the total assets must be invested in an approved CUFSS Financial Institution, to allow the scheme to have adequate resources to meet its obligations if needed.

The Bank will only invest in Australian Incorporated ADI's that have been approved by the APRA.

External Credit Assessment for Institution Investments

The Bank uses the ratings of reputable ratings agencies to assess the credit quality of all investment exposure, where applicable, using the credit quality assessment scale in APRA prudential guidance AGN 112. The credit quality assessment scale within this standard has been complied with.

The exposure values associated with each credit quality step are as follows:

Investments With	2020 \$'000			2019 \$'000		
	CUSCAL - Rated A	42,764	_	2	28,505	1928
Banks - Rated AA and Above	-	-		-	- (-)	
Banks - Rated below AA	247,200	-	-	181,321	- 42	-
Credit Unions - Rated below AA	6,772		2	-	225	-
Unrated Institutions - Credit Unions	2,000	_	-2	4,000	223	-
	298,736		1	213,826	-	

D. OPERATIONAL RISK

Operational risk is the risk of loss to the Bank resulting from deficiencies in processes, personnel, technology and infrastructure, and from external factors other than credit, market and liquidity risks. Operational risks in the Bank relate mainly to those risks arising from a number of sources including legal compliance; business continuity; data infrastructure; outsourced services failures; fraud; and employee errors.

The Bank's objective is to manage operational risk so as to balance the avoidance of financial losses through the implementation of controls, whilst avoiding procedures which inhibit innovation and creativity. These risks are managed through the implementation of polices and systems to monitor the likelihood of the events and minimize the impact. Systems of internal control are enhanced through:

- the segregation of duties between employee duties and functions, including approval and processing duties;
- documentation of the policies and procedures, employee job descriptions and responsibilities, to reduce the incidence of errors and inappropriate behavior;
- implementation of the whistle blowing policies to promote a compliant culture and awareness of the duty to report exceptions by staff;
- education of members to review their account statements and report exceptions to the Bank promptly;
- effective dispute resolution procedures to respond to member complaints;
- effective insurance arrangements to reduce the impact of losses; and
- contingency plans for dealing with the loss of functionality of systems or premises or staff.

Fraud

Fraud can arise from member card pins, and internet passwords being compromised where not protected adequately by the member. It can also arise from other systems failures. The Bank has systems in place which are considered to be robust enough to prevent any material fraud. However, in common with all retail banks, fraud is potentially a real cost to the Bank. Fraud losses can arise from card skimming, internet password theft and false loan applications.

IT systems

The worst-case scenario would be the failure of the Bank's core banking and IT network suppliers, to meet customer obligations and service requirements. The Bank has outsourced the IT systems management to an Independent Data Processing Centre (IDPC) which is owned by a collection of Banks and Credit Unions. This organisation has the experience in-house to manage any short-term problems and has a contingency plan to manage any related power or systems failures. Other network suppliers are engaged on behalf of the Bank by the industry body CUSCAL to service the settlements with other financial institutions for direct entry, ATM & Visa cards, and Bpay etc.

A full disaster recovery plan is in place to cover medium to long-term problems which is considered to mitigate the risk to an extent such that there is no need for any further capital to be allocated.

E. CAPITAL MANAGEMENT

The capital levels are prescribed by the Australian Prudential Regulation Authority (APRA). Under the APRA prudential standards capital is determined in three components:

- Credit risk
- Market risk (trading book)
- Operations risk.

The market risk component is not required as the Bank is not engaged in a trading book for financial instruments.

Capital resources

Tier 1 Capital

The vast majority of Tier 1 capital comprises:

- Retained profits
- Realised reserves
- Asset Revaluation Reserves on Property.

Additional Tier 1 Capital

This classification of Capital includes

Preference share capital approved by the APRA that qualifies as Tier 1 capital.

Tier 2 Capital

Tier 2 capital consists of capital instruments that combine the features of debt and equity in that they are structured as debt instruments, but exhibit some of the loss absorption and funding flexibility features of equity. There are a number of criteria that capital instruments must meet for inclusion in Tier 2 capital resources as set down by the APRA.

Tier 2 capital generally comprises:

- General reserve for Credit Losses
- Tier 2 capital instruments subordinated loan

Capital in the Bank is made up as follows:

	2020 \$'000	2019 \$'000
Tier 1 Common Equity	φ 000	\$ 000
Asset revaluation reserves on property	6,884	4,053
FVOCI Reserve	1,409	1,268
Capital Reserve	692	669
General Reserve	2,981	2,981
Retained Earnings	100,507	98,307
•	112,473	107,278
Less Prescribed Deductions	(7,771)	(8,246)
Net Tier 1 Common Equity	104,702	99,032
Tier 1 Additional Equity Additional Tier 1 Capital instruments Less Prescribed Deductions / adjustments Net Tier 1 Additional Equity	- (202) (202)	(202) (202)
Total Tier 1 Capital	104,500	98,830
Tier 2 Capital Reserve for Credit Losses	2,779 2,779	2,779 2,779
Less Prescribed Deductions	-	-
Net Tier 2 Capital	2,779	2,779
Total Capital	107,279	101,609

The Bank's policy is to maintain a capital level of 14.5% as compared to the risk weighted assets at any given time.

The risk weights attached to each asset are based on the weights prescribed by the APRA in its Guidance AGN 112-1. The general rules apply the risk weights according to the level of underlying security.

The capital ratio as at the end of the financial year over the past 5 years is as follows:

2020	2019	2018	2017	2016
Basel III				
16.13%	16.50%	17.11%	17.52%	17.37%

The level of capital ratio can be affected by growth in assets relative to growth in reserves and by changes in the mix of assets.

To manage the Bank's capital the Bank reviews the ratio monthly and monitors major movements in the asset levels. Policies have been implemented to require reporting to the Board and the regulator if the capital ratio falls below 12.5%. Further, a 5-year capital budget projection of the capital levels is maintained annually to address how strategic decisions or trends may impact on the capital level.

Pillar 2 Capital on Operational Risk

This capital component was introduced as from the 1st of January 2012 and coincided with changes in the asset risk weightings for specified loans and liquid investments. Previously no operational charge was prescribed.

The Bank uses the Standardised approach which is considered to be most suitable for its business given the small number of distinct transaction streams. The Operational Risk Capital requirement is calculated by mapping the Bank's three-year average net interest income and net non-interest income to the Bank's various business lines.

Based on this approach, the Bank's operational risk requirement is as follows:

Operational risk capital \$5,547,740 [2019 - \$5,284,547]

It is considered that the Standardised approach accurately reflects the Bank's operational risk other than for the specific items set out below.

Internal Capital Adequacy Management

The Bank manages its internal capital levels for both current and future activities through a combination of the various committees. The outputs of the individual committees are reviewed by the Board in its capacity as the primary governing body. The capital required for any change in the Bank's forecasts for asset growth, or unforeseen circumstances, are assessed by the Board. The finance department then update the forecast capital resources models produced and the impact upon the overall capital position of the Bank is reassessed.

In relation to the operational risks, the major measurement for additional capital are recognised by the monitoring and stress testing for:

- 1. Asset impairment the impact of economic and employment factors on the loan losses, and/or recovery of investments.
- 2. Property Value Decline the impact on property values declining and the related exposure to higher capital required to recognise potential losses or risk weight on assets.
- 3. Interest rate risk measures the impact on capital from changes in interest rates impacting the net interest margin and net surplus.
- 4. Events impacting on additional costs of retention of liquid funds and exercising available liquidity drawdown facilities.

31. CATEGORIES OF FINANCIAL INSTRUMENTS

The following information classifies the financial instruments into measurement classes.

	Note	2020	2019 \$'000
Financial Assets		\$'000	\$ 000
Cash	8	26,029	20,231
Liquid investments	13	274,451	195,047
Receivables	10	1,222	1,212
Loans	11	1,017,875	985,333
Total carried at amortised cost		1,319,577	1,201,823
Equity investments - carried at FVOCI	13	6,677	6,475
Total carried at FVOCI		6,677	6,475
TOTAL FINANCIAL ASSETS		1,326,254	1,208,298
Financial Liabilities			
Creditors	21	6,354	7,677
Deposits from other institutions	19	20,000	25,000
Deposits from members	20	1,162,652	1,073,067
Long term borrowings	25	30,424	-
Total carried at amortised cost		1,219,430	1,105,744
TOTAL FINANCIAL LIABILITIES		1,219,430	1,105,744

32. MATURITY PROFILE OF FINANCIAL ASSETS AND LIABILITIES

Monetary assets and liabilities have differing maturity profiles depending on the contractual term, and in the case of loans the repayment amount and frequency. The table below shows the period in which different monetary assets and liabilities held will mature and be eligible for renegotiation or withdrawal. In the case of loans, the table shows the period over which the principal outstanding will be repaid based on the remaining period to the repayment date assuming contractual repayments are maintained and is subject to change in the event that current repayment conditions are varied. Financial assets and liabilities are at the undiscounted values (including future interest expected to be earned or paid). Accordingly, these values will not agree to the statement of financial position.

ASSETS \$'000 <t< th=""></t<>
Receivables 1,222 1,222 - - - - - 1,222 Liquid investments 274,451 128,856 81,641 66,589 - - - 277,08 Loans to members 993,739 19,637 56,423 269,559 1,029,549 - 1,375,16 Loans to non-members 24,136 748 414 23,324 6,261 - 30,74
Liquid investments 274,451 128,856 81,641 66,589 - - - 277,08 Loans to members 993,739 19,637 56,423 269,559 1,029,549 - 1,375,16 Loans to non-members 24,136 748 414 23,324 6,261 - 30,74
Loans to members 993,739 19,637 56,423 269,559 1,029,549 - 1,375,16 Loans to non-members 24,136 748 414 23,324 6,261 - 30,74
Loans to non-members 24,136 748 414 23,324 6,261 - 30,74
Equity investments EVOCI 6 677
Equity investments - FVOCI 6,677 6,677 6,67
On Balance Sheet 1,326,254 176,506 138,478 359,472 1,035,810 6,677 1,716,94
Total Financial Assets 1,326,254 176,506 138,478 359,472 1,035,810 6,677 1,716,94
<u>LIABILITIES</u>
Creditors 6,354 6,354 6,35
Deposits from financial institutions 20,000 20,071 20,07
Member withdrawable shares 406 406 40
Deposits from members - at call 566,337 566,337 566,33
Deposits from members - term 595,909 270,833 321,004 7,285 599,12
Long term borrowings 30,424 19 57 30,576 30,65
On Balance Sheet 1,219,430 863,614 321,061 37,861 - 406 1,222,94
Undrawn loan commitments - 97,249 97,24
Total Financial Liabilities 1,219,430 960,863 321,061 37,861 - 406 1,320,19
2019 Balance Up to 3 - 12 1 - 5 After 5 No Total Cash
Sheet 3 Months Months Years Years Maturity Flows
<u>ASSETS</u> \$'000 \$'000 \$'000 \$'000 \$'000 \$'000 \$'000
Cash 20,231 20,245 20,24
Receivables 1,212 1,212 1,21
Liquid investments 195,047 55,550 100,069 42,687 198,30
Loans to members 961,107 20,256 57,844 277,061 1,060,901 - 1,416,06
Loans to non-members 24,226 233 332 32,321 2,336 - 35,22
Equity investments - FVOCI 6,475 6,475 6,47
On Balance Sheet 1,208,298 97,496 158,245 352,069 1,063,237 6,475 1,677,52
Total Financial Assets 1,208,298 97,496 158,245 352,069 1,063,237 6,475 1,677,52
1,200,200 31,400 100,240 002,000 1,000,201 0,410 1,011,02
<u>LIABILITIES</u>
Creditors 7,677 7,677 7,67
Deposits from financial institutions 25,000 15,049 10,075 25,12
Member withdrawable shares 411 411 41
Deposits from members - at call 501,673 501,673 501,67
Deposits from members - term 570,983 221,138 341,967 14,234 577,33
Long Term Borrowings
On Balance Sheet 1,105,744 745,537 352,042 14,234 - 411 1,112,22
Undrawn loan commitments - 95,685 - - - - 95,68
Total Financial Liabilities 1,105,744 841,222 352,042 14,234 - 411 1,207,90

The table below represents the above maturity profile summarised at discounted values. The contractual arrangements best represents the estimated minimum amount of repayment on the loans, liquid investments and on the member deposits within 12 months. While the liquid investments and member deposits are presented in the table below on a contractual basis, as part of our normal banking operations we would expect a large proportion of these balances to roll over. Loan repayments are generally accelerated by members choosing to repay loans earlier. These advance repayments are at the discretion of the members and are not able to be reliably estimated.

The table below represents the assets and liabilities due to be received and paid within 12 months based on the contractual repayment terms on each instrument. These amounts are excluding of the future interest receivable and payable as it represented in the previous table.

		2020			2019	
	Within 12 months \$'000	After 12 months \$'000	Total	Within 12 months \$'000	After 12 months \$'000	Total
<u>ASSETS</u>						
Cash	26,029	-	26,029	20,231	-	20,231
Receivables	1,222	-	1,222	1,212	-	1,212
Liquid investments	209,772	64,679	274,451	154,429	40,618	195,047
Loans to members	59,912	933,827	993,739	79,349	881,758	961,107
Loans to non-members	1,130	23,006	24,136	444	23,782	24,226
Equity investments - FVOCI	-	6,677	6,677	-	6,475	6,475
On Balance Sheet	298,065	1,028,189	1,326,254	255,665	952,633	1,208,298
						_
Total Financial Assets	298,065	1,028,189	1,326,254	255,665	952,633	1,208,298
<u>LIABILITIES</u>						
Creditors	6,354	-	6,354	7,677	-	7,677
Deposits from financial institutions	20,000	-	20,000	25,000	-	25,000
Member withdrawable shares	-	406	406	-	411	411
Deposits from members - at call	566,337	-	566,337	501,673	-	501,673
Deposits from members - term	568,881	27,028	595,909	530,457	40,526	570,983
Long term borrowings	-	30,424	30,424			
Total Financial Liabilities	1.161.572	57.858	1.219.430	1.064.807	40.937	1.105.744

33. INTEREST RATE CHANGE PROFILE OF FINANCIAL ASSETS AND LIABILITIES

Financial assets and liabilities have conditions which allow interest rates to be amended either on maturity (term deposits and term investments) or after adequate notice is given (loans and savings). The table below shows the respective value of funds where interest rates are capable of being altered within the prescribed time bands, being the earlier of the contractual repricing date, or maturity date.

2020	0 - 3 Months	3 - 12 Months	1 - 5 Years	After 5 Years	Non Interest Bearing	Total
<u>ASSETS</u>	\$'000	\$'000	\$'000	\$'000	\$'000	\$'000
Cash	24,285	-	-	-	1,744	26,029
Receivables	-	-	-	-	1,222	1,222
Liquid investments	241,426	33,025	-	-	-	274,451
Loans to members	836,305	48,612	108,822	-	-	993,739
Loans to non-members	24,136	-	-	-	-	24,136
Equity Investments - FVOCI	-	-	-	-	6,677	6,677
On Balance Sheet	1,126,152	81,637	108,822	-	9,643	1,326,254
Total Financial Assets	1,126,152	81,637	108,822		9,643	1,326,254
						_
<u>LIABILITIES</u>						
Creditors	-	-	-	-	6,354	6,354
Deposits from financial institutions	20,000	-	-	-	-	20,000
Deposits from members	567,920	393,604	200,722	-	406	1,162,652
Long term borrowings	-	-	30,424	-	-	30,424
On Balance Sheet	587,920	393,604	231,146	-	6,760	1,219,430
Undrawn loan commitments	97,249	-	-	-	-	97,249
Total Financial Liabilities	685,169	393,604	231,146	_	6,760	1,316,679

2019	0 - 3 Months	3 - 12 Months	1 - 5 Years	After 5 Years	Non Interest Bearing	Total
<u>ASSETS</u>	\$'000	\$'000	\$'000	\$'000	\$'000	\$'000
Cash	18,780	-	-	-	1,451	20,231
Receivables	-	-	-	-	1,212	1,212
Liquid investments	139,739	55,308	-	-	-	195,047
Loans to members	789,765	31,842	136,923	2,577	-	961,107
Loans to non-members	24,226	-	-	-	-	24,226
Equity Investments - FVOCI	-	-	-	-	6,475	6,475
On Balance Sheet	972,510	87,150	136,923	2,577	9,138	1,208,298
Total Financial Assets	972,510	87,150	136,923	2,577	9,138	1,208,298
<u>LIABILITIES</u>						
Creditors	-	-	-	-	7,677	7,677
Deposits from financial institutions	15,000	10,000	-	-	-	25,000
Deposits from members	560,114	385,016	127,525	-	412	1,073,067
Long term borrowings	-	-	-	-	-	
On Balance Sheet	575,114	395,016	127,525	-	8,089	1,105,744
Undrawn loan commitments	95,685	-	-	-	-	95,685
Total Financial Liabilities	670,799	395,016	127,525	-	8,089	1,201,429

34. FAIR VALUE OF FINANCIAL ASSETS AND LIABILITIES

Fair value has been determined on the basis of the present value of **expected future cash flows** under the terms and conditions of each financial asset and financial liability. Significant assumptions used in determining the cash flows are that the cash flows will be consistent with the contracted cash flows under the respective contracts. The calculation reflects the interest rate applicable for the remaining term to maturity not the rate applicable to original term.

The information is only relevant to circumstances at balance date and will vary depending on the contractual rates applied to each asset and liability, relative to market rates and conditions at the time. No assets are held, that are regularly traded by the Bank, and there is no active market to assess the value of the financial assets and liabilities. The values reported have not been adjusted for any changes in the credit ratings of these assets.

	2020			2019			
	Fair Value	Carrying Value	Variance	Fair Value	Carrying Value	Variance	
	\$'000	\$'000	\$'000	\$'000	\$'000	\$'000	
FINANCIAL ASSETS							
Cash	26,029	26,029	-	20,231	20,231	-	
Receivables	1,222	1,222	-	1,212	1,212	-	
Liquid investments	274,445	274,451	(6)	195,303	195,047	256	
Loans to members	995,994	993,739	2,255	960,842	961,107	(265)	
Loans to non-members	24,136	24,136	-	24,226	24,226	-	
Equity investments - FVOCI	6,677	6,677	-	6,475	6,475		
Total Financial Assets	1,328,503	1,326,254	2,249	1,208,289	1,208,298	(9)	
						_	
FINANCIAL LIABILITIES							
Creditors	6,354	6,354	-	7,677	7,677	-	
Deposits from financial institutions	20,032	20,000	32	25,005	25,000	5	
Member withdrawable shares	406	406	-	411	411	-	
Deposits from members - at call	566,337	566,337	-	501,673	501,673	-	
Deposits from members - term	596,762	595,909	853	571,457	570,983	474	
Long term borrowings	30,424	30,424	-	-	-		
Total Financial Liabilities	1,220,315	1,219,430	885	1,106,223	1,105,744	479	

Assets where the fair value is lower than the book value have not been written down in the accounts of the Bank on the basis that they are to be held to maturity, or in the case of loans, all amounts due are expected to be recovered in full.

The fair value estimates were determined by the following methodologies and assumptions.

Liquid assets and receivables from other financial institutions

The carrying values of cash and liquid assets and receivables due from other financial institutions redeemable within 12 months approximate their fair value as they are short term in nature or are receivable on demand.

Loans and advances

The carrying value of loans and advances is net of unearned income and both general and specific provisions for doubtful debts.

For variable rate loans, (excluding impaired loans) the amount shown in the statement of financial position is considered to be a reasonable estimate of fair value. The fair value for fixed rate loans is calculated by utilising discounted cash flow models (i.e. the net present value of the portfolio future principal and interest cash flows), based on the period to maturity of the loans. The discount rates applied were based on the current applicable rate offered for the average remaining term of the portfolio.

The rates applied to give effect to the discount of the cash flows were between 2.69% and 3.09% (2019–3.89% to 4.29%). The fair value of impaired loans was calculated by discounting expected cash flows using a rate which includes a premium for the uncertainty of the flows.

Deposits from members

The fair value of call and variable rate deposits, and fixed rate deposits repricing within 12 months, is the amount shown in the statement of financial position. Discounted cash flows were used to calculate the fair value of other term deposits, based upon the deposit type and the rate applicable to its related period maturity.

The rate applied to give effect to the discount of the cash flows was 0.95% [2019–2.35%].

Short term borrowings

The carrying value of payables due to other financial institutions approximate their fair value as they are short term in nature and reprice frequently.

35. FINANCIAL COMMITMENTS

	2020 \$'000	2019 \$'000
(a) Outstanding loan commitments		
The loans approved but not funded	18,606	21,454
(b) Loan Redraw Facilities		
The loan redraw facilities available	44,139	39,568
(c) Undrawn Loan Facilities Loan facilities available to members for overdrafts are as follows:		
Total value of facilities approved	56,949	58,967
Less: Amount advanced	(22,445)	(24,304)
Net Undrawn Value	34,504	34,663
These commitments are contingent on members maintaining credit standards and ongoing repayment terms on amounts drawn		
Total Financial Commitment	97,249	95,685

	2020 \$000	2019 \$000
(d) Computer capital commitments The costs committed under contract with Ultradata are as follows:		
Not later than one year	1,570	1,504
Later than 1 year but not 2 years	1,570	1,504
Later than 2 years but not 5 years	4,197	329
Later than 5 years	264	-
	7,601	3,337
(e) Other expense commitments Not later than one year Later than 1 year but not 2 years Later than 2 years but not 5 years Later than 5 years	705 705 1,233 - 2,643	679 510 - - - 1,189
(f) Future capital commitments The Bank has entered into contracts for the purchase of assets for which the amounts are to be paid over the following periods:		
Not later than one year	192	215
Later than 1 year but not 2 years	-	-
Later than 2 years but not 5 years	-	-
Later than 5 years		
	192	215

36. STANDBY BORROWING FACILITIES

The Bank has a borrowing facility with Credit Union Services Corporation (Australia) Limited (CUSCAL) of:

2020	Gross \$'000	Current Borrowing \$'000	Net Available \$'000
Loan Facility	-	-	-
Overdraft Facility	10,000	-	10,000
Total Standby Borrowing Facilities	10,000	-	10,000
2019	Gross \$'000	Current Borrowing \$'000	Net Available \$'000
Loan Facility	-	-	-
Overdraft Facility	10,000	-	10,000
Total Standby Borrowing Facilities	10,000		10,000

Withdrawal of the loan facility is subject to the availability of funds at CUSCAL.

37. CONTINGENT LIABILITIES

Liquidity support scheme

The Bank is a member of the Credit Union Financial Support Scheme Limited (CUFSS) a Company limited by guarantee, established to provide financial support to member Banks in the event of a liquidity or capital problem. As a member, the Bank is committed to maintaining 3.0% of the total assets as deposits with an approved CUFSS financial institution.

Under the terms of the Industry Support Contract (ISC), the maximum call for each participating Bank would be 3.0% of the Bank's total assets. This amount represents the participating Bank's irrevocable commitment under the ISC. At the balance date there were no loans issued under this arrangement.

Reserve Bank Repurchase Obligations (REPO) Trust

To support the liquidity management the Bank has entered into an agreement to maintain a portion of the mortgage backed loans as security against any future borrowings from the Reserve Bank as a part of the Bank's liquidity support arrangements.

38. DISCLOSURES ON DIRECTORS AND OTHER KEY MANAGEMENT PERSONNEL

(a) Remuneration of key management persons [KMP]

Key management persons are those persons having authority and responsibility for planning, directing and controlling the activities of the Bank, directly or indirectly, including any Director (whether executive or otherwise) of that Bank. *Control* is the power to govern the financial and operating policies of a Bank so as to obtain benefits from its activities.

Key management persons (KMP) have been taken to comprise the Directors and the 8 [2019: 5] members of the executive management responsible for the day to day financial and operational management of the Bank.

The aggregate Compensation of **key management persons** during the year comprising amounts paid or payable or provided for was as follows:

(a) Remuneration of Key Management Personnel

- (i) Short term employee benefits
- (ii) post-employment benefits super contributions
- (iii) other long term benefits net increase in LSL provision
- (iv) termination benefits
- (v) shared-based payments

Total

2020 \$'000	2019 \$'000
2,792	1,948
220	170
43	40
38	-
-	-
3,093	2,158

In the above table, remuneration shown as short-term benefits means (where applicable) wages, salaries and social security contributions, paid annual leave and paid sick leave, profit-sharing and bonuses, value of fringe benefits received, but excludes out of pocket expense reimbursements.

All remuneration to Directors was approved by the members at a previous Annual General Meeting of the Bank.

(b) Loans to Directors and other Key Management Persons

- (i) Funds available to be drawn
- (ii) Balance
- (iii) Value of Loans Disbursed During the Year
- (iv) Value of Revolving Credit Facilities Granted
- (v) Interest & Other Revenue earned on Loans & Revolving Credit

2020 \$'000			2019 \$'000		
Mortgage	Other term	Credit	Mortgage	Other term	Credit
Secured	loans	cards	Secured	loans	cards
34	14	230	4	193	199
1,602	985	477	3,584	10	528
902	-	-	670	-	-
-	ı	-	-	ı	-
132	37	19	107	49	23

(c) Total Value of Term and Savings Deposits from KMP

	2020 \$'000	2019 \$'000
Total value term and savings deposits from KMP	887	742
Total interest paid on deposits to KMP	7	7

The Bank's policy for lending to Directors and management is that all loans are approved and deposits accepted on the same terms and conditions which applied to members for each class of loan or deposit.

There are no loans which are impaired in relation to the loan balances with Directors or other KMP's.

There are no benefits or concessional terms and conditions applicable to the close family of members of the key management persons (KMP). There are no loans which are impaired in relation to the loan of close family members of Directors and other KMP's.

(d) Transactions with Other Related Parties

Other transactions between related parties include deposits from Director related entities or close family members of Directors and other KMP.

The Bank's policy for receiving deposits from related parties is that all transactions are approved, and deposits accepted on the same terms and conditions which applied to members for each type of deposit.

There are no benefits paid or payable to the close family members of the key management persons. There are no service contracts to which key management persons or their close family members are an interested party.

39. OUTSOURCING ARRANGEMENTS

The Bank has arrangements with other organisations to facilitate the supply of services to members.

(a) CUSCAL Limited

CUSCAL is an Approved Deposit Taking Institution registered under the Corporations Act 2001 and the Banking Act. The Bank has equity in the company. This organisation:

- provides the license rights to Visa Card in Australia and settlement other institutions for ATM, Visa card and cheque transactions, direct entry transactions, as well as the production of Visa and Redicards for use by members;
- (ii) operates the computer network used to link Redicards and Visa cards operated through Reditellers and other approved ATM providers to Bank's EDP Systems.
- (iii) provides treasury and money market facilities to the Bank. The Bank invests a significant part of its liquid assets with the CUSCAL to maximise return on funds, and to comply with the Liquidity Support Scheme requirements.

The valuation of the Cuscal shares is based on the net assets backing as at the most recent financial report to recognise the company is not readily marketable, except within the current ADI membership of Cuscal. Refer Note 13 for details on the fair value assessment.

(b) Ultradata Australia Pty Limited

Provides and maintains the application software utilised by the Bank.

(c) Transaction Solutions Pty Limited

This organisation operates the computer facility on behalf of the Bank in conjunction with other Banks and Credit Unions. The Bank has a management contract with the company to supply computer support staff and services to meet the day to day needs of the Bank and compliance with the relevant Prudential Standards.

40. SUPERANNUATION LIABILITIES

The Bank contributes to various superannuation providers for the purpose of superannuation guarantee payments and payment of other superannuation benefits on behalf of employees. The providers are administered by independent corporate trustees.

The Bank has no interest in any of the superannuation providers (other than as a contributor) and is not liable for the performance of the plan, or the obligations of the plan.

41. TRANSFER OF FINANCIAL ASSETS

The Bank has established arrangements for the transfer of loan contractual benefits of interest and repayments to support ongoing liquidity facilities. These arrangements include

- i. The Waterside Trust No.1 Repurchase obligation (REPO) trust for securing the ability to obtain liquid funds from the Reserve Bank – these loans are not de-recognised as the Bank retains the benefits of the trust until such time as a drawing is required.
- ii. The Integris securitisation trust where the Bank acts as agent for the trust in arranging loans on behalf of Integris, and/or can transfer the contractual rights to the trust of pre-existing loans at market value.

Only residential mortgage-backed securities (RMBS) that meet specified criteria, are eligible to be transferred in each of the above situations.

(a) Securitised loans retained on the balance sheet

The values of securitised loans which are not qualifying for de-recognition as the conditions do not meet the criteria in the accounting standards are set out below. In each case the loans are variable interest rate loans, hence the book value of the loans transferred equates to the fair value of those loans. The associated liabilities are equivalent to the book value of the loans reported.

Waterside Trust No.1 - Repurchase Obligations REPO Trust

The Waterside Trust No.1 is a trust established by the Bank to facilitate the liquidity requirements under the prudential standards. The trust has an independent trustee. In the case of the REPO Trust the Bank receives a Note certificate to sell to the Reserve Bank should the liquidity needs not be satisfied by normal operational liquidity. The Note is secured over residential mortgage-backed securities (RMBS).

The Bank has financed the loans and received the net gains or losses from the trust after trustee expenses. The Bank has an obligation to manage the portfolio of the loans in the trust and to maintain the pool of eligible secured loans at the value equivalent to the value of the Notes received. The Bank retains the credit risk of losses arising from loan default or security decline, and the interest rate risk from movements in market interest rates.

(a) Securitised Loans on the Balance Sheet	2020	2019
	\$'000	\$'000
Balance sheet values - Loans and receivables		
Waterside Trust No.1	392,103	130,941
Carrying amount of loans at time of transfer		
Waterside Trust No.1	97,158	97,158
		,

(b) Securitised loans not on the balance sheet - Derecognised in their entirety

A number of Securitised loans qualify for de-recognition as they do not meet the criteria in the accounting standards. In each case the loans are variable interest rate loans, hence the book value of the loans transferred equates to the fair value of those loans. The associated liabilities are equivalent to the book value of the loans reported.

The values of above securitised loans qualify for de-recognition as they meet the criteria in accounting standard AASB 9, where the Bank assumes the contractual obligation to pay all cash flows it received on the loans to the trust, but receives no benefit from the net gains or losses in the trust.

Integris Securitisation Services Pty Limited

The Integris securitisation trust is an independent securitisation vehicle established by Cuscal.

The Bank has an arrangement with Integris Securitisation Services Pty Limited to manage the loans portfolio on behalf of the trust. The Bank bears no risk exposure in respect of these loans. The Bank receives a management fee to recover the costs of on-going administration of the processing of the loan repayments and the issue of statements to the members.

In addition, the Bank was able to assign mortgage secured loans to Integris at the book value of the loans, subject to acceptable documentation criteria. During the year the Bank did not assign any loans to Integris. All loans qualify for de-recognition on the basis that the assignment transfers all the risks and rewards to Integris and there are no residual benefits to the Bank.

The Bank receives a management fee to recover the costs of on-going administration of the processing of the loan repayments and the issue of statements to the members.

(b) Securitised Loans not on the Balance Sheet	2020	2019
	\$'000	\$'000
Balance sheet values - Loans and receivables		
Integris Securitisation Trust	-	
Net Income received from continuing involvement		
Integris Securitisation Trust	-	1_

42. NOTES TO CASH FLOW STATEMENT

(a) Reconciliation of cash	2020 \$'000	2019 \$'000
Cash includes cash on hand, and deposits at call with other financial institutions and comprises:	·	·
Cash on Hand	1,744	1,452
Deposits at call	24,285	18,779
Bank Overdraft	-	_
	26,029	20,231
(b) Reconciliation of cash from operations to accounting profit		
The net cash increase/(decrease) from operating activities is reconciled to the profit after tax.		
Profit after income tax	2,223	4,250
Add (Deduct):		
Bad debts written off and provided for	1,124	1,418
Depreciation expense	2,475	1,699
Gain on sale of assets	4	(40)
Increase in provision for staff leave	61	209
Increase in provision for income tax	438	838
Increase/(Decrease) in other provisions and accruals	283	(168)
(Decrease)/Increase in interest payable	(1,519)	546
Decrease in prepayments	133	72
(Increase)/Decrease in deferred tax assets	(449)	543
Decrease in interest receivable	119	106
Increase/(Decrease) in other receivables	(197)	213
Net cash from operating activities	4,695	9,687

43. CORPORATE INFORMATION

The Bank is a company limited by shares and is registered under the Corporations Act 2001.

The address of the registered office is: Level 7, 215-217 Clarence Street, Sydney NSW 2000 The address for the principal place of business is: Level 7, 215-217 Clarence Street, Sydney NSW 2000

The natures of the operations and its principal activities are the provision of deposit taking facilities and loan facilities to the members of the Bank.



Unity Bank Limited.



Level 7, 217 Clarence St Sydney NSW 2000 PO Box K237 Haymarket NSW 1240



1300 36 2000



mail@unitybank.com.au



+61 2 8263 3200 (International)



02 8263 3277



unitybank.com.au